UNITED STATES SECURITIES AND EXCHANGE COMMISSION

Washington, D.C. 20549

SCHEDULE 14A

Proxy Statement Pursuant to Section 14(a) of the Securities Exchange Act of 1934 (Amendment No.

ı	Filed by the Registrant X
I	Filed by a Party other than the Registrant
(Check the appropriate box:
[□ Preliminary Proxy Statement
[□ Confidential, for Use of the Commission Only (as permitted by Rule 14a-6(e)(2))
)	X Definitive Proxy Statement
[□ Definitive Additional Materials
[□ Soliciting Material under §240.14a-12
_	PLAINS GP HOLDINGS, L.P.
=	PLAINS GP HOLDINGS, L.P. (Name of Registrant as Specified In Its Charter)
-	· · · · · · · · · · · · · · · · · · ·
-	(Name of Registrant as Specified In Its Charter)
	(Name of Registrant as Specified In Its Charter) (Name of Person(s) Filing Proxy Statement, if other than the Registrant)
	(Name of Registrant as Specified In Its Charter) (Name of Person(s) Filing Proxy Statement, if other than the Registrant) Payment of Filing Fee (Check the appropriate box):
	(Name of Registrant as Specified In Its Charter) (Name of Person(s) Filing Proxy Statement, if other than the Registrant) Payment of Filing Fee (Check the appropriate box): X No fee required.



April 14, 2023

Dear Fellow Plains Investors,

We are grateful for your investment in Plains, and we are pleased to invite you to join us for our May 24, 2023 annual meeting.

2022 represented a critical inflection point for Plains. We exited the year in a position of financial strength and well positioned to continue delivering strong operating and financial results. Throughout the year, we executed on our goals and initiatives in a dynamic macro environment.

Our integrated business model, flexible asset base and strong execution allowed us to capture increasing volumes from production growth and capitalize on commercial opportunities. As a result, we exceeded our financial guidance while also achieving record health, safety and environmental performance by meeting or exceeding 20% reduction targets in our key metrics. Overall achievements from 2022 include:

- Delivered \$2.51 billion in Adjusted EBITDA attributable to PAA and Implied Distributable Cash Flow per Common Unit and Common Unit Equivalent of \$2.26, exceeding our initial February targets of \$2.2 billion and \$2.00, respectively;
- Generated \$1.61 billion in Free Cash Flow, returned approximately \$658 million to common equity
 holders via distributions and unit repurchases, invested approximately \$500 million of investment
 and maintenance capital, repaid \$774 million of total debt and achieved a year-end leverage ratio
 (total debt/adjusted EBITDA) of 3.7x approximately one year earlier than originally planned;
- Completed and/or announced several win-win strategic transactions, all of which further optimized our asset base and streamlined our operations; and
- Announced multi-year capital allocation framework prioritizing Free Cash Flow generation, financial flexibility and targeting increasing return of capital to equity holders.

As we look ahead, we remain constructive on the long-term fundamentals that underpin our business and the need for North American energy, with recent events serving as a reminder that all forms of energy are needed to satisfy growing global energy demand. Underlying supply and demand fundamentals, together with realistic assumptions regarding the growth of various sources of energy, support our belief that hydrocarbons will remain an essential part of the world economy for decades to come. Energy from hydrocarbons will play a key role in supporting a growing global population, reducing poverty, extending longevity and improving overall quality of life.

With our network of strategically located North American midstream assets and our focus on the long-term positioning and optimization of our business, we believe we are very well positioned to play a critical role in the delivery of energy across North America and globally. As we do so, we will remain focused on generating meaningful multi-year free cash flow and maintaining a balanced approach to capital allocation that includes debt reduction and increasing returns of capital to equity holders through distribution increases and opportunistic repurchases. We believe the execution of our plan will deliver strong performance and enhanced value for our investors over the long term.

We appreciate your continued investment and support and we look forward to your participation in our 2023 annual meeting in May.

Sincerely.

Willie Chiang

Walchis

Chairman of the Board & CEO



Plains GP Holdings, L.P.

333 Clay Street, Suite 1600 Houston, Texas 77002

NOTICE OF ANNUAL MEETING OF SHAREHOLDERS To Be Held On May 24, 2023

To the holders of Class A, Class B and Class C shares of Plains GP Holdings, L.P.:

The 2023 Annual Meeting (the "PAGP Annual Meeting") of the Class A, Class B and Class C shareholders (collectively, our "Shareholders") of Plains GP Holdings, L.P. will be held on May 24, 2023, at 10:30 a.m. Central Time, in the Texas Room located on the 19th Floor of Three Allen Center, 333 Clay Street, Houston, Texas 77002. At the PAGP Annual Meeting, our Shareholders will consider and vote on the following matters:

- The election of four Class I directors to serve on the board of directors (the "Board") of PAA GP
 Holdings LLC until the 2026 annual meeting;
- The ratification of the appointment of PricewaterhouseCoopers LLP as our and Plains All American Pipeline, L.P.'s ("PAA") independent registered public accounting firm for the fiscal year ending December 31, 2023;
- The approval, on a non-binding advisory basis, of our 2022 named executive officer compensation; and
- Any proposal to transact such other business as may properly come before the PAGP Annual Meeting and any adjournment or postponement thereof.

The Board unanimously recommends that our Shareholders vote "FOR" proposals 1, 2 and 3. Additional information regarding these proposals is included in the attached proxy statement. See "Information About the PAA and PAGP Annual Meetings" below for more information.

Shareholders as of the close of business on March 27, 2023 (the "Record Date") are entitled to receive notice of and to vote at the PAGP Annual Meeting and any postponements or adjournments thereof. A list of Shareholders entitled to vote is on file at our principal offices, 333 Clay Street, Suite 1600, Houston, Texas 77002.

Your vote is very important. Whether or not you plan to attend the PAGP Annual Meeting, please cast your vote by following the Internet or telephone voting instructions on the proxy card. You may also vote by completing, signing and dating the accompanying proxy card and returning it promptly in the postage-prepaid envelope provided. See "Questions and Answers About the PAGP Annual Meeting — How do I vote?" in the attached proxy statement for more details. Returning the proxy card or voting on the Internet or by telephone does not deprive you of your right to attend the PAGP Annual Meeting and to vote your shares for the matters to be acted upon at the PAGP Annual Meeting.

By Order of the Board of Directors of PAA GP Holdings LLC, general partner of Plains GP Holdings, L.P.

Richard McGee

Executive Vice President, General Counsel and Secretary

Houston, Texas April 14, 2023

> IMPORTANT NOTICE REGARDING THE AVAILABILITY OF PROXY MATERIALS FOR THE ANNUAL MEETING OF SHAREHOLDERS TO BE HELD ON MAY 24, 2023

The Notice of Annual Meeting, the proxy statement for the Annual Meeting and our 2022 Annual Report are available at http://www.astproxyportal.com/ast/21140/.

TABLE OF CONTENTS

GENERAL INFORMATION ABOUT THE PLAINS GP HOLDINGS, L.P. ANNUAL MEETING	1
INFORMATION ABOUT THE PAA AND PAGP ANNUAL MEETINGS	1
QUESTIONS AND ANSWERS ABOUT THE PAGP ANNUAL MEETING	1
CORPORATE GOVERNANCE AND RELATED MATTERS	<u>7</u>
PROPOSAL 1 – ELECTION OF CLASS I DIRECTORS	<u>15</u>
EXECUTIVE OFFICERS	<u>26</u>
EXECUTIVE COMPENSATION	<u>28</u>
SECURITY OWNERSHIP OF CERTAIN BENEFICIAL OWNERS AND MANAGEMENT	<u>66</u>
EQUITY COMPENSATION PLAN INFORMATION TABLE	<u>69</u>
CERTAIN RELATIONSHIPS AND RELATED TRANSACTIONS	<u>70</u>
REPORT OF THE AUDIT COMMITTEE	<u>74</u>
PRINCIPAL ACCOUNTANT FEES AND SERVICES	<u>75</u>
PROPOSAL 2 – RATIFICATION OF APPOINTMENT OF INDEPENDENT REGISTERED PUBLIC ACCOUNTING FIRM	<u>76</u>
PROPOSAL 3 – ADVISORY VOTE TO APPROVE OUR 2022 NAMED EXECUTIVE OFFICER COMPENSATION	<u>77</u>
OTHER MATTERS FOR THE PAGP ANNUAL MEETING	<u>78</u>
DIRECTOR NOMINATIONS AND SHAREHOLDER PROPOSALS FOR THE 2024 ANNUAL MEETING	<u>78</u>
HOUSEHOLDING MATTERS	79

PLAINS GP HOLDINGS. L.P.

PROXY STATEMENT

For

2023 Annual Meeting of Shareholders To Be Held On May 24, 2023

GENERAL INFORMATION ABOUT THE PLAINS GP HOLDINGS, L.P. ANNUAL MEETING

The board of directors (the "Board") of PAA GP Holdings LLC ("PAGP GP" or our "general partner"), is soliciting proxies to be voted on behalf of our Class A, Class B and Class C shareholders (collectively, our "Shareholders") at the 2023 annual meeting of Shareholders (the "PAGP Annual Meeting"). This proxy statement is being furnished to you in connection with the solicitation of proxies by and on behalf of the Board for use at the PAGP Annual Meeting and includes information about the matters to be voted upon at the PAGP Annual Meeting. The PAGP Annual Meeting will be held on May 24, 2023, at 10:30 a.m. Central Time, in the Texas Room located on the 19th Floor of Three Allen Center, 333 Clay Street, Houston, Texas 77002. References to "PAGP," "we," "us," "our," "ours" and similar terms refer to Plains GP Holdings, L.P.

Proxy materials, including the Notice of Annual Meeting, this proxy statement, proxy card and our Annual Report on Form 10-K for the year ended December 31, 2022 (our "2022 Annual Report"), are being mailed to Shareholders beginning on or about April 14, 2023.

We will furnish additional copies of our 2022 Annual Report without charge upon the written request of any record or beneficial owner of our Class A, Class B or Class C shares whose proxy we are soliciting in connection with the PAGP Annual Meeting. Please address requests for additional copies of the 2022 Annual Report to the Investor Relations Department, Plains All American, 333 Clay Street, Suite 1600, Houston, Texas 77002, or email your request to plainsIR@paalp.com.

INFORMATION ABOUT THE PAA AND PAGP ANNUAL MEETINGS

At the PAGP Annual Meeting, our Class A, Class B and Class C shareholders will be asked to approve proposals 1, 2 and 3 described below. Each Shareholder will be entitled to one vote for each Class A, Class B and Class C share owned for Proposals 1, 2 and 3. Plains All American Pipeline, L.P. ("PAA") owns all of the issued and outstanding Class C shares, which serve as a pass-through voting mechanism allowing eligible PAA unitholders to vote indirectly at the PAGP Annual Meeting by instructing PAA how to vote the Class C shares on their behalf.

In order to obtain voting instructions from its eligible unitholders, PAA will hold an annual meeting (the "PAA Annual Meeting") immediately prior to the PAGP Annual Meeting. At the PAA Annual Meeting, PAA unitholders (other than Plains AAP, L.P. ("Plains AAP")) will vote on a pass-through basis on proposals 1, 2 and 3 described below by instructing PAA how to vote the PAGP Class C shares that it owns on such proposals at the PAGP Annual Meeting. PAA will vote (or refrain from voting) the Class C shares at the PAGP Annual Meeting on behalf of and according to the direction of PAA's unitholders (excluding Plains AAP) with respect to proposals 1, 2 and 3.

See pages 8-11 for additional information with respect to our ownership and voting structure.

QUESTIONS AND ANSWERS ABOUT THE PAGP ANNUAL MEETING

The following questions and answers are intended to briefly address some commonly asked questions regarding the PAGP Annual Meeting. These questions and answers may not address all questions that may be important to you as a Shareholder. Please refer to the additional information contained elsewhere in this proxy statement and the documents referred to in this proxy statement.

Q: What is the purpose of these proxy materials?

A: The Board is soliciting your proxy to vote at the PAGP Annual Meeting because you were a Shareholder at the close of business on March 27, 2023, the record date for the PAGP Annual Meeting (the "Record Date"), and you are therefore entitled to receive notice regarding the PAGP Annual Meeting, and to attend and vote at the PAGP Annual Meeting. This proxy statement summarizes the information that you need to know in order to cast your vote at the PAGP Annual Meeting. Your vote is very important and the Board strongly encourages you to exercise your right to vote. You do not need to attend the PAGP Annual Meeting to vote your shares, and we encourage you to vote even if you are unable to attend the PAGP Annual Meeting in person. If you are unable to attend the PAGP Annual Meeting in person. If you are unable to attend the PAGP Annual Meeting in person. See "How do I vote?" below.

Q: What is the recommendation of the Board?

- A: The Board unanimously recommends that you vote in the following manner:
 - FOR the election of each of Willie Chiang, Ellen DeSanctis, Alexandra Pruner and Lawrence Ziemba as a Class I director of the Board to serve until the 2026 annual meeting;
 - FOR the ratification of the appointment of PricewaterhouseCoopers LLP as our and Plains All American Pipeline, L.P.'s independent registered public accounting firm for the fiscal year ending December 31, 2023; and
 - FOR the approval, on a non-binding advisory basis, of our 2022 named executive officer compensation.

Q: When and where is the PAGP Annual Meeting?

A: The PAGP Annual Meeting will be held on May 24, 2023, at 10:30 a.m. Central Time, in the Texas Room located on the 19th Floor of Three Allen Center, 333 Clay Street, Houston, Texas 77002. Only Shareholders of record as of the close of business on March 27, 2023 are entitled to vote and ask questions at the PAGP Annual Meeting. If you are not a Shareholder of record but hold shares in "street name" through a brokerage firm, bank, dealer or other similar organization, trustee, or nominee (generally referred to in this proxy statement as a "broker"), you may attend the PAGP Annual Meeting as a guest. Please note that if you hold shares in "street name" through a broker and desire to vote your shares or ask questions during the PAGP Annual Meeting, you must request and obtain a valid "legal proxy" from your broker and register to attend the PAGP Annual Meeting as a Shareholder with American Stock Transfer & Trust Company, LLC ("AST").

Information on who can vote and ask questions during the PAGP Annual Meeting is discussed immediately below.

Q: Who can vote and ask questions at the PAGP Annual Meeting?

A: You are entitled to vote and ask questions at the PAGP Annual Meeting if you were a Shareholder of record as of the close of business on March 27, 2023, the Record Date for the PAGP Annual Meeting.

Shareholder of Record: Shares Registered in Your Name. You are a Shareholder of record if your shares were registered directly in your name with our transfer agent, AST, at the close of business on March 27, 2023. As a Shareholder of record, you may vote and ask questions during the PAGP Annual Meeting. Whether or not you plan to attend the PAGP Annual Meeting, we urge you to submit a proxy to ensure your vote is counted. See page 3 for detailed instructions on how to vote your shares.

Beneficial Owner: Shares Registered in the Name of Broker. If your shares were held in an account at a broker at the close of business on March 27, 2023, then you are the beneficial owner of shares held in "street name" and the broker holding your account is considered to be the Shareholder of record for purposes of voting at the PAGP Annual Meeting. As a beneficial owner,

you have the right to direct your broker regarding how to vote the shares in your account. You are also invited to attend the PAGP Annual Meeting as a guest. Because you are not the Shareholder of record, you may not vote your shares or ask questions at the PAGP Annual Meeting unless you request and obtain a valid legal proxy from the organization that holds your shares giving you the right to vote the shares and ask questions at the PAGP Annual Meeting. Follow the instructions provided by your broker or bank, or contact your broker or bank to request a legal proxy form.

After obtaining a valid legal proxy from your broker, bank or other agent, in order to vote and ask questions at the PAGP Annual Meeting, you must register to attend the PAGP Annual Meeting as a Shareholder by submitting to AST proof of your legal proxy reflecting the number of your shares along with your name and email address to AST. Requests for registration should be directed to proxy@astfinancial.com or to facsimile number 718-765-8730. Written requests can be mailed to:

American Stock Transfer & Trust Company, LLC Attn: Proxy Tabulation Department 6201 15th Avenue | Brooklyn, NY 11219

Requests for registration must be labeled as "Legal Proxy" and be received no later than 5:00 p.m., Eastern Time, on May 17, 2023.

You will receive a confirmation of your registration by email after we receive your registration materials. Once registered, you may attend the PAGP Annual Meeting, submit questions and vote your shares during the meeting.

Q: Who is soliciting my proxy?

A: The Board is sending or otherwise providing you access to this proxy statement in connection with its solicitation of proxies for use at the PAGP Annual Meeting.

Q: Who is entitled to vote at the PAGP Annual Meeting?

A: All holders of record of our Class A, Class B and Class C shares as of the close of business on the Record Date are entitled to receive notice of the PAGP Annual Meeting and to vote the Class A, Class B and Class C shares that they held on the Record Date at the PAGP Annual Meeting.

Each Shareholder is entitled to one vote for each Class A, Class B and Class C share owned for proposals 1, 2 and 3. As of March 27, 2023, 194,407,642 Class A shares, 46,594,786 Class B shares and 528,578,046 Class C shares were issued and outstanding and entitled to vote. PAA owns all of the issued and outstanding Class C shares and will vote such shares on a "pass-through" basis on proposals 1, 2 and 3 at the PAGP Annual Meeting on behalf of and according to the direction of its eligible unitholders as determined at the PAA Annual Meeting.

Q: How do I vote?

- A: If you are a Shareholder of record at the close of business on the Record Date, you may vote your shares by any of the following methods:
 - Voting online before the meeting. You may vote online by visiting the Internet address listed on
 your proxy card. Internet voting procedures have been established to verify your identity and to
 confirm your voting instructions. Please have your proxy card available when you visit the Internet
 address.
 - Voting by telephone before the meeting. You may vote by telephone by calling the toll-free number listed on your proxy card. Telephone voting procedures have been established to verify your identity, to allow you to provide proxy voting instructions and to confirm that your instructions were accurately recorded. Please have your proxy card available when you call.
 - Voting by mail before the meeting. You may vote by mail by returning your completed, signed and
 dated proxy card in the enclosed postage-paid return envelope. However, in order to ensure that
 your vote is received in a timely manner, we recommend that you vote online or by telephone as
 described above.

• Voting during the meeting. If you were a Shareholder of record as of the close of business on the Record Date, you may attend the PAGP Annual Meeting, ask questions and vote during the meeting. If you are a beneficial owner of shares held in street name, you must be registered to attend the PAGP Annual Meeting as a Shareholder and must have a valid legal proxy in order to ask questions and vote during the meeting. Please read the "Beneficial Owner: Shares Registered in the Name of Broker" answer under the question "Who can vote and ask questions at the PAGP Annual Meeting?" above for instructions on how to register to attend the PAGP Annual Meeting and obtain a legal proxy.

Internet and telephone voting will be available to eligible Shareholders 24 hours a day until 11:59 p.m. Eastern Time on May 23, 2023, the night before the PAGP Annual Meeting. If you use the Internet or the toll-free telephone number to provide your proxy voting instructions, you do not need to mail in your proxy card. If you mail in your proxy card, it must be received by PAGP before the voting polls close at the PAGP Annual Meeting.

Even if you plan to attend the PAGP Annual Meeting, please vote your shares by proxy in advance of the PAGP Annual Meeting (either online, by telephone or by mail as described above) as soon as possible so that your shares will be represented at the PAGP Annual Meeting if for any reason you are unable to attend.

Q: What do I do if I want to change my vote after I have already voted by proxy?

- A: If you were a Shareholder of record as of the close of business on the Record Date, you may change your vote at any time before the voting polls close at the PAGP Annual Meeting by:
 - submitting a proxy with new voting instructions using the Internet or telephone voting system (please note that the deadline for voting online or by telephone is 11:59 p.m. Eastern Time on May 23, 2023);
 - delivering a later-dated, executed proxy card or written notice of revocation of your proxy to American Stock Transfer & Trust Company, LLC, 6201 15th Avenue, Brooklyn, New York 11219 on or prior to the close of business on May 23, 2023; or
 - attending the PAGP Annual Meeting and voting during the PAGP Annual Meeting pursuant to the
 instructions above. Please note that attendance at the PAGP Annual Meeting will not by itself
 (i.e., without also voting) revoke a previously granted proxy.

If you were a beneficial owner of shares held in street name as of the close of business on the Record Date and you have instructed your broker or other nominee to vote your shares, you must follow the procedure your broker or other nominee provides to change those instructions. You may also vote during the PAGP Annual Meeting if you obtain a legal proxy from your broker or other nominee and register to attend the PAGP Annual Meeting pursuant to the instructions above.

Q: What is a broker non-vote?

A: A broker non-vote occurs when shares held by a broker, bank or other nominee on behalf of a beneficial owner are not voted with respect to a particular matter because the broker lacks discretionary authority to vote the shares and has not received voting instructions from the beneficial owner. Brokers, banks and other nominees only have discretionary authority to vote on routine proposals; they are prohibited from voting on non-routine proposals without instructions from the beneficial owner. The ratification of the independent auditor (Proposal 2) is the only routine matter on which brokers, banks and other nominees may vote in their discretion on behalf of beneficial owners who have not provided voting instructions. The election of directors (Proposal 1) and the advisory vote to approve our 2022 named executive officer compensation (Proposal 3) are non-routine matters. If a broker returns a proxy with a voting choice selected for a routine proposal but with no voting choice selected for a non-routine proposal, the result is a broker non-vote. Broker non-votes are counted as present and entitled to vote for purposes of determining a quorum at the meeting, but are not considered votes cast and will have no impact on non-routine matters. Accordingly, we do not expect there to be any broker non-votes for Proposal 2 and broker non-votes will not be counted as votes either "FOR" or "AGAINST" Proposals 1 and 3.

Q: What constitutes a quorum?

A: The holders of a majority of the outstanding Class A, Class B and Class C shares entitled to vote and represented in person or by proxy, considered together, shall constitute a quorum at the PAGP Annual Meeting.

Your shares will be counted as present (i.e., entitled to vote and represented in person or by proxy) at the PAGP Annual Meeting if:

- · you are present and vote at the meeting; or
- you, or your broker if you are a beneficial owner of shares held in street name, have submitted a
 properly executed proxy.

Executed proxies received but marked as abstentions and broker non-votes will be counted as present for purposes of determining the presence of a quorum.

Q: What will I be voting on and what vote is required to approve the proposals discussed in this proxy statement?

A: The proposals that will be voted upon and the required vote for approval of such proposals is set forth in the following table:

Proposal	Voting Options	Vote Required for Approval of Proposal at the PAGP Annual Meeting
The election of four Class I directors to serve on the Board until the 2026 annual meeting.	You may vote "FOR", or you may "WITHHOLD" authority to vote for, all, some or none of the nominees for director.	Directors will be elected by a plurality of the votes cast, in person or by proxy, by the holders of our Class A, Class B and Class C shares present and entitled to vote, voting as a single class. Broker non-votes are not considered votes cast and will have no effect on the election of directors.
2. The ratification of the appointment of PricewaterhouseCoopers LLP as PAGP's and PAA's independent registered public accounting firm for the fiscal year ending December 31, 2023.	You may vote "FOR" or "AGAINST" the proposal, or you may "ABSTAIN" from voting.	In order for this proposal to be approved, it must receive a majority of the votes cast, in person or by proxy, by the holders of our Class A, Class B and Class C shares present and entitled to vote, voting as a single class. Abstentions will be counted as votes present and entitled to vote and will have the same effect as votes "AGAINST" this proposal. We do not expect there to be any broker non-votes for this proposal.

Proposal	Voting Options	Vote Required for Approval of Proposal at the PAGP Annual Meeting
R The approval on a non-	Vou may vote "FOR" or	In order for this non-hinding

3. The approval, on a nonbinding advisory basis, of our 2022 named executive officer compensation.

You may vote "FOR" or "AGAINST" the proposal, or you may "ABSTAIN" from voting.

In order for this non-binding proposal to be approved, it must receive a majority of the votes cast, in person or by proxy, by the holders of our Class A, Class B and Class C shares present and entitled to vote, voting as a single class. Abstentions will be counted as votes present and entitled to vote and will have the same effect as votes "AGAINST" this proposal. Broker non-votes are not considered votes cast and will have no effect on the outcome of this proposal.

Q: Who covers the expense of the proxy solicitation?

A: The expense of preparing, printing and mailing this proxy statement and the proxies solicited hereby will be borne by us. In addition to the use of the mail, proxies may be solicited by PAGP GP's directors and officers, as well as by employees of Plains All American GP LLC ("GP LLC"), without additional remuneration, by mail, phone, fax or in person. We will also request brokerage firms, banks, nominees, custodians and fiduciaries to forward proxy materials to the beneficial owners of our shares as of the close of business on the Record Date and will provide reimbursement for the cost of forwarding the proxy materials in accordance with customary practice. Your cooperation in promptly voting your shares electronically, via the Internet or by telephone, or by signing and returning the enclosed proxy card will help to avoid additional expenses. We have hired Georgeson LLC to solicit proxies for a fee of \$10,500 plus reasonable expenses for additional services.

Q: What if I do not mark a voting choice for some of the matters listed on my proxy card?

A: If you return a signed proxy card without indicating your voting choice, your shares will be voted in accordance with the Board's recommendation for each proposal with respect to which a voting choice is not indicated.

Q: Who will tabulate and certify the vote?

A: AST will tabulate and certify the vote, and a representative of AST will act as the independent inspector of elections for the PAGP Annual Meeting.

CORPORATE GOVERNANCE AND RELATED MATTERS

Summary of Recent Changes

Investors have voiced a preference for certain governance practices, and over the course of the last several years, our board and governance structure has evolved and changed in ways that we believe are meaningfully beneficial to investors. Highlights of some of the key changes are as follows:

2016

- Replaced our dual board structure for PAA and PAGP with a unified governance structure that resulted in the Board being solely responsible for the governance of PAA and PAGP;
- Amended our governing documents to enfranchise all shareholders of PAGP and all public common unitholders and Series A preferred unitholders of PAA by providing for shareholder elections of directors commencing in 2018 (on a staggered three-year rolling basis);

2017

 Added Asian American director to the Board (subsequently became Chairman of the Board in January 2020);

2018

- · Held first annual meeting for the election of directors;
- · Added new independent female director to the Board;

2019

- Amended our governing documents to require that a majority of our Board satisfy applicable stock
 exchange independence requirements, despite the fact that as a limited partnership we are
 exempt from such requirements (nine out of 12 (75%) of our current Board members have been
 assessed by the Board and determined to be independent);
- Amended our governing documents to create a strong lead independent director role in connection with the retirement of our former Chairman and the re-combination of the roles of Chairman and CEO:
- With the assistance of our Governance Committee, initiated a comprehensive board assessment, refreshment and succession planning process that includes a periodic skills and needs assessment, the development and maintenance of a formal board succession plan and annual director performance evaluations;

2020

- · Added new independent director to the Board;
- · Appointed independent chairman to Compensation Committee;
- · Adopted Equity Ownership Guidelines and Clawback Policy;

2021

- Established a new committee, the Health, Safety, Environmental and Sustainability ("HSES")
 Committee, to assist the Board in its oversight of various HSES matters and facilitate the efforts of management to further strengthen our focus on sustainability and ESG matters;
- · Mandated that the members of all Board committees be independent;
- Amended our governing documents to increase the number of directors subject to public election by adding the three directors who are current or former members of management;
- Amended our governing documents to eliminate the lone remaining legacy director designation right, resulting in all Board members being subject to public election, and all non-management directors serving on the same basis in terms of rights, duties and obligations of directors; and

2022

· Added new independent female director to the Board.

As described in the summary above, since 2016, the Board has taken numerous meaningful steps to provide PAGP shareholders and PAA unitholders the right to vote for members of the Board. At a special meeting of PAGP shareholders held in November 2016 in connection with our simplification transaction (the "Simplification Transaction"), our shareholders overwhelmingly approved the following changes to our governing documents, among others:

- the implementation of a unified governance structure for PAA and PAGP that resulted in the Board being solely responsible for the governance of PAGP and PAA; and
- the division of the Board into three classes and the commencement of director elections by class starting in 2018, with the participation and enfranchisement of all shareholders of PAGP and all public common unitholders and Series A preferred unitholders of PAA.

These features distinguish us from many of our midstream master limited partnership peers. Together with the alignment of interests among investors that was created through the elimination of PAA's incentive distribution rights in connection with the Simplification Transaction, the Board has put in place an overall governance structure that vastly improves the governance rights of our investors and which we believe is regarded by many as a structure that, together with other factors, produces a degree of alignment with our investors that places us at the top of our master limited partnership peers for the midstream sector regarding governance structure and voting rights. The Board believes that the continued implementation of the modified governance structure as approved by PAGP's shareholders, together with the governance enhancements made in recent years, is consistent with the desires and expectations of investors in PAA and PAGP.

Our Management and Governance

We own a 100% managing member interest in GP LLC, which owns the non-economic general partner interest in Plains AAP. Plains AAP is the sole member of PAA GP LLC, which holds the non-economic general partner interest in PAA. PAGP GP is our general partner and the Board of PAGP GP has responsibility for managing the business and affairs of PAGP and PAA.

We do not directly own any operating assets or have any operating activities apart from those conducted by PAA. All of our officers and other personnel necessary for our business to function (to the extent not out-sourced) are employed by GP LLC. All of the officers of our general partner are also officers of GP LLC. Our general partner's executive officers spend the substantial majority of their time managing the business of PAA, which benefits us as PAA's performance will determine our success. We estimate that these officers spend less than 10% of their time on our business, as distinct from PAA's business. The actual time devoted by these officers to managing our business as well as PAA's will fluctuate as a result of the relative activity level between the two entities.

Our Shareholders are limited partners and do not directly or indirectly participate in our management or operation. Unlike holders of common stock in a corporation, our shareholders have only limited voting rights on matters affecting our business or governance, subject in all cases to any specific shareholder rights contained in our partnership agreement. In connection with the Simplification Transaction completed in November 2016, we expanded the voting rights of our shareholders to include the election of directors and, in 2018, we began holding annual meetings for this purpose.

Our Ownership and Voting Structure

The Simplification Transaction completed in November 2016 resulted in a structure that includes two public companies (PAA and PAGP) governed by a single Board. The Board is located at our general partner, PAGP GP. The Simplification Transaction also provided that the equity holders of both PAA and PAGP would be afforded the right to vote in the election of directors.

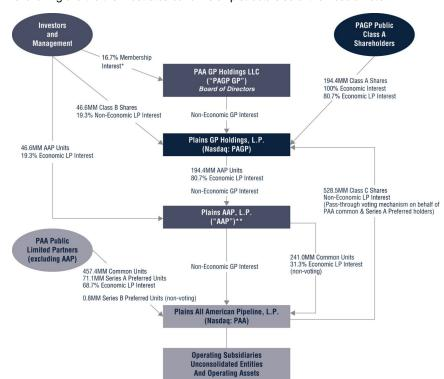
We have three classes of voting equity, as follows:

- · Class A shares, which are listed on Nasdaq;
- Class B shares, which represent non-economic limited partner voting interests and are privately held by certain legacy investors and management; and
- Class C shares, which are also non-economic limited partner voting interests. The Class C shares
 are held by PAA solely for the purpose of creating a mechanism through which PAA equity
 holders (other than Plains AAP) can participate in the election of directors of PAGP GP.

With respect to the election of directors, the Class A, Class B and Class C shares vote together as a single class. PAGP equity holders vote directly at the PAGP Annual Meeting. PAA equity holders (which include holders of PAA's publicly held Common units and Series A preferred units) vote indirectly by instructing PAA how to vote the Class C shares that it owns on their behalf at the PAGP Annual Meeting. In order to receive voting instructions from PAA voting equity holders, PAA holds its annual meeting immediately prior to the PAGP Annual Meeting. The voting instructions received at the PAA annual meeting are "passed through" by PAA by virtue of its voting of the Class C shares at the PAGP Annual Meeting in accordance with such instructions.

On a combined basis, as of the Record Date, the voting rights of PAGP and PAA equity holders in connection with the election of directors were allocated as follows:

Voting Class	Percentage of Overall Voting Rights	Number of Voting Shares/Units
PAGP Class A Shares (Nasdaq: PAGP)	25.3%	194.4 million
PAGP Class B Shares	6.1%	46.6 million
PAGP Class C Shares		
On Behalf of PAA Common Unitholders (excluding Plains AAP) (Nasdaq: PAA)	59.4%	457.4 million
On Behalf of PAA Series A Preferred Unitholders	9.2%	71.1 million
TOTAL	100.0%	769.5 million



The following chart further illustrates our ownership structure as of the Record Date:

Considering the overall consolidated ownership and voting structure of PAGP and PAA, the following table lists who we believe are the top 10 holders of our voting securities based on combined holdings of PAGP Class A Shares, PAGP Class B Shares, PAA Common Units (excluding Plains AAP) and PAA Series A Preferred Units. These holdings are based on Schedule 13F filings as of December 31, 2022 and other publicly available information; the table below does not take into account the holdings of investors who are not required to file a Schedule 13F or who do not otherwise publicly disclose their holdings. It should be noted that Schedule 13F requires certain institutional investment managers to report holdings over which they exercise investment discretion (i.e., the power to buy or sell securities); such institutional investment managers may or may not also have voting discretion with respect to such holdings. (Holdings in 000s)

 $^{^{\}star}\,$ The remaining 83.3% membership interest in PAGP GP is owned by PAGP.

Name	PAGP Class A Shares	PAGP Class B Shares	PAA Common Units	PAA Series A Preferred Units	Total Holdings	Percent of Consolidated Voting Structure
Aps Advisors	1,029	_	55,337	_	56,366	7.3%
EMG Investments/John Raymond	257	11,459	1,603	20,376	33,695	4.3%
Tortoise Capital Advisors	12,781	_	19,667	_	32,448	4.2%
Kayne Anderson Capital Advisors	4,378	13,965	9,984	1,358	29,685	3.9%
Invesco Advisors	1,921	_	26,797	_	28,718	3.7%
EnCap	_	_	_	25,357	25,357	3.3%
Goldman Sachs Asset Management	9,120	_	13,605	_	22,725	3.0%
ClearBridge Investments	8,211	_	6,838	_	15,049	2.0%
Energy Income Partners	10,874	_	3,005	_	13,879	1.8%
MFS Investment Management	13,007	_	78	_	13,085	1.7%

See "Security Ownership of Certain Beneficial Owners and Management" beginning on page 66 for additional information regarding beneficial ownership of our securities, including ownership by our Directors and executive officers.

Board Leadership

Mr. Chiang serves as Chairman of the Board and as CEO, and Mr. Shackouls serves as Lead Director. Our governing documents require that for so long as the Board Chair and CEO roles are held by the same person, one of our independent directors must serve as the Lead Director, and such governing documents also clearly delineate the respective responsibilities of the Board Chair and the Lead Director. The Lead Director is responsible for, among other things, developing and communicating the agenda for, and presiding at, meetings of the non-management directors, collaborating with the Board Chair on Board meeting agendas, working with the Board Chair to establish parameters for the quality, amount and timeliness of the information flow between management and the Board, and generally acting as a liaison between the non-management directors and the Board Chair. The Board has no set policy with respect to the separation of the offices of Board Chair and CEO; rather the Board believes it is in the best interests of PAA and PAGP for the Board to review ongoing conditions and circumstances and make an appropriate determination to separate, or maintain as combined, the CEO and Board Chair roles at the time a new CEO succeeds the current CEO, or upon a significant change in circumstances. The Board Chair/CEO regularly communicates with the Lead Director to make sure the Board is receiving the information it needs and has the opportunity to provide feedback and input to management, in each case as required for the Board to discharge its oversight role.

Board Role in Risk Oversight

With respect to the management of enterprise-level risk (ELR), which is the process of identifying, managing and monitoring events that present opportunities and risks with respect to the operation of our business and the creation of value for our shareholders, the Board has delegated primary responsibility to management while retaining oversight responsibility. Management provides a formal ELR assessment to the Board at least once every year and provides updates on other areas of potential risk on at least a quarterly basis.

We believe that our Board leadership and committee structure supports the Board's risk oversight function by facilitating open and regular communication between management and the directors, which allows informed oversight of management's processes for identifying and managing significant risks and their impact on PAA's business. The Board's various committees (Audit, Governance, Compensation and HSES) assist the Board with respect to its oversight of risks related to the specific areas of focus for each committee.

Non-Management Executive Sessions and Shareholder Communications

Non-management directors meet in executive session in connection with each regular Board meeting. These sessions are presided over by the Lead Director. As circumstances warrant, non-management directors may also meet in executive sessions of special meetings of the Board.

Interested shareholders can communicate with non-management directors regarding PAGP's business and affairs by mail in care of the General Counsel and Secretary or in care of the Vice President of Internal Audit at Plains All American Pipeline, L.P., 333 Clay Street, Suite 1600, Houston, Texas 77002. Commercial solicitations or communications will be disregarded.

Independence Determinations

Because we are a limited partnership, the listing standards of Nasdaq do not require that we or our general partner have a majority of independent directors on the Board. Nonetheless, the PAGP GP LLC Agreement was amended in 2019 to require that our Board have a majority of directors who are independent as defined in applicable Nasdaq and SEC rules. To be considered independent under Nasdaq listing standards, our Board must determine that a director has no relationship with us that would interfere with the exercise of independent judgement in carrying out his or her responsibilities as a director. The applicable Nasdaq and SEC rules specify the criteria by which the independence of directors must be determined, including guidelines for directors and their immediate family members with respect to employment or affiliation with us or with our independent public accountants. The Board has assessed the independence of the nine directors who are not current or former members of management (Messrs. Burk, McCarthy, Petersen, Raymond, Shackouls, Temple and Ziemba, Ms. DeSanctis and Ms. Pruner) and has concluded that all of such directors are independent under applicable Nasdaq and SEC standards.

Audit Committee

Our Audit Committee reviews our external financial reporting, engages our independent auditors, and reviews the adequacy of our internal accounting controls. The charter of our Audit Committee is available on our website. See "— Meetings and Other Information" for information on how to access or obtain copies of this charter. The Board has determined that each member of our Audit Committee (Messrs. Burk (chair) and Ziemba, Ms. DeSanctis and Ms. Pruner) is (i) independent under applicable Nasdaq and SEC rules, and (ii) financially literate. The Board has also determined that each of Mr. Burk and Ms. Pruner qualifies as an Audit Committee Financial Expert as that term is defined in Item 407 of Regulation S-K.

Compensation Committee; Compensation Committee Interlocks and Insider Participation

Although not required by Nasdaq listing standards, we have a Compensation Committee that reviews and makes recommendations to the Board regarding the compensation for our executive officers and administers our long-term equity incentive plans for officers and key employees. The Compensation Committee has delegated limited authority to the CEO to administer our long-term incentive plans with respect to employees and non-Section 16 officers below the Senior Vice President level. The charter of our Compensation Committee is available on our website. See "— Meetings and Other Information" for information on how to access or obtain copies of this charter. The Compensation Committee currently consists of Messrs. Raymond (chair), Petersen and Temple. Under applicable Nasdaq rules, none of the members of our Compensation Committee are required to be independent; however, the charter of our Compensation Committee requires that all members of the committee be independent and the Board has determined that all of the current members of the Compensation Committee are independent under applicable Nasdaq and SEC standards. The Compensation Committee has the sole authority to retain any compensation consultants to assist the committee. Since 2019, the Compensation Committee has engaged Meridian Compensation Partners, LLC ("Meridian") to conduct independent annual reviews and benchmark studies of our executive compensation program and practices.

During 2022, none of the members of the Compensation Committee was an officer or employee of ours or any of our subsidiaries, or served as an officer of any company with respect to which any of our executive officers served on such company's board of directors. In addition, none of the members of the Compensation Committee are former employees of ours or any of our subsidiaries. Mr. Raymond is associated with The Energy & Minerals Group ("EMG") and Mr. Petersen is associated with EnCap Investments LP ("EnCap"). We have ordinary course business relationships with entities affiliated with

EMG and EnCap; however, the Board has determined that these relationships do not impact Mr. Raymond's or Mr. Petersen's independence. See "Certain Relationships and Related Transactions."

Governance Committee

Although not required by Nasdaq listing standards, we also have a Governance Committee that periodically reviews our governance structure, policies and principles, oversees the Board's annual self-assessment and committee evaluation process, and assists with succession planning and other governance-related activities, including identifying and assessing director nominees. See "Proposal 1 — Election of Class I Directors — Director and Nominee Experience and Qualifications" for additional information regarding activities of our Governance Committee. The charter of our Governance Committee is available on our website. See "— Meetings and Other Information" for information on how to access or obtain copies of this charter. The Governance Committee currently consists of Messrs. Shackouls (chair), McCarthy and Petersen and Ms. Pruner. Under applicable Nasdaq rules, none of the members of our Governance Committee are required to be independent; however, the charter of our Governance Committee requires that all members of the committee be independent and the Board has determined that all of the current members of the Governance Committee are independent under applicable Nasdaq and SFC standards

HSES Committee

In February 2021, the Board established the HSES Committee to assist the Board in its evaluation and oversight of our (i) management of HSES matters, including compliance with applicable laws and regulations; (ii) management of systems and plans to protect the health and safety of employees, contractors, customers, the environment, the communities where we operate, our assets, and our reputation; and (iii) plans to adjust to HSES trends and related risks to more effectively achieve our long-term business and sustainability objectives. Through the discharge of its oversight responsibilities, the HSES Committee facilitates the efforts of management to further strengthen our focus on sustainability and ESG matters. The charter of our HSES Committee is available on our website. See "— Meetings and Other Information" for information on how to access or obtain copies of this charter. The HSES Committee currently consists of Messrs. Ziemba (chair) and Temple and Ms. DeSanctis. The Board has determined that all of the current members of the HSES Committee are independent under applicable Nasdaq and SEC standards.

Meetings and Other Information

During 2022, our Board had six meetings, our Audit Committee had ten meetings, our Compensation Committee had two meetings, our Governance Committee had one meeting and our HSES Committee had six meetings. In addition, members of our Compensation Committee and Governance Committee held numerous conference calls and discussions throughout the year on various compensation and governance-related matters. All directors have access to members of management, and a substantial amount of information transfer and informal communication occurs between meetings. In 2022, all of our directors attended all meetings of the Board and applicable committees of the Board on which the director served, other than two directors who each missed one Board meeting, and another director who missed one committee meeting. Board members are encouraged, but not required, to attend our annual meetings; five Board members attended our annual meeting in 2022.

All of our standing committees have charters. Our committee charters and governance guidelines, as well as our Code of Business Conduct (which describes our Core Values) and our Code of Ethics for Senior Financial Officers (which applies to our principal executive officer, principal financial officer and principal accounting officer), are available under the Structure and Governance tab in the Investor Relations section of our Internet website at http://www.plains.com. We intend to disclose any amendment to or waiver of the Code of Ethics for Senior Financial Officers and any waiver of our Code of Business Conduct on behalf of an executive officer or director either on our Internet website or in an 8-K filing. We regularly post important information on our website, including information regarding our sustainability efforts.

Conflicts Committee/Fiduciary Duties

Our partnership agreement provides for the establishment of a conflicts committee as circumstances warrant to review conflicts of interest between us and our limited partners, on the one hand, and our general partner, its owners and their respective affiliates, on the other hand. Such committee would consist of a minimum of two independent, non-employee members of the Board. Our partnership agreement provides that any matters approved by the conflicts committee will be conclusively deemed to be fair and reasonable to us, approved by all of our partners, and not a breach by our general partner of any duties owed to us or our shareholders. See "Certain Relationships and Related Transactions — Review, Approval or Ratification of Transactions with Related Persons."

Our general partner is liable for all of our debts (to the extent not paid from our assets), except for indebtedness or other obligations that are made specifically non-recourse to it. Our general partner has the sole discretion to incur indebtedness or other obligations on our behalf on a non-recourse basis to the general partner. Although our general partner has not exercised such discretion in the past, it may do so in the future.

PROPOSAL 1 -- ELECTION OF CLASS I DIRECTORS

THE BOARD OF DIRECTORS UNANIMOUSLY RECOMMENDS THAT YOU VOTE "FOR" THE ELECTION OF EACH OF WILLIE CHIANG, ELLEN DESANCTIS, ALEXANDRA PRUNER AND LAWRENCE ZIEMBA TO SERVE AS A CLASS I DIRECTOR ON OUR GENERAL PARTNER'S BOARD OF DIRECTORS UNTIL THE 2026 ANNUAL MEETING.

Board Structure

General Overview and Board Makeup. Our Board has responsibility for managing the business and affairs of PAGP and PAA. The Board currently has 12 members, including the CEO, who currently serves as Chairman of the Board. As contemplated by our governing documents, because the roles of CEO and Board Chair are held by the same person, the Board has designated one of our independent directors (Bobby Shackouls) to serve as Lead Director. Our governing documents also require that at least a majority of directors must meet the independence requirements of the national securities exchange on which the securities of PAA and PAGP are listed (currently Nasdag).

The Board is divided into three staggered classes such that the terms for the directors within each class expire on a rotating three-year basis, as set forth below. The Board (excluding directors whose terms are expiring) and, subject to certain ownership and notice requirements, holders of Class A shares have the right to nominate individuals to stand for election at an annual meeting. For a description of such ownership and notice requirements, see "Director Nominations and Shareholder Proposals for the 2024 Annual Meeting" on page 78.

Individuals elected at an annual meeting will serve for a term of three years, subject to their earlier resignation, death or removal. If an individual is elected to the Board to fill a vacancy, that director will have the same remaining term as his or her predecessor. All directors standing for election at the PAA and PAGP Annual Meetings were nominated by the Board (excluding the vote of the directors whose terms are expiring); to our knowledge, no holder of our Class A shares met the required ownership threshold and thus no nominations were received from holders of our Class A shares.

		Audit	Compensation	Governance	HSES		Lead
	Independent	Committee	Committee	Committee	Committee	Board Chair	Director
Class I Directors (Term expires 2023)							
Willie Chiang, Chairman of the Board and CEO*						♦	
Ellen DeSanctis*	$\overline{\checkmark}$	☆			☆		
Alexandra D. Pruner*	V	☆		☆			
Lawrence M. Ziemba*	$\overline{\checkmark}$	☆			*		
Class II Directors (Term expires 2025)							
Victor Burk	V	*					
Kevin S. McCarthy	$\overline{\checkmark}$			☆			
Harry N. Pefanis, President							
Gary R. Petersen	V		☆	☆			
Class III Directors (Term expires 2024)							
Greg L. Armstrong, Senior Advisor to the CEO (former Chairman of the Board and CEO)							
John T. Raymond	$\overline{\checkmark}$		*				
Bobby S. Shackouls				*			♦
Christopher M. Temple	$\overline{\mathbf{A}}$		☆		☆		

*	Nominated by the Board for re-election at the 2023 PAGP Annual Meeting.
\checkmark	Determined by the Board to be independent under applicable Nasdaq and SEC rules.

☐ Company Employee — independence has not been assessed by the Board.

☆ Committee Member

★ Committee Chair

♦ Board Chair

Lead Director

Director and Nominee Experience and Qualifications

With respect to any director nominations made by the Board in connection with annual director elections or in the event of a vacancy on the Board, in each case to the extent requested by the Chairman of the Board, the Governance Committee assists in identifying and screening potential candidates. The Governance Committee makes its recommendations based on an assessment of the skills, experience and characteristics of the candidate in the context of the needs of the Board. It is the policy and practice of the Governance Committee and the Board to consider diversity (including diversity of gender, race and ethnicity) in connection with the process of identifying and assessing potential Board candidates.

Our board assessment, refreshment and succession planning process involves (i) the periodic assessment of the skills, background and experience of our directors, which is used to identify potential enhancement areas relative to the ideal mix of skills, background and experience for our board, (ii) the development and maintenance of a board succession plan that identifies near and longer-term actions and includes succession plans for each board committee, and (iii) the annual evaluation by each director of the performance of every other director in a variety of categories that directly impact overall board performance and effectiveness. Board succession planning efforts and director evaluations are updated on a regular basis with assistance and oversight of the Governance Committee. The Governance Committee also oversees the Board's annual self-assessment process as well as the process by which the Board assesses the effectiveness of its various committees.

In evaluating director nominees and in reviewing the qualifications and experience of the directors continuing in office, the Governance Committee and Board consider a variety of factors, including independence, financial literacy, personal and professional accomplishments, diversity and experience in light of the needs of the Board. For incumbent directors, factors also include past performance on the Board. The Board has determined that it is beneficial to have individuals on the Board with the following skills, experiences, and characteristics (See the Director Skills Matrix below for an overview of the skills, experiences and characteristics of our current Board members):

- Public Company Experience (Officer/Director)
- · Finance/Accounting
- Business
- Development/Strategy/Commercial
- Legal/Governance/Government Relations
- Operations/Engineering/Construction
- Industry Experience (Upstream/Mdstream/Downstream)
- · Private Equity
- Diversity (Gender/Race/Ethnicity)
- International
- Cybersecurity/IT
- · Energy Evolution

Director Skills Matrix

	Armstrong	Burk	Chiang	DeSanctis	McCarthy	Pefanis	Petersen	Pruner	Raymond	Shackouls	Temple	Ziemba
Public Company Experience	✓	>	1	\	\	1	√	1	\	\	\	✓
Finance/Accounting	1	/	1	✓	✓	1	1	1	✓	✓	1	1
Business Development/ Strategy/Commercial	1	1	1	1	1	1	1	1	1	1	1	/
Legal/Governance/Government Relations	1	1	1	1	1	1	1	1	1	1	1	1
Operations/Engineering/ Construction	1		1	1		1			1	1		1
Industry Experience	1	1	1	✓	1	1	1	1	1	1	1	1
Private Equity					1		1		1		1	
Diversity			1	✓				1				
International	1	1	1	✓		1	1	1	1	1		1
Cybersecurity/IT								1			1	
Energy Evolution			1				·	1	1	•		1

Board Diversity Matrix

The following information is provided pursuant to Nasdaq Listing Rule 5605(f) and 5606:

Board Diversity Matrix (As of March 27, 2023)							
Total Number of Directors		12					
	Female	Male	Non-Binary	Did Not Disclose			
Part I: Gender Identity							
Directors	2	10					
Part II: Demographic Background							
African American or Black							
Alaskan Native or Native American							
Asian		1					
Hispanic or Latinx							
Native Hawaiian or Pacific Islander							
White	2	9					
Two or More Races or Ethnicities							
LGBTQ+							
Did Not Disclose Demographic Background							

Class I Directors Standing for Election at the PAA and PAGP Annual Meetings

The Board has nominated Mr. Chiang, Ms. DeSanctis, Ms. Pruner and Mr. Ziemba, current Class I directors, for election at the PAA and PAGP Annual Meetings. Each nominee has consented to serve if elected and, if elected, will serve until the 2026 annual meeting, subject to their earlier resignation, death or removal. If any of the nominees becomes unavailable to serve as a director prior to the PAA and PAGP Annual Meetings, the Board may designate a substitute nominee, or the Board may decide to reduce the size of the Board. In the case of a substitute nominee, the persons named as proxies will vote for the substitute nominee designated by the Board.

WILLIE CHIANG Not Independent PAGP/PAA Director since 2017

Chairman and CEO Committees:

None

Willie Chiang, age 62, has served as a director of PAGP GP since February 2017, as Chief Executive Officer of PAGP GP and GP LLC since October 2018 and as Chairman of the Board since January 2020. He served as Executive Vice President and Chief Operating Officer of PAGP GP and GP LLC from January 2018 until October 2018. He also served as Executive Vice President and Chief Operating Officer (U.S.) of PAGP GP and GP LLC from August 2015 through December 2017. Prior to joining Plains, Mr. Chiang served as Executive Vice President Operations for Occidental Petroleum Corporation from 2012 until 2015. From 1996 until 2012, he served in various positions at ConocoPhillips, including most recently as Senior Vice President—Refining, Marketing, Transportation and Commercial. He previously served on the boards of DCP Midstream and Chevron Phillips Chemical. He serves as chair of the United Way of Greater Houston and is on the board of Performing Arts Houston. Mr. Chiang is a member of the Energy Advisory Council of the Federal Reserve Bank of Dallas and is also involved in a number of industry organizations including the American Petroleum Institute (API), American Fuel & Petrochemical Manufacturers (AFPM), National Petroleum Council and Permian Strategic Partnership. He received a BS in Mechanical Engineering from South Dakota School of Mnes and Technology and completed the Advanced Management Program at the University of Pennsylvania. Mr. Chiang's role as CEO and his broad experience in the energy industry, together with his leadership capabilities and strategic focus, make him highly qualified to serve on the Board.

Board Qualifications:

- Public Company Experience
- · Finance/Accounting
- Business Development/ Strategy/Commercial
- Legal/Governance/Government Relations
- Operations/Engineering/ Construction
- Industry Experience
- Diversity
- International
- Energy Evolution

ELLEN R. DESANCTIS Independent PAGP/PAA Director since 2022

Committees:

Audit HSES

Ellen R. DeSanctis, age 66, has served as a director of PAGP GP since August 2022. She recently served as Senior Vice President of Corporate Relations for ConocoPhillips, where she worked from 2012 until her retirement in 2022. In that capacity, she was responsible for investor relations, corporate communications and charitable programs. Prior to ConocoPhillips, Ms. DeSanctis had responsibility for similar functions, as well as strategic planning roles, for a number of upstream energy companies, including Petrohawk Energy Corporation, Rosetta Resources, Burlington Resources, Vastar Resources and ARCO. Ms. DeSanctis spent her early career as an engineer for Shell Oil Company. Ms. DeSanctis currently serves as a member of the board of

- Public Company Experience
- · Finance/Accounting
- Business Development/ Strategy/Commercial
- Legal/Governance/Government Relations
- Operations/Engineering/ Construction
- Industry Experience

directors of St. Agnes Academy in Houston and served as past chair of the Girl Scouts of San Jacinto Council. Ms. DeSanctis holds a BAin Geological and Geophysical Sciences from Princeton University and an MBA from UCLA The Board has determined that Ms. DeSanctis is "independent" under applicable Nasdaq and SEC rules. Ms. DeSanctis's diverse, strategic and stakeholder-focused background brings a valuable perspective to the Board.

- Diversity
- International

ALEXANDRA D. PRUNER

Independent PAGP/PAA Director since 2018

Committees:

Audit Governance

Alexandra D. Pruner, age 61, has served as a director of PAGP GP since December 2018. Ms. Pruner has served as a Senior Advisor of Perella Weinberg Partners ("PWP"), a global independent advisory firm providing strategic and financial advice and asset-management services, and its energy division, Tudor, Pickering, Holt & Co., since December 2018. She previously served as Partner and Chief Financial Officer of PWP from December 2016 through November 2018. She served as CFO and a member of the Management Committee at Tudor, Pickering, Holt & Co. from the firm's founding in 2007 until its combination with PWP in 2016. Ms. Pruner served as a director and member of the audit committee of Anadarko Petroleum Corporation from December 2018 until August 2019. She has also served as a director of NRG Energy, Inc. since October 2019, as chair of the board of Malta Inc. since April 2022, and as a director of Encino Acquisition Partners, LLC since November 2019 and as chair of the board since December 2021. She is the founder and a board member of Women's Global Leadership Conference in Energy & Technology, is an Emeritus Director of the Amegy Bank Development Board, and is Chair of Brown University's President's Advisory Council on the Economics Department. She also serves on the Board of the Houston Zoo and the Texas Medical Center, among other volunteer efforts. Ms. Pruner holds a BAin Economics from Brown University. The Board has determined that Ms. Pruner is "independent" under applicable Nasdaq and SEC rules and qualifies as an "Audit Committee Financial Expert." Ms. Pruner's extensive experience in the energy industry from a variety of perspectives, along with her strong finance and investment banking background, make her uniquely qualified to serve on the Board.

Board Qualifications:

- · Public Company Experience
- · Finance/Accounting
- Business Development/ Strategy/Commercial
- Legal/Governance/Government Relations
- Industry Experience
- Diversity
- International
- · Cybersecurity/IT
- Energy Evolution

LAWRENCE M. ZIEMBA

Independent PAGP/PAA Director since 2020

Committees:

Audit

HSES (chair)

Lawrence M Ziemba, age 67, has served as a director of PAGP GP since January 2020. Mr. Ziemba served as Executive Vice President, Refining, and a member of the executive committee of Phillips 66 from May 2012 until his retirement in December 2017. From 2001 to May 2012, he served in various downstream positions with ConocoPhillips, including most recently as President, Global Refining, and as a member of the executive committee. He also held various positions of increasing responsibility with Tosco/Unocal from 1977 to 2001. He has held a number of industryleadership positions, including

- · Public Company Experience
- · Finance/Accounting
- Business Development/ Strategy/Commercial
- Legal/Governance/Government Relations
- Operations/Engineering/ Construction

with API and AFPM. He currently serves on the board of directors of PBF Logistics GP LLC. He also serves on the board of trustees of Duchesne Academy in Houston, where he chairs the finance committee. Mr. Ziemba received a BS in mechanical engineering from the University of Illinois —Champaign and an MBA from the University of Chicago. The Board has determined that Mr. Ziemba is "independent" under applicable Nasdaq and SEC rules. We believe that his operations, technical and project management expertise, coupled with his business sense and understanding of strategic positioning in the energy space, adds a diverse operating and downstream perspective to the Board.

- Industry Experience
- International
- Energy Evolution

Other Directors (Not Standing for Election at the PAA and PAGP Annual Meetings)

Class III Directors (terms expire in 2024):

GREG L ARMSTRONG Not Independent PAGP/PAA Director since 1998 Former Chairman and CEO

Committees:

None

Greg L. Armstrong, age 64, has served as a director of PAGP GP since 2013. He has also served as Senior Advisor to the CEO since January 1, 2020. Mr. Armstrong served as Chairman of the Board of PAGP GP from July 2013 through December 31, 2019 and as Chief Executive Officer of PAGP GP from July 2013 until his retirement from such position in October 2018. He also served as Chief Executive Officer of GP LLC from PAA's formation in 1998 until his retirement from that position in October 2018. He served as a director of PAA's general partner or former general partner from PAA's formation until November 2016 when the Board of PAGP GP assumed responsibility for PAA in addition to PAGP and Plains AAP. In addition, he was President, Chief Executive Officer and director of Plains Resources Inc. from 1992 to May 2001 and served in various roles of increasing responsibility from 1981 to 1992. Mr. Armstrong served as a director of the Federal Reserve Bank of Dallas from 2015 to 2021, retiring as Chair at the end of 2021. Mr. Armstrong also serves as a director of the Memorial Hermann Health System and NOV, Inc. Mr. Armstrong is also a member of the advisory board of the Maguire Energy Institute at the Cox School of Business at Southern Methodist University, the Baker Institute and Veriten, and is a past Chairman of the National Petroleum Council. Mr. Armstrong's experience with PAA since its formation, including as former Chairman and CEO, and his longtime involvement in the energy industry, provide the Board with invaluable insight and perspective.

Board Qualifications:

- Public Company Experience
- · Finance/Accounting
- Business Development/ Strategy/Commercial
- Legal/Governance/Government Relations
- Operations/Engineering/Construction
- Industry Experience
- International

JOHN T. RAYMOND Independent PAGP/PAA Director since 2010

Committees

Compensation (chair)

John T. Raymond, age 52, has served as a director of PAGP GP since October 2013. He served as a director of PAA's general partner from December 2010 until November 2016. Mr. Raymond is the founder and majority owner of EMG, which is the management company for a series of specialized private equity funds. EMG was founded in 2006 and focuses on investing across various facets of the

- · Public Company Experience
- Finance/Accounting
- Business Development/ Strategy/Commercial

global natural resource industry including the upstream and midstream segments of the energy complex. As of September 30, 2022, EMG had approximately \$14 billion of assets under management and approximately \$12 billion in commitments have been allocated across the energy sector since inception. From 1998 until founding EMG, Mr. Raymond held various executive leadership positions with several energy companies, including Plains Resources Inc. (the publicly traded predecessor company to Vulcan Energy), Plains Exploration and Production Company, Kinder Morgan, Inc. and Ocean Energy, Inc. From 1992 to 1998, he was a Vice President with Howard Weil Labouisse Friedrichs, Inc. Mr. Raymond has been a direct or indirect owner of PAA's general partner since 2001 and served on the board of PAA's general partner from 2001 to 2005. He serves on numerous other private company boards and currently serves on the board of NGL Energy Holdings LLC, the general partner of NGL Energy Partners, L.P., and ESM Acquisition Corp. Mr. Raymond is also cofounder and portfolio manager of EMG Advisors. Mr. Raymond received a BSM degree from the AB. Freeman School of Business at Tulane University with dual concentrations in finance and accounting and currently sits on the board of the Business School Council. He also serves as a director on the board of the American Heart Association, as a member of the MD Anderson Cancer Center Board of Visitors and is a member of YPO. The Board has determined that Mr. Raymond is "independent" under applicable Nasdag and SEC rules. We believe that Mr. Raymond's experience with investment in and management of a variety of upstream and midstream assets and operations provides a valuable resource to the Board.

- Legal/Governance/Government Relations
- Operations/Engineering/ Construction
- Industry Experience
- · Private Equity
- International
- Energy Evolution

BOBBYS. SHACKOULS

Lead Director Independent

PAGP/PAA Director since 2010

Committees:

Governance (chair)

Bobby S. Shackouls, age 72, has served as a director of PAGP GP since January 2014 and as Lead Director since January 2020. Mr. Shackouls served as Chairman of Burlington Resources Inc. from 1997 until its acquisition by ConocoPhillips in 2006, and continued to serve on the ConocoPhillips Board of Directors until his retirement in May 2011. Prior thereto, Mr. Shackouls served as President and Chief Executive Officer of Meridian Oil, Inc., a wholly owned subsidiary of Burlington Resources, from 1994 to 1995, and as President and Chief Executive Officer of Burlington Resources from 1995 until 2006. Mr. Shackouls served as a director of The Kroger Co. from 1999 until January 2021, as a director of Oasis Petroleum from 2012 until November 2020, and as a director of Quintana Energy Services from January 2019 until July 2020. He served as a director and member of the audit committee of PNGS GP LLC, the general partner of PAA Natural Gas Storage, L.P., from April 2010 through December 2013. The Board has determined that Mr. Shackouls is "independent" under applicable Nasdaq and SEC

- Public Company Experience
- · Finance/Accounting
- Business Development/ Strategy/Commercial
- Legal/Governance/Government Relations
- Operations/Engineering/ Construction
- Industry Experience
- International

rules. We believe that Mr. Shackouls' extensive experience within the energy industry offers valuable perspective and, in tandem with his long history of leadership as the CEO of a public company, make him highly qualified to serve as a member of the Board.

CHRISTOPHER M. TEMPLE

Independent
PAGP/PAA Director

since 2009 Committees:

Compensation HSES Christopher M Temple, age 55, has served as a director of PAGP GP since November 2016. He served as a director of PAA's general partner from May 2009 until November 2016. He is President of DelTex Capital LLC (a private investment firm) and serves as a Senior Advisor to Tailwind Capital. As part of his role as a Senior Advisor with Tailwind Capital, Mr. Temple serves on the board of HMT Tank, LLC and on the board of Loenbro, Inc. He also serves on the board and is chairman of the audit committee of Owl Rock Capital Corporation, Owl Rock Capital Corporation II, Owl Rock Capital Corporation III, Owl Rock Core Income Corporation, Owl Rock Technology Finance Corporation, Owl Rock Technology Fund II and Owl Rock Technology Income Fund. Mr. Temple served as the President of Vulcan Capital, the private investment group of Vulcan Inc., from May 2009 until December 2009 and as Vice President of Vulcan Capital from September 2008 to May 2009. Mr. Temple served as Chairman of Brawler Industries, LLC from September 2012 to July 2016, as a director of Clear Channel Outdoor Holdings from April 2011 through May 2017, and as a director of Charter Communications, Inc. from November 2009 through January 2011. Prior to joining Vulcan in September 2008, Mr. Temple served as a managing director at Tailwind Capital LLC from May to August 2008. Prior to joining Tailwind, Mr. Temple was a managing director at Friend Skoler & Co., Inc. from May 2005 to May 2008. From April 1996 to December 2004, Mr. Temple was a managing director at Thayer Capital Partners. Additionally, Mr. Temple was a licensed CPA serving clients in the energy sector with KPMG in Houston, Texas from 1989 to 1993. Mr. Temple holds a BBA, magna cum laude, from the University of Texas and an MBA from Harvard. The Board has determined that Mr. Temple is "independent" under applicable Nasdaq and SEC rules. Mr. Temple has a broad investment management background

Board Qualifications:

- · Public Company Experience
- Finance/Accounting
- Business Development/ Strategy/Commercial
- Legal/Governance/Government Relations
- · Industry Experience
- Private Equity
- Cybersecurity/IT

across a variety of business sectors, as well as experience in the energy sector. We believe that this background, along with the leadership

attributes indicated by his executive experience, provide an important source of insight and perspective to the Board.

Class II Directors (terms expire in 2025):

VICTOR BURK Independent

PAGP/PAA Director since 2010

Committees:

Audit (chair)

Victor Burk, age 73, has served as a director of PAGP GP since January 2014. He is a Senior Advisor for Alvarez and Marsal, a privately owned professional services firm, where he served as Managing Director from April 2009 through December 2022. From 2005 to 2009, Mr. Burk was the global energy practice leader for Spencer Stuart, a privately owned executive recruiting firm. Prior to joining Spencer Stuart, Mr. Burk served as managing partner of Deloitte & Touche's global oil and natural gas group from 2002 to 2005. He began his professional career in 1972 with Arthur Andersen and served as managing partner of Arthur Andersen's global oil and natural gas group from 1989 until 2002. Mr. Burk served on the board of directors and audit committee of EV Energy Partners, L.P. from September 2006 until June 2018. Mr. Burk served as a director and as chair of the audit committee of PNGS GP LLC, the general partner of PAA Natural Gas Storage, L.P., from April 2010 through December 2013. Mr. Burk also serves as a board member of the Sam Houston Area Council of the Boy Scouts of America. He received a BBA in Accounting from Stephen F. Austin State University, graduating with highest honors. The Board has determined that Mr. Burk is "independent" under applicable Nasdaq and SEC rules and qualifies as an "Audit Committee Financial Expert." We believe that Mr. Burk's background, spanning over 30 years of extensive public accounting and consulting experience in the energy industry, coupled with his demonstrated leadership abilities, bring valuable experience and insight

Board Qualifications:

- · Public Company Experience
- Finance/Accounting
- Business Development/ Strategy/Commercial
- Legal/Governance/Government Relations
- Industry Experience
- International

KEVIN S. MCCARTHY Independent

PAGP/PAA Director since 2020

Committees:

Governance

kevin S. McCarthy, age 63, has served as a director of PAGP GP since October 2020. He currently serves as Vice Chairman at Kayne Anderson, where he co-founded the firm's energy infrastructure securities activities, and served as CEO and Chairman of the Board of Directors for Kayne Anderson's closed-end funds from 2004 through July 2019. Prior to joining Kayne Anderson in 2004, Mr. McCarthy was global head of energy investment banking at UBS Securities LLC and held similar positions at PaineWebber Incorporated and Dean Witter Reynolds. Mr. McCarthy serves as a director of Kinetik Holdings Inc. and Chord Energy Corporation (formerly Whiting Petroleum Corporation), and previously served as a director of Range Resources Corporation, ONEOK, Inc., Emerge Energy Services LP and K-Sea Transportation Partners L.P. He also sits on the board of directors of the Gladney Fund. Mr. McCarthy earned a BA in economics and geology from Amherst College and an MBA in Finance from the Wharton School at the University of Pennsylvania. The Board has determined that Mr. McCarthy is "independent" under applicable Nasdaq and SEC rules. Mr. McCarthy's extensive investment management background and involvement in the energy sector, along with the breadth and depth of his market and industry knowledge, brings substantial experience, insight and skill to the Board.

- · Public Company Experience
- · Finance/Accounting
- Business Development/ Strategy/Commercial
- Legal/Governance/Government Relations
- Industry Experience
- Private Equity

HARRY N. PEFANIS Not Independent PAGP/PAA Director since 2017 President Committees:

None

Harry N. Pefanis, age 65, has served as a director of PAGP GP since February 2017 and as President of PAGP GP and GP LLC since March 2021. He previously served as President and Chief Commercial Officer of PAGP GP and GP LLC from January 2018 until March 2021. He served as President and Chief Operating Officer of GP LLC from PAA's formation in 1998 through December 2017, and as President and Chief Operating Officer of PAGP GP from July 2013 through December 2017. He was also a director of PAA's former general partner. In addition, he was Executive Vice President-Mdstream of Plains Resources from May 1998 to May 2001. He previously served Plains Resources as: Senior Vice President from February 1996 until May 1998; Vice President—Products Marketing from 1988 to February 1996; Manager of Products Marketing from 1987 to 1988; and Special Assistant for Corporate Planning from 1983 to 1987. Mr. Pefanis was also President of several former midstream subsidiaries of Plains Resources prior to PAA's formation. Mr. Pefanis served as a director of Oasis Mdstream Partners, L.P. from July 2018 until February 2022. He is also a director of the Memorial Hermann Foundation and a trustee of the University of Oklahoma Foundation. Mr. Pefanis's involvement with PAA since its formation and his considerable operational, commercial, accounting and financial experience brings important and

valuable skills to the Board.

Board Qualifications:

- Public Company Experience
- Finance/Accounting
- Business Development/ Strategy/Commercial
- Legal/Governance/Government Relations
- Operations/Engineering/ Construction
- Industry Experience
- International

GARY R. PETERSEN

Independent PAGP/PAA Director since 2001

Committees:

Compensation Governance Gary R. Petersen, age 76, has served as a director of PAGP GP since November 2016. He served as a director of PAA's general partner from June 2001 until November 2016. Mr. Petersen is a Managing Partner of EnCap. an investment management firm which he cofounded in 1988. He also served as a director of EV Energy Partners, L.P. from September 2006 until June 2018. He had previously served as Senior Vice President and Manager of the Corporate Finance Division of the Energy Banking Group for RepublicBank Corporation. Prior to his position at RepublicBank, he was Executive Vice President and a member of the Board of Directors of Nicklos Oil & Gas Company from 1979 to 1984. He served from 1970 to 1971 in the U.S. Army as a First Lieutenant in the Finance Corps and as an Army Officer in the Army Security Agency. He is a member of the Independent Petroleum Association of America, the Houston Producers Forum and the Petroleum Club of Houston. Mr. Petersen is a director of the Memorial Hermann Health System and the Houston Museum of Natural Science. He also sits on the board of trustees of The Council on Recovery. Mr. Petersen holds BBA and MBA degrees in finance from Texas Tech University. The Board has determined that Mr. Petersen is "independent" under applicable Nasdaq and SEC rules. Mr. Petersen has been involved in the energy sector for over 35 years, garnering extensive knowledge of the energy sectors' various cycles, as well as the current market and industry knowledge that comes with management of

- · Public Company Experience
- Finance/Accounting
- Business Development/ Strategy/Commercial
- Legal/Governance/Government Relations
- Industry Experience
- Private Equity
- International

approximately \$18 billion of energy-related investments. In tandem with the leadership q evidenced by his executive background, we be that Mr. Petersen brings numerous valuable attributes to the Board.	
--	--

EXECUTIVE OFFICERS

The following table sets forth certain information with respect to our executive officers (for purposes of Item 401(b) of Regulation S-K) as of the date of this proxy statement. Executive officers are appointed by the Board. There is no family relationship between any executive officer and director.

Name	Age (as of 3/27/23)	Position
Willie Chiang*	62	Chairman of the Board and Chief Executive Officer
Harry N. Pefanis*	65	President and Director
Al Swanson	59	Executive Vice President and Chief Financial Officer
Richard K. McGee	62	Executive Vice President, General Counsel and Secretary
Chris R. Chandler	51	Executive Vice President and Chief Operating Officer
Jeremy L. Goebel	45	Executive Vice President and Chief Commercial Officer
Chris Herbold	50	Senior Vice President, Finance and Chief Accounting Officer

Biographical information for Messrs. Chiang and Pefanis is located under Proposal 1 — Election of Class I Directors.

Al Swanson has served as Executive Vice President and Chief Financial Officer of GP LLC since February 2011. He previously served as Senior Vice President and Chief Financial Officer from November 2008 through February 2011, as Senior Vice President — Finance from August 2008 until November 2008 and as Senior Vice President — Finance and Treasurer from August 2007 until August 2008. He served as Vice President — Finance and Treasurer from August 2005 to August 2007, as Vice President and Treasurer from February 2004 to August 2005 and as Treasurer from May 2001 to February 2004. In addition, he held finance related positions at Plains Resources including Treasurer from February 2001 to May 2001 and Director of Treasury from November 2000 to February 2001. Prior to joining Plains Resources, he served as Treasurer of Santa Fe Snyder Corporation from 1999 to October 2000 and in various capacities at Snyder Oil Corporation including Director of Corporate Finance from 1998, Controller — SOCO Offshore, Inc. from 1997, and Accounting Manager from 1992. Mr. Swanson began his career with Apache Corporation in 1986 serving in internal audit and accounting. Mr. Swanson also serves as Executive Vice President and Chief Financial Officer of PAGP GP.

Richard K. McGee has served as Executive Vice President, General Counsel and Secretary of GP LLC since February 2013. He served as Vice President, General Counsel and Secretary from March 2012 until February 2013 and served as Vice President and Deputy General Counsel from August 2011 through March 2012. He also served as Vice President —Legal and Business Development of PAA's natural gas storage business from September 2009 through March 2012. From January 1999 to July 2009, he was employed by Duke Energy, serving as President of Duke Energy International from October 2001 through July 2009 and serving as general counsel of Duke Energy Services from January 1999 through September 2001. He previously spent 12 years at Vinson & Elkins L.L.P., where he was a partner with a focus on acquisitions, divestitures and development work for various clients in the energy industry. Mr. McGee also serves as Executive Vice President, General Counsel and Secretary of PAGP GP.

Chris R. Chandler has served as Executive Vice President and Chief Operating Officer of GP LLC since March 2019. He served as Senior Vice President — Strategic Planning and Acquisitions since joining Plains in May 2018 until March 2019. Mr. Chandler has more than 25 years of energy industry experience. Prior to joining Plains, he served in a number of leadership roles at Phillips 66, most recently as General Manager — Corporate Strategy, and previously as General Manager — Midstream Commercial and Business Development, as well as numerous leadership roles in refining. Mr. Chandler also serves as Executive Vice President and Chief Operating Officer of PAGP GP.

Jeremy L. Goebel has served as Executive Vice President and Chief Commercial Officer since March 2021. He previously served as Executive Vice President — Commercial of GP LLC from

March 2019 until March 2021, as Senior Group Vice President — Commercial from May 2018 to March 2019, as Senior Vice President — Acquisitions and Strategic Planning from April 2017 until May 2018, as Vice President — Acquisitions and Strategic Planning from July 2015 until April 2017, as Assistant Vice President — Lease Supply from July 2014 until July 2015, and as Managing Director — Acquisitions and Strategic Planning from January 2013 until July 2014. Prior to joining Plains in 2013, he was employed by Simmons & Company International. Mr. Goebel has over 20 years of energy and investment banking experience. Mr. Goebel also serves as Executive Vice President and Chief Commercial Officer of PAGP GP.

Chris Herbold has served as Senior Vice President, Finance and Chief Accounting Officer of GP LLC since August 2021, and served as Senior Vice President and Chief Accounting Officer of GP LLC from August 2018 until August 2021. He served as Vice President — Accounting and Chief Accounting Officer from August 2010 until August 2018. He served as Controller of PAA from 2008 until August 2010. He previously served as Director of Operational Accounting from 2006 to 2008, Director of Financial Reporting and Accounting from 2003 to 2006 and Manager of SEC and Financial Reporting from 2002 to 2003. Prior to joining PAA in April 2002, Mr. Herbold spent seven years working for the accounting firm Arthur Andersen LLP. Mr. Herbold also serves as Senior Vice President, Finance and Chief Accounting Officer of PAGP GP.

EXECUTIVE COMPENSATION

Compensation Committee Report

The Compensation Committee reviews and makes recommendations to the Board regarding the compensation for our executive officers and directors. In fulfilling its oversight responsibilities, the Compensation Committee reviewed and discussed the following Compensation Discussion and Analysis (sometimes referred to as "CD&A") with management and, based on such review and discussion, has recommended to the Board that the Compensation Discussion and Analysis be included in this proxy statement.

John T. Raymond, *Chair* Gary R. Petersen Christopher M. Temple

Compensation Discussion and Analysis*

For 2022, our Named Executive Officers (sometimes referred to as "NEOs") include our CEO, our President, our CFO, and the three most highly compensated executive officers (other than our CEO and CFO). Our NEOs for 2022 include the following individuals:

Named Executive Officer	Title
Willie Chiang	Chairman and Chief Executive Officer
Harry Pefanis	President
Al Swanson	EVP and Chief Financial Officer
Richard McGee	EVP, General Counsel and Secretary
Chris Chandler	EVP and Chief Operating Officer
Jeremy Goebel	EVP and Chief Commercial Officer

2022 Executive Compensation Highlights

The discussion set forth below in this Compensation Discussion and Analysis describes our current approach to executive compensation and elaborates upon the various actions taken and adjustments made with respect to our executive compensation program. Highlights for 2022 include the following:

- Continued Investor Engagement: During 2022, we continued our practice of engaging with our
 unitholders regarding key executive compensation issues and incorporating their feedback into the
 decisions we make. For example, with respect to key actions taken during 2022 regarding
 adjustments to the annual compensation elements for our NEOs and certain long term incentive
 plan matters, we incorporated feedback received from our investors during our 2021 engagement
 effort (for more information, see sections below titled "Shareholder Engagement," "2022
 Independent Benchmark Study of Executive Compensation" and "Adjustment of Certain PrePandemic Long Term Incentive Awards").
- Adjustments to Annual Compensation Elements: In order to enhance retention and the
 competitive positioning of our NEO compensation relative to peers, and taking updated benchmark
 studies and individual situations into account, base salaries and other compensation elements for
 our NEOs were adjusted in February 2022. The goal of these adjustments was to enhance our

Our Named Executive Officers are employed by GP LLC and spend the substantial majority of their time managing the business of PAA, which benefits us as PAA's performance will determine our success. We do not have operations that are separate from PAA and we do not separately compensate our Named Executive Officers for any services provided to us. As a result, this CD&A describes the compensation of our Named Executive Officers as it relates to their services performed on behalf of PAA.

- competitiveness with respect to compensation and achieve what we believe are appropriate total compensation levels based on updated benchmark studies.
- Annual Bonus: Due to above-target financial and safety/environmental performance in 2022, NEO bonuses paid out above target, with our CEO earning a bonus at 180% of target and our other NEOs earning bonuses at 184% of target on average.
- Long-Term Incentive Matters: We granted equity incentives to our NEOs, 50% in the form of time-based units and 50% in the form of performance-based units that can be earned based upon TSR and DCF results over a cumulative three-year performance period. In addition, after considerable and careful consultation with our unitholders as a part of our investor engagement effort during 2021, we adjusted the performance metric under two special long-term incentive/retention grants that were issued prior to the COVID-19 pandemic to our COO and CCO.
 See "Adjustment of Certain Pre-Pandemic Long Term Incentive Awards" for more details.

Executive Compensation General Philosophy and Approach

Our executive compensation philosophy emphasizes pay for performance, at both an individual and entity level, and places a significant portion of each Named Executive Officer's compensation at risk. We believe this approach aligns the interests of our executive officers with the interests of our equity holders and at the same time allows us to attract, motivate and retain key executives. The table below highlights some of the key features of our executive compensation program:

	What We Do		What We Don't Do
1	We emphasize pay for performance	×	No guaranteed bonuses
1	Our compensation program is structured to	×	No excise tax gross ups
	emphasize variable, at-risk compensation (over 80% of target NEO compensation is at risk)	×	Directors and officers are prohibited from hedging or pledging company securities
1	Our annual bonus program is 100%	×	Our equity plan prohibits backdating or repricing of options
	performance based with payout based on a formulaic framework	×	No significant perquisites for our executive officers
1	50% of NEO long-term equity incentives are performance based, requiring performance over a multi-year period	×	No single-trigger change in control protections in our long-term incentive plan grants
1	Compensation program design mitigates against excessive risk taking		
1	Independent compensation consultant		
1	Regular investor engagement on compensation and other matters		
1	Equity Ownership Guidelines for executive officers and directors		
1	Clawback Policy that applies to performance based cash and equity compensation		

Shareholder Engagement

At our last annual meeting, over 98% of our voting equity holders approved our executive compensation program. Although this "say on pay" vote is advisory and non-binding, our Compensation Committee and Board value the opinions of our unitholders and carefully consider the results of "say on pay" votes and direct feedback received from investors, among a variety of other factors, when making future compensation decisions for our Named Executive Officers.

98% Say on Pay Support in 2022

Our investor relations team and members of our senior management team regularly meet with investors and other stakeholders to seek input and feedback on a wide range of topics, including executive compensation. On an annual basis, as part of our ongoing investor outreach and engagement process, we actively solicit feedback from investors regarding our executive compensation programs and other important matters, including our evolving governance practices and sustainability efforts. In connection with this process during 2022, we reached out to 21 of our largest unaffiliated investors representing, as of December 31, 2022, approximately 37% of our outstanding voting equity (excluding executive officers and Directors who collectively hold approximately 10% of our outstanding voting equity). Members of our executive and investor relations teams ultimately held individual meetings with 15 unaffiliated investors representing approximately 29% of our outstanding voting equity.

The series of engagement meetings we held during 2021 and 2022 are a good example of what we refer to as the "feedback loop" that we have developed with our

investors regarding our executive compensation program. During our 2021 engagement meetings, we previewed and sought advance feedback from our investors on two key areas of focus at that time for our Compensation Committee, namely:

Outreach to 21 Largest Shareholders in 2022

- the need to make adjustments to our NEOs' annual compensation elements to achieve or maintain competitive compensation levels given that such pay had not been adjusted for several years, and
- (ii) the need to identify the most "investor friendly" way to restore an appropriate level of incentive and retentive value to the performance-based portion of certain special, long-term (seven year) equity grants issued to certain NEOs prior to the COVID-19 pandemic (the "Special Pre-Pandemic Grants").

The Compensation Committee focused on the Special Pre-Pandemic Grants because the performance metrics for such grants were based on pre-pandemic forecasts and had been rendered effectively unachievable as a result of the impact of the pandemic on the midstream industry generally and Plains' business specifically. Taking into account the feedback received from our investors on both of these topics during our 2021 engagement meetings, in early 2022, the Compensation Committee recommended, and the Board approved:

- adjustments to our NEOs' 2022 target annual compensation opportunities, as further described herein, based on an updated benchmark compensation study prepared by Meridian, targeting more appropriately competitive compensation, including 50th percentile compensation for the CEO, and
- (ii) changing the performance metric under the Special Pre-Pandemic Grants issued in 2019 to the COO and CCO to a total shareholder return ("TSR") metric with a payout structure capped at 100% (See "Adjustment of Certain Pre-Pandemic Long-Term Incentive Awards" for more information).

To complete the "feedback loop" on these issues, during our 2022 engagement meetings, we reported back to our investors on the specific actions that had been taken by the Compensation

Committee with respect to each issue, recapping for them the prior discussions we had, the rationale for the changes, and the manner in which their feedback had been incorporated. As we strive for continuous improvement, we believe that receiving and incorporating investor feedback into our decision-making process through this "feedback loop" is critical.

Overall, the design of our 2022 executive compensation program did not materially change relative to 2021, other than market-based adjustments to elements of NEO compensation. Investor feedback gathered during 2022 was supportive of our 2022 program and of the changes implemented in response to feedback gathered during our 2019 – 2021 investor outreach effort. The Compensation Committee and our management team are constantly reviewing the design of our programs to ensure that they remain aligned with investor interests and evolving best practices. We will continue to seek direct input from our investors as part of that process. The table below summarizes the key feedback we have received from our investors over the past several years and the changes we made to our executive compensation program in response to such feedback and related considerations:

eléments for our executive officers to maintain competitive pay as long as adjustments are based on appropriate compensation benchmark studies. Beginning in vestor la DCF/CUE performance metric in long-term equity incentive awards did not require performance units ou position in passed on the compensation of the Special Pre-Pandemic Grants, (i) general understanding of and appreciation for the need to restore an appropriate level of retentive and incentive value to such awards, coupled with (ii) a strong preference for doing so in a manner that aligns the interests of the recipients with investor interests going forward and does not allow the recipients to "claw-back" or recover value degradation equivalent to that experienced by unitholders during the period between the original grant date and the date of any changes. eléments for our executive officers for first time in several years in order to improve competitive positioning relative to peers; adjustments were based on benchmark study prepared by compensation Committee's independent consultant, Meridian. Compensation Committee adjustments on a more frequent basis (i.e., annually or biennially) in order to avoid "lumpy" changes associated with less frequent adjustments on a more frequent basis (i.e., annually or biennially) in order to avoid "lumpy" changes associated with less frequent adjustments on a more frequent basis (i.e., annually or biennially) in order to avoid "lumpy" changes associated with less frequent adjustments on a more frequent basis (i.e., annually or biennially) in order to avoid "lumpy" changes associated with less frequent adjustments on a more frequent basis (i.e., annually) or biennially) in order to avoid "lumpy" changes associated with less frequent adjustments. With respect to the issue of the loss of retentive allow considering adjustments on a more frequent basis (i.e., annually or biennially) in order to avoid "lumpy" changes associated with less frequent adjustments. With respect to the issue of the loss of retentive and c	What We Heard	What We Did
and incentive value of the performance portion of the Special Pre-Pandemic Grants, (i) general understanding of and appreciation for the need to restore an appropriate level of retentive and incentive value to such awards, coupled with (ii) a strong preference for doing so in a manner that aligns the interests of the recipients with investor interests going forward and does not allow the recipients to "claw-back" or recover value degradation equivalent to that experienced by unitholders during the period between the original grant date and the date of any changes. Investor feedback into account, the Board and Compensation Committee changed the performance metric under the Special Pre-Pandemic Grants issued in 2019 to the COO and CCO to a TSR metric with a payout structure that caps the maximum potential payout at 100% of the number of performance units that could have been earned under the original grants. The Board and Compensation Committee changed the performance units in the coop and CCO to a TSR metric with a payout structure that caps the maximum potential payout at 100% of the number of performance units that could have been earned under the original grants. The Board and Compensation Committee changed the performance units that could have been earned under the original grants. The Board and Compensation Committee changed the performance units that could have been earned under the original grants. The Board and Compensation Committee regarded this approach as the best way to restore an appropriate level of incentive and retentive value while ensuring investor alignment going forward and making sure that the value of any performance units earned would reflect the same value degradation experienced by unitholders since the original grant date. (See "Adjustment of Certain Pre-Pandemic Long-Term Incentive Awards" for more information). Nevertheless, no changes were made to the 2018 CEO promotion award in 2022, which was consistent with the desires of our CEO. English the performance units that could compe	compensation elements for executive officers to maintain competitive pay as long as adjustments are based on appropriate compensation	several years in order to improve competitive positioning relative to peers; adjustments were based on benchmark study prepared by Compensation Committee's independent consultant, Meridian. Compensation Committee also indicated it would consider adjustments on a more frequent basis (i.e., annually or biennially) in order to avoid "lumpy" changes associated with
long-term equity incentive awards did not require performance throughout the three-year vesting metric in our long-term equity incentive awards requires performance over a full 12-quarter period	and incentive value of the performance portion of the Special Pre-Pandemic Grants, (i) general understanding of and appreciation for the need to restore an appropriate level of retentive and incentive value to such awards, coupled with (ii) a strong preference for doing so in a manner that aligns the interests of the recipients with investor interests going forward and does not allow the recipients to "claw-back" or recover value degradation equivalent to that experienced by unitholders during the period between the original	After carefully considering alternatives and taking investor feedback into account, the Board and Compensation Committee changed the performance metric under the Special Pre-Pandemic Grants issued in 2019 to the COO and CCO to a TSR metric with a payout structure that caps the maximum potential payout at 100% of the number of performance units that could have been earned under the original grants. The Board and Compensation Committee regarded this approach as the best way to restore an appropriate level of incentive and retentive value while ensuring investor alignment going forward and making sure that the value of any performance units earned would reflect the same value degradation experienced by unitholders since the original grant date. (See "Adjustment of Certain Pre-Pandemic Long-Term Incentive Awards" for more information). Nevertheless, no changes were made to the 2018 CEO promotion award in 2022, which was
performance throughout the three-year vesting requires performance over a full 12-quarter period		
period and allowed too long of a period (4 years) to see any trailing 4-quarter period, and the performance period is three years vs. four years.	performance throughout the three-year vesting period and allowed too long of a period (4 years) to	requires performance over a full 12-quarter period vs. any trailing 4-quarter period, and the

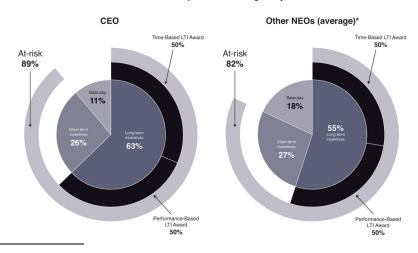
What We Heard	What We Did
Concern that DCF/CUE performance metric in long-term equity incentive awards could incentivize management to inappropriately increase leverage to meet targets.	Beginning in 2020, our long-term equity incentive awards include a leverage modifier to mitigate this concern. Payout on cumulative three-year DCF/CUE performance metric in the 2020 and 2021 awards is subject to increase or decrease based on comparison of leverage ratio at end of three-year measurement period to the target leverage ratio established at time of grant. Payout on the DCF/CUE performance metric in the 2022 awards is subject to decrease if our leverage ratio (as defined in the LTIP grant agreements) at the end of the three-year measurement period exceeds 3.5x.
Investor desire for use of a relative, returns-based performance metric in our equity incentive program.	Beginning in 2020 and continuing since then, our regular annual long-term equity incentive awards have included a relative TSR metric with an absolute TSR modifier.

Our Commitment to Pay for Performance

Our executive compensation philosophy is focused on a long-term pay for performance culture designed to attract and retain key management talent in a competitive industry and market. Our program combines relatively low base pay (as a percentage of total rewards) with higher variable, at-risk compensation opportunities based on objective and transparent performance requirements. As demonstrated in the graphic below, in 2022, at target, approximately 89% of our CEO's compensation and approximately 82% of our other NEOs' compensation consisted of at-risk compensation.

Majority of NEO Pay At-Risk and Performance-Based





^{*} The "Other NEOs" graphic excludes Mr. Pefanis. Mr. Pefanis is a co-founder and substantial equity owner and for the last several years has requested to not participate in the long-term incentive program, which results in an at-risk compensation percentage for Mr. Pefanis of 67%.

At-risk compensation is typically tied to the achievement of one or more performance metrics that measure value creation over both the near and longer term, as well as service period requirements. The primary short-term financial metrics are annual earnings and cash flow levels as represented by Adjusted EBITDA¹ attributable to PAA and distributable cash flow ("DCF") per common unit equivalent ("CUE"). The primary long-term performance measures included in our equity incentive grants are DCF per CUE over a 3-year period (with a leverage modifier) and relative TSR over a 3-year period. We believe our short-and long-term performance metrics are consistent with our overall financial strategy of reducing our leverage and generating attractive shareholder returns.

We believe our pay-for-performance approach aligns the interests of our executive officers with the interests of our equity holders. We also believe that our pay-for-performance approach helps us achieve the overall objectives of our executive compensation program, which are to:

- attract and retain individuals with the background and skills necessary to successfully execute
 our business model in a demanding environment;
- pay for performance by tying more than a majority of NEO pay (58% for the CEO and 55% on average for the other NEOs) to achievement of near-term and long-term goals that drive long-term growth in unitholder value; and
- directly align our NEOs with our unitholders through the use of equity incentives and encouragement of long-term unit ownership.

Compensation Elements and Objectives

We use three primary elements of compensation in combination with competitive benefits to achieve our executive compensation program objectives — salary, annual cash incentive awards and long-term equity incentive awards. Our mix of compensation elements is designed to reinforce near-term and long-term business and strategic objectives, recognize and reward performance, motivate long-term value creation and align the interests of our executives with those of our equity holders. The following table sets forth the key elements of our 2022 executive compensation program:

What We Pay	Why We Pay It	Key Features
Base Salary	Attract and retain high- performing executives by providing a secure and appropriate level of base pay	Foundational element of our compensation program; short-term and long-term incentive compensation components are based on a percentage of base salary
		Subject to adjustment periodically; smallest component of NEO compensation
Annual Cash Incentive Awards	Motivate and reward near-term performance and retention	100% performance based Encourages achievement of objective and transparent annual business, ESG and individual goals established at beginning of year
		Payout based on formulaic framework

Earnings before interest, taxes, depreciation and amortization (including our proportionate share of depreciation and amortization, including write-downs related to canceled projects and impairments, of unconsolidated entities), gains and losses on asset sales and asset impairments, goodwill impairment losses and gains or losses on and impairments of investments in unconsolidated entities, adjusted for certain selected items impacting comparability.

What We Pay	Why We Pay It	Key Features
Long-Term Equity Incentive Awards	Motivate and reward long-term performance and retention and	Long-term equity incentives are 50% performance based and 50% time based
	create additional alignment with investors	Performance-based awards earned based upon performance over cumulative three- year period
		Performance metrics include relative TSR with negative TSR modifier, and DCF/CUE with leverage modifier (potential downward adjustment only)
		Distribution Equivalent Rights ("DERs") associated with long-term equity awards provide additional potential motivation and alignment
Employee Benefits	Attract and retain talent	Customary health and welfare benefits for all U.S. employees, including 401(k) Plan
		No defined benefit or pension plans
		No significant perquisites

2022 Independent Benchmark Study of Executive Compensation

With respect to our 2022 executive compensation program, our Compensation Committee engaged Meridian to provide independent counsel, including a benchmarking review of our executive officer compensation. In connection with its engagement of Meridian, the Compensation Committee evaluated and confirmed Meridian's independence relative to existing PAA or PAGP relationships or potential conflicts, in line with Nasdaq requirements.

Business consolidation and unique operating models create some challenges in identifying directly comparable peer companies. Accordingly, we take a broad view of comparability to include organizations that are similar to ours and that we believe we compete with for attracting and retaining executive talent. Our compensation benchmarking peer group for 2022 included 11 companies across a wide range of revenues, asset values and enterprise values that are primarily engaged in the midstream business in the United States (the entities in the benchmarking peer group are listed in the table below).

Meridian utilized publicly available information to analyze compensation practices of the companies in the benchmarking peer group, including how pay is divided among long-term incentives, annual incentives, base pay and other forms of compensation. Meridian also compared the amount and structure of compensation for our executive officers to the benchmarking peer group. Meridian's benchmark study was first completed and presented to the Compensation Committee in August 2021 and subsequently discussed and reviewed by the Compensation Committee in December 2021 and February 2022.

The Compensation Committee also considered similar information from a broader sample of companies in the energy sector, including upstream, refining and regulated utilities, although the benchmarking peer group listed in the table below served as the primary source of external comparative information.

The results of Meridian's study validated our view that our 2021 NEO base salary and long-term incentive target levels were significantly lower than the median of our peer group and that each component of our CEO's 2021 compensation was at or significantly below median, with total CEO compensation falling at approximately the 25th percentile.

In response to these study results and considering individual situations and investor feedback, the Compensation Committee recommended, and the Board approved, increases to NEO base salaries and adjustments to other elements of our executive compensation program in February 2022. In

August 2022, the Compensation Committee had Meridian prepare an updated executive compensation benchmark study. As confirmed by Meridian's August 2022 benchmark study, the 2022 NEO compensation adjustments resulted in the following:

- · Total target compensation for all NEOs on average falls within the middle range of our peers; and
- · Total target compensation for the CEO ranks slightly below median relative to peers.

For a portion (25%) of the long-term incentive awards granted to our executive officers in 2022, we included relative TSR as a performance metric for the three-year performance period ending June 30, 2025. The entities in our 2022 compensation benchmarking peer group and the entities and indices in our TSR Comparator Peer Group for the 2022 long-term incentive awards include the following:

Entity/Index Name (Ticker)	2022 Compensation Benchmarking Peer Group	2022 TSR Comparator Peer Group
Energy Transfer LP (ET)	/	✓ /
Enterprise Products Partners LP (EPD)	/	✓ /
Kinder Morgan Inc. (KMI)	/	✓ /
The Williams Companies Inc. (WMB)	/	✓ /
MPLX LP (MPLX)	/	✓ /
ONEOK Inc. (OKE)	/	✓ /
Targa Resources Corp. (TRGP)	/	✓
Magellan Midstream Partners LP (MMP)	/	✓ /
Western Midstream Partners LP (WES)	/	✓ /
EnLink Midstream LLC (ENLC)	1	✓
Equitrans Midstream Corporation (ETRN)	/	
Crestwood Equity Partners LP (CEQP)		✓
DCP Midstream LP (DCP)		✓
Holly Energy Partners LP (HEP)		✓
NuStar Energy LP (NS)		/
S&P 500 Index (SPX)		/
Alerian Midstream Energy Index (AMNA)		1

Additional Information Regarding Compensation Practices and Processes

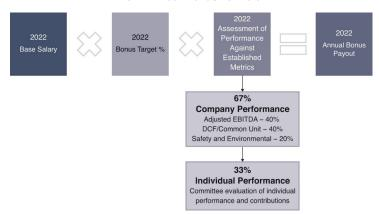
Set forth below is additional information regarding our compensation practices and processes as they relate to the elements of our compensation program:

Base Salary. Historically, we have not made regular annual adjustments to the base salaries of our Named Executive Officers (prior to 2022, the most recent across the board adjustments were made in 2017), but we have made salary adjustments in connection with promotions or the assumption of increased responsibilities. In order to enhance retention and our competitive positioning relative to peers, and taking individual situations into account, base salaries were increased in 2022.

Annual Cash Incentive Awards. Annual cash incentive awards (or bonuses) are determined within a formulaic framework that includes an annual bonus target for each Named Executive Officer, expressed as a percentage of base salary, and the determination of an actual payout as a percentage of such target amount based on company performance relative to specific goals, and individual contributions. Annual company goals typically include financial, safety, environmental and other specified goals, and each goal, as well as the individual performance component, is assigned a weighting or percentage share of the total payout opportunity. Annual goals and objectives, as well as weightings and potential payout ranges (expressed as a percentage of target) are established at the beginning of each year and

are discussed and reviewed with the Board in conjunction with the review and approval of our annual plan. Payout percentages relative to achievement of specified goals may range from 0-200% of an individual's target opportunity. The final amounts that are paid may be adjusted by the Compensation Committee and the Board based on factors it deems relevant. Such adjustments may be positive or negative depending on the circumstances.

2022 Annual Bonus Formula



At the end of each year, the CEO assesses the Company's performance relative to goals and objectives established at the beginning of the year. The CEO's written analysis of our performance examines accomplishments and shortfalls relative to established goals and objectives and also assesses overall performance against opportunities and challenges, taking into account controllable and non-controllable factors encountered during the year. The CEO also assesses the individual performance and contributions of each NEO (other than himself) towards the satisfaction of the various goals and objectives established at the beginning of the year. The CEO submits his report and the supporting detail to the Compensation Committee and Board for review and comment. Based on the conclusions set forth in the annual performance assessment, the CEO submits the results of the formulaic bonus calculations along with any recommendations for adjustments to the Compensation Committee for all Named Executive Officers other than himself. In connection with his assessment of Company and individual performance, the CEO also considers various factors, including:

- whether or not we achieved the goals established for the year and any notable shortfalls relative to expectations;
- the level of difficulty associated with achieving such objectives based on the opportunities and challenges encountered during the year;
- current year operating and financial performance relative to both public guidance and prior year's performance;
- significant transactions or accomplishments for the period not included in the goals for the year,
- · our relative prospects at the end of the year with respect to future growth and performance; and
- our equity price performance and returns during the year and our positioning at the end of the year with respect to our targeted leverage metrics and credit profile.

The Compensation Committee may adjust the CEO's recommendations upward or downward in its discretion. The Compensation Committee's recommendations are then submitted to the Board for final review and approval.

As noted above, the CEO does not make a recommendation with respect to his own bonus. The Compensation Committee assesses the CEO's performance and contributions toward meeting the

goals and objectives established at the beginning of the year, and then recommends to the Board a total bonus payout for the CEO that it believes to be commensurate with such performance and contributions.

Long-Term Incentive Awards. We use performance and time-based phantom unit grants issued under our Long-Term Incentive Plans to incentivize and retain our executive officers and encourage and reward timely achievement of targeted metrics designed to align the long-term interests of the Named Executive Officers with those of our unitholders.

2022 Annual LTIP Award; Determination of Units for Annual Grants



NEOs are eligible to receive an annual grant of phantom units based on a formula tied to salary and PAA's unit price. The size of the annual grant for a specified individual is based on a designated target percentage of their base salary that takes into account their expected contribution in respect of longer term performance objectives.

Annual equity grants typically require minimum service periods of three years in order to encourage long-term retention. A phantom unit grant provides the holder with the right to receive, upon the satisfaction of vesting criteria specified in the grant, a PAA common unit (or cash equivalent). We do not use options as a form of incentive compensation. Terms of phantom unit grants may vary, but generally phantom units vest upon the later of achievement of designated performance thresholds and continued employment for a full three-year period. Phantom unit grants for the Named Executive Officers typically include DERs, and for awards granted in 2022, DERs on the performance-based portion of such awards will accrue from the grant date and be payable only if and to the extent the underlying phantom units vest at the end of the three-year performance period. DERs on the time-based portion of such awards accrue for the first year following the grant date, with such accrued amount being paid out on the first anniversary of the grant date, and then are paid on a quarterly basis thereafter.

2022 Performance Overview and Specific Application of Compensation Elements in 2022

At the beginning of 2022, we established key quantitative financial, safety and environmental objectives, along with several qualitative goals. These objectives and goals are summarized in the table below.

2022 Performance Objectives and Results (all figures rounded)									
Quantitative Goals									
Metrics	2022 Goals	2022 Results							
Adjusted EBITDA attributable to PAA ⁽¹⁾	\$2.2 billion	\$2.510 billion							
Implied DCF per common unit and CUE ⁽¹⁾	\$2.00	\$2.26							
Safety and Environmental	20% improvement in certain safety and environmental metrics over 2020 results	~18% reduction in recordable injuries ~35% decrease in number of federally reportable releases							

Qualitative Goals

- Financial: strengthen financial positioning and flexibility; complete asset sales of \$150 million; achieve a total debt to Adjusted EBITDA ratio of 4.25x or lower by year end; deliver \$678 million of free cash flow after distributions (excluding proceeds from asset sales); and return up to 25% of free cash flow after distributions to unitholders.
- Investment: maintain capital discipline by limiting capital expenditures to no more than \$275 million; advance key projects, including emerging energy opportunities, that will support future growth and returns; and optimize existing assets.
- Operations and Management: advance and complete key programs and initiatives, including
 convergence efforts, designed to improve the efficiency and scalability of our operations and
 accounting processes and information systems; progress sustainability goals; and advance key
 initiatives related to talent development/management, diversity and inclusion, succession planning,
 employee wellness and performance management.
 - (1) Adjusted EBITDA attributable to PAA and Implied DCF are non-GAAP financial measures. Information regarding these non-GAAP financial measures, including a reconciliation to the most directly comparable GAAP measures, is included under the caption "Non-GAAP Financial Measures" beginning on page 72 of PAA's Annual Report on Form 10-K for the year ended December 31, 2022 as filed with the SEC.

Set forth below are some highlights regarding our 2022 performance relative to our goals and objectives for the year:

- With respect to Adjusted EBITDA attributable to PAA, we exceeded our goal by 14% driven primarily by volume growth, higher commodity prices and operating performance.
- In addition to the results set forth in the table above, we also reported Free Cash Flow after Distributions of approximately \$828 million (vs. our goal for the year of \$678 million).
- We reduced our debt by \$774 million and returned approximately \$658 million to common equity
 holders via distributions and unit repurchases. We exited the year with a leverage ratio of 3.7x,
 achieving the low end of our target range approximately one year earlier than originally planned.
 We also ended the year with approximately \$3.0 billion of committed liquidity.
- With respect to our stated goals regarding safety and environmental metrics, we achieved a 35% reduction in federally reportable releases and an 18% reduction in safety-related total recordable injury rate, in each case relative to 2020 results. Notably, over the last six years, we have reduced our federally reportable releases by 74% and our total recordable injuries by 78%.

In developing his annual bonus compensation recommendations, our CEO primarily considered the quantitative factors and context described above. Other factors noted by our CEO as being relevant to his assessment of our 2022 performance included the following:

 We substantially completed the integration of the legacy Oryx assets in connection with the October 2021 formation of the Plains Oryx Permian JV ("POP JV");

- We added additional dedicated acres to the POP JV and captured additional tariff volumes vs. plan, with a meaningful increase in long-haul volumes;
- We announced a multi-year capital allocation framework that prioritizes the generation of Free Cash Flow, continued improvement of financial flexibility, and increasing returns of capital to equity holders:
- We acquired additional interests in the Cactus II and Advantage pipelines;
- We advanced several debottlenecking projects at our NGL facilities designed to improve efficiencies:
- We signed agreements to sell our minority interest in the Keyera Ft. Sask JV (this transaction closed in February 2023);
- We restructured our Empress Joint Venture, which will allow us to improve operating efficiency at our Empress straddle plants;
- We completed the convergence of our U.S. and Canada Operations Management System; and
- We advanced several emerging energy projects and continued to make meaningful progress on our
 efforts to plan for the future and continue to improve effectiveness and efficiency in a variety of
 areas, including employee development and succession planning, internal systems and
 processes, safety, integrity, environmental stewardship and sustainability.

2022 Compensation Elements

For 2022, the elements of compensation were applied as described below.

Base Salary. In February 2022, the Compensation Committee recommended, and the Board approved, increases to the base salaries of our Named Executive Officers to maintain competitive pay levels and retain talent. These were the first base salary adjustments since 2017 (other than adjustments in connection with promotions or the assumption of increased responsibility). Following the February 2022 increases, the annual base salaries for the NEOs were as follows:

Named Executive Officer	Annual Base Salary
Willie Chiang	\$800,000
Harry Pefanis	\$ 600,000
Al Swanson	\$ 550,000
Richard McGee	\$ 550,000
Chris Chandler	\$ 600,000
Jeremy Goebel	\$ 600,000

Annual Cash Incentive Awards. Annual bonus targets, expressed as a percentage of base salary, were also adjusted in February 2022. Following the February 2022 adjustments, annual bonus targets for the Named Executive Officers, expressed as a percentage of base salary, were as follows:

Named Executive Officer	Annual Bonus Target (as a Percentage of Base Salary)
Willie Chiang	250%
Harry Pefanis	200%
Al Swanson	150%
Richard McGee	150%
Chris Chandler	150%
Jeremy Goebel	150%

The goals (and weightings) for 2022 cash incentive awards established at the beginning of the year were company performance (67% overall weighting allocated among Adjusted EBITDA attributable to PAA (40%), DCF per common unit and CUE (40%) and safety/environmental (20%)) and individual performance (33% weighting). The minimum and maximum payout levels of 0% and 200%, respectively, for Adjusted EBITDA attributable to PAA and DCF per common unit and CUE were set at 92.5% and 110%, respectively, of the applicable target with linear interpolation between those points, while the minimum and maximum payout levels of 0% and 200%, respectively, for safety and environmental metrics were set at 10% improvement and 30% improvement, respectively, over 2020 results with linear interpolation between those points (2020 results were used as the benchmark for reductions given that 2021 results for each metric were higher than our 2020 results). Individual performance metric payouts were determined by the Compensation Committee based on its assessment of individual contributions towards our 2022 goals and objectives.

The tables below reflect the weighting, payout range and actual results for each company performance metric. Individual performance scores and payout calculations are set forth below under "— Individual Performance."

Company Performance Payout Thresholds & Ranges: (interpolate between points)

(67% weighting)	Threshold	Target	Max
Adjusted EBITDA attributable to PAA/DCF			
(% Target)	92.50%	100%	110%
Safety/Env Reduction vs. '20 (% Target)	-10%	-20%	-30%
Payout	0%	100%	200%

2022 Formulaic Payout Calculation

Company Performance Metrics	Weight	Threshold	Target	Max	Result	Payout %	Wgtd %
Adjusted EBITDA attributable to PAA	40%	\$ 2,035	\$2,200	\$2,420	\$2,510	200%	80%
Implied DCF/Common Unit and CUE	40%	\$ 1.85	\$ 2.00	\$ 2.20	\$ 2.26	200%	80%
Safety (TRIR)	10%	0.34	0.30	0.27	0.31	84%	8.4%
Environmental (DOT releases)	10%	15	14	12	11	200%	20%
Company Performance Subtotal							188.4%

Individual Performance

As noted above, individual performance accounts for 33% of the annual bonus opportunity for our Named Executive Officers. Each officer's individual contributions toward satisfaction of company goals and objectives is evaluated and payouts may range from 0-200% of target. During 2022, the executive leadership team executed well in an uncertain and volatile environment allowing Plains to successfully capture multiple upsides in the business and deliver results that exceeded plan. The individual payout scores for our NEOs for 2022 are set forth in the table below and take these factors into account, together with the specific items described for each NEO in the table.

Name	Individual Performance Highlights	Payout Score					
Willie Chiang	Overall leadership, culture and tone setting Investor engagement, capital allocation, ESG/sustainability Led strategic positioning for 2022+ Ongoing Board initiatives, leadership development/succession	163%					
Harry Pefanis	 Significant role in structuring & negotiating JVs & divestitures Mentored/developed key individuals Led analysis of capital allocation alternatives Strategic positioning for 2022+ Strategic and tactical advice regarding commercial execution/performance Develop/maintain/enhance major commercial relationships 						
Al Swanson	 Finance group leadership during active year/challenging environment Drove focus on maximizing free cash flow/capital discipline Financial Strategy for 2022+ Key role in development/roll-out of updated capital allocation framework Financial flexibility/committed liquidity Maintain/improve credit ratings 	150%					
Richard McGee	 Legal/Land and HR group oversight/leadership during active/challenging year Facilitated acquisition, divestiture, JV and other transactions and key commercial arrangements Managed/mitigated Line 901 litigation exposure and advanced positioning for resolution Facilitated investor engagement effort, SEC climate response and various Board/governance/HR/compensation initiatives 	175%					
Chris Chandler	 Record HSE performance Drove Oryx integration, including personnel, operating discipline, integrity, measurement and transition to Midland Control Center Successful Canada operations focus to improve personnel safety, process safety and reliability Optimized operations to support commercial opportunity capture Operations/engineering meaningfully progressed Empress optimization and Fort Sask debottleneck projects Led National Petroleum Council special study report on energy supply resiliency and emergency preparedness 	200%					
Jeremy Goebel	Commercial organization leadership in competitive environment Solid execution enabled capture of unforecasted market opportunities Drove Oryx JV synergy capture/commercial integration Led key North American business development initiatives Advantage, OMOG and Cactus II transactions Sa30 million in divestitures (including KFS sale which closed in 1Q23) Empress optimization and Ft. Sask expansion Increased Permian dedicated acreage by >200,000 Significant additional volume capture (Permian and elsewhere) Drove NGL strategy/execution Oversight of emerging energy effort Significant role in attractive positioning of business for 2023+	200%					

After applying the individual performance scores set forth in the table above ranging from 150% to 200%, the total formulaic bonus payout calculation for our NEOs ranged from 176% to 192%, as set forth in the table below.

2022 Taurah	Compan	ıy R∈	Results Individual Results		Percent of		2022 Actual			
Bonus Amount	Company Score		Weight		Individual Score		Weight		Bonus Earned	Bonus Amount(1)
\$2,000,000	188%	Х	67%	+	163%	Х	33%	=	180%	\$3,600,000
\$1,200,000	188%	Х	67%	+	150%	Х	33%	=	176%	\$2,105,000
\$ 825,000	188%	Х	67%	+	150%	Х	33%	=	176%	\$1,450,000
\$ 825,000	188%	Х	67%	+	175%	Х	33%	=	184%	\$1,515,000
\$ 900,000	188%	Х	67%	+	200%	Х	33%	=	192%	\$1,730,000
\$ 900,000	188,,	х	67,,	+	200	х	33,,	=	192,	\$1,730,000
	Amount \$2,000,000 \$1,200,000 \$ 825,000 \$ 825,000 \$ 900,000	2022 Target Bonus Amount Score \$2,000,000 188% \$1,200,000 188% \$ 825,000 188% \$ 825,000 188% \$ 900,000 188%	2022 Target Bonus Amount Score \$2,000,000 188% x \$1,200,000 188% x \$ 825,000 188% x \$ 900,000 188% x \$ 900,000 188% x	Bonus Amount Company Score Weight \$2,000,000 188% x 67% \$1,200,000 188% x 67% \$ 825,000 188% x 67% \$ 825,000 188% x 67% \$ 900,000 188% x 67% \$ 900,000 188 x 67	2022 Target Bonus Amount Company Weight \$2,000,000 188% x 67% + \$1,200,000 188% x 67% + \$ 825,000 188% x 67% + \$ 900,000 188% x 67% + \$ 900,000 188% x 67% + \$ 900,000 188 x 67 +	2022 Target Bonus Amount Company Score Weight Individual Score \$2,000,000 188% x 67% + 163% \$1,200,000 188% x 67% + 150% \$ 825,000 188% x 67% + 175% \$ 900,000 188% x 67% + 200% \$ 900,000 188 x 67 + 200	2022 Target Bonus Amount Company Score Weight Individual Score \$2,000,000 188% x 67% + 163% x \$1,200,000 188% x 67% + 150% x \$ 825,000 188% x 67% + 175% x \$ 900,000 188% x 67% + 200% x \$ 900,000 188 x 67 + 200 x	2022 Target Bonus Amount Company Score Weight Individual Score Weight \$2,000,000 188% x 67% + 163% x 33% \$1,200,000 188% x 67% + 150% x 33% \$ 825,000 188% x 67% + 175% x 33% \$ 900,000 188% x 67% + 200% x 33% \$ 900,000 188% x 67 + 200 x 33	2022 Target Bonus Amount Company Score Weight Individual Score Weight \$2,000,000 188% x 67% + 163% x 33% = \$1,200,000 188% x 67% + 150% x 33% = \$ 825,000 188% x 67% + 150% x 33% = \$ 900,000 188% x 67% + 175% x 33% = \$ 900,000 188% x 67% + 200% x 33% = \$ 900,000 188 x 67 + 200 x 33 =	2022 Target Bonus Bonus Amount Company Score Weight Individual Score Weight Target Bonus Earned \$2,000,000 188% x 67% + 163% x 33% = 180% \$1,200,000 188% x 67% + 150% x 33% = 176% \$ 825,000 188% x 67% + 150% x 33% = 176% \$ 900,000 188% x 67% + 200% x 33% = 192% \$ 900,000 188 x 67 + 200 x 33 = 192

(1) Final amounts were rounded to the nearest multiple of \$5,000.

Long-Term Incentive Awards. The annual LTIP targets for the Named Executive Officers, expressed as a percentage of base salary, and the value of the 2022 annual LTIP awards to the Named Executive Officers are set forth in the table below:

Named Executive Officer	Annual LTIP Award Target Value (as a percentage of base salary)	2022 Annual LTIP Award Value	2022 Annual Phantom Units Granted ⁽¹⁾	Time-Vested Phantom Units (50%)	Performance- Vested Phantom Units (50%)
Willie Chiang	600%	\$4,800,000	440,000	220,000	220,000
Harry Pefanis	500%	n/a ⁽²⁾	n/a ⁽²⁾	n/a ⁽²⁾	n/a ⁽²⁾
Al Swanson	275%	\$1,513,000	138,600	69,300	69,300
Richard McGee	275%	\$1,513,000	138,600	69,300	69,300
Chris Chandler	325%	\$1,950,000	178,700	89,350	89,350
Jeremy Goebel	325%	\$1,950,000	178,700	89,350	89,350

- (1) Based on a volume weighted average price per unit for the 10-trading day period beginning five days before and ending five days after the ex-dividend date for the August 2022 distribution (\$10.91).
- (2) Annual LTIP grants were not awarded to Mr. Pefanis as he requested to not participate in the 2022 long-term incentive program.

The 2022 time-vested phantom units will vest (become payable 1-for-1 in PAA common units) on the August 2025 distribution date. The performance-vested phantom units will potentially vest on the August 2025 distribution date at a scaled payout range of between 0% to 200% based on:

- (i) 50% Relative TSR with Negative TSR Modifier: PAA's TSR measured over the three-year period ending June 30, 2025 compared to the TSR of the TSR Comparator Peer Group identified on page 35 (if PAA's relative TSR results in a payout of over 100%, but actual TSR is negative, the payout on this portion of the award will be reduced by 25 gross percentage points, but not below 100%); and
- (ii) 50% DCF per CUE with Leverage Modifier: PAA achieving cumulative DCF per CUE of \$7.05 over the three-year period ending June 30, 2025 (payout may be decreased by 25 basis points if PAA's leverage ratio as of June 30, 2025 is greater than 3.5x).

DERs associated with the time-vested phantom units will accrue for the first year and such accrued amount will be paid in cash in a lump sum on the August 2023 distribution date; beginning in November 2023, DERs on such time-vested phantom units will be paid quarterly until the associated phantom units vest. DERs associated with the performance-vested phantom units will accrue during the

three-year performance period and be paid in cash in a lump sum on the August 2025 distribution date with respect to the number of such phantom units, if any, that vest on such date. See the "Grants of Plan Based Awards Table" below for additional information regarding the 2022 annual grants.

Adjustment of Certain Pre-Pandemic Long-Term Incentive Awards

On February 24, 2022, the Board approved, upon the recommendation of the Compensation Committee, amendments to the performance-based portion of long-term incentive awards originally granted in November 2019 to Messrs. Chandler and Goebel (the "2019 Special Grants"). The original terms of the 2019 Special Grants provided as follows:

- 50% of the award (250,000 phantom units for each of Messrs. Goebel and Chandler) would vest on the August 2026 distribution date (the "time-based portion");
- (ii) 25% of the award (125,000 phantom units for each of Messrs. Goebel and Chandler) would vest on the later of the August 2026 distribution date and the first distribution date following PAA's achievement of DCF per CUE of \$2.80 on a trailing four quarter basis; and
- (iii) 25% of the award (125,000 phantom units for each of Messrs. Goebel and Chandler) would vest on the later of the August 2026 distribution date and the first distribution date following PAA's achievement of DCF per CUE of \$3.15 on a trailing four quarter basis (together with (ii) above, the "performance-based portion").

The vesting thresholds for the performance-based portion of the awards (a total of 250,000 phantom units for each of Messrs. Goebel and Chandler) were based on PAA's pre-pandemic outlook for its business. The pandemic triggered a "reset" of the North American production outlook, which in turn fundamentally changed the key forecasts and outlook upon which such performance metrics were based. As a result, the Compensation Committee and Board decided that the retentive and incentive benefit of the performance-based portion of the 2019 Special Grants had effectively been eliminated. Given the Board's view that Messrs. Goebel and Chandler are critical to the future leadership of the company, the Board concluded that it would be prudent to reestablish an appropriate amount of retentive and incentive value for these grants, but to do so in a manner that further aligns the interests of these executive officers with the interests of our equity holders. In order to identify a solution that struck this balance, we sought input from our investors during our 2021 engagement effort. We discussed various alternatives with our investors and taking their feedback and input into account, the Compensation Committee and Board ultimately concluded that replacing the original DCF/CUE targets with a relative TSR metric was the most "investor-friendly" way to restore an appropriate amount of retentive and incentive value to the performance-based portion of the 2019 Special Grants. The key features of the amended performancebased portion of the 2019 Special Grants are as follows:

- Vesting of the performance-based portion of the awards is based on the TSR ranking of PAA
 relative to a designated comparator group from January 1, 2022 through June 30, 2026, an
 approximate four and one-half year measurement period with an end date that represents the
 quarter-end date closest in time to the vesting date for the time-based portion of the original
 grants;
- The comparator group is the same comparator group that was used for the TSR metric included in the regular annual equity grants issued by PAA to its NEOs in August 2021, which includes 14 midstream peers, the S&P 500 index, the AMNA index and PAA; and
- Payout is based on the numeric ranking of PAA's TSR over the designated performance period relative to the TSR for the various members of the comparator group, with payout capped at 100% (i.e., a performance ranking at the midpoint or in the top half of the comparator group will pay out at 100% and performance in the bottom half will be scaled from 100% payout down to 0% payout). Not allowing a payout above 100% was an important feature based on our engagement discussions with investors as it insured that the maximum payout in terms of the number of performance units remained unchanged from the original grant, thus eliminating the opportunity for the holders of the 2019 Special Grants to recoup the degradation of value experienced by all unitholders since the 2019 grant date.

Although Mr. Chiang received a pre-pandemic performance-based grant in 2018 that was 100% based on DCF/CUE targets reflecting PAA's pre-pandemic outlook for its business, the Compensation Committee and the Board elected not to make any changes to such award, which was consistent with Mr. Chiang's desires. The Compensation Committee and Board also elected not to make any changes to the performance-based portion of the regular annual phantom unit awards that were granted to the NEOs in August 2019; these awards also include DCF/CUE targets based on PAA's pre-pandemic outlook. See "Outstanding Equity Awards at Fiscal Year End" for a description of the terms of Mr. Chiang's 2018 promotion grant and the August 2019 annual NEO grants.

Other Compensation Related Matters

Equity Ownership. Our Named Executive Officers and directors collectively own substantial equity interests in PAA and PAGP including unvested long-term equity awards. As of March 27, 2023, the Named Executive Officers beneficially owned, in the aggregate, approximately 12.0 million units of equity interests in PAA and/or PAGP with an approximate market value of \$144 million, and all executive officers and directors beneficially owned, in the aggregate, approximately 80.0 million units of equity interests in PAA and/or PAGP with an approximate market value of \$963 million.

Equity Ownership Guidelines. In November 2020, the Board adopted Equity Ownership Guidelines to further align the interests of our executive officers and directors with the interests of our unitholders by requiring each to achieve and maintain a minimum equity ownership level. Under these guidelines, each executive officer and director is expected to continuously own PAA and/or PAGP securities with a value equal to a specified multiple of his or her base salary or annual cash retainer as follows:

Title	Multiple of Base Salary or Annual Cash Retainer
CEO	6x
President	5x
EVP	3x
SVP	1x
Director	5x

Executive officers and directors are expected to meet these guidelines within five years after the later of becoming subject to the guidelines or the date of adoption of the guidelines. The compliance date for current executive officers and directors is November 2025, except for Mr. McCarthy whose compliance date is August 2026 and Ms. DeSanctis whose compliance date is August 2027. All current executive officers and directors are on track to meet the applicable guidelines on their respective compliance dates. Executive officers and directors are required to hold 100% of units/shares acquired upon vesting of phantom units or phantom shares until ownership guidelines are met ("hold until met" requirement).

Anti-Hedging and Pledging Policies. We have policies and procedures in place that prohibit our directors and officers, including our Named Executive Officers, from using puts, calls, options or other derivative securities to hedge the economic risk of their equity ownership in us, and from engaging in other types of hedging transactions, including prepaid variable forwards, equity swaps, collars and exchange funds. Our policies also prohibit pledging company securities or holding such securities as marginable securities in a margin account.

Clawback Policy. In November 2020, the Board also adopted a Clawback Policy to further align the interests of our executive officers with the interests of our unitholders, incentivize appropriate behaviors and discourage excessive risk taking. The Clawback Policy covers all executive officers and includes the following clawback triggers and related recoveries:

- Fraud or intentional/unlawful conduct that contributes to a material financial restatement that
 results in over-payment of performance-based compensation (Company may seek recovery of any
 excess compensation awarded or paid); and
- Detrimental conduct that results in significant financial, reputational or other harm to the Company (Company may seek recovery or forfeiture of any performance-based compensation

or unvested time-based equity awards granted or paid during the 3-year period prior to discovery of the misconduct).

Change in Control Triggers. Our long-term incentive plan grants provide for accelerated vesting upon a change of control (as defined in such agreements), but such vesting becomes operative only if the change in control is accompanied by a "change in status" (which includes the termination of employment by GP LLC without cause and certain other circumstances involving a voluntary separation or retirement). We believe this "double trigger" arrangement is appropriate because it provides assurance to the executive, but does not offer a windfall to the executive when there has been no real change in employment status. In addition, the provisions in Mr. Pefanis' legacy employment agreement provide for a severance payment if he terminates employment within three months following a change in control. Mr. Pefanis agreed to a conditional waiver of these provisions with respect to all prior qualifying transactions. See "— Potential Payments Upon Termination or Change-in-Control." The provision of severance or equity acceleration for certain terminations and change of control transactions helps to create a retention tool by assuring the executive that the benefit of the employment arrangement will be at least partially realized despite the occurrence of an event that could materially alter the employment arrangement.

Section 162(m). With respect to the deduction limitations under Section 162(m) of the Internal Revenue Code, we are a limited partnership and do not fall within the definition of a "corporation" under Section 162(m).

Relation of Compensation Policies and Practices to Risk Management

Our compensation policies and practices are designed to provide rewards for short-term and long-term performance, both on an individual basis and at the entity level. In general, optimal financial and operational performance, particularly in a competitive business, requires some degree of risk-taking. Accordingly, the use of compensation as an incentive for performance can foster the potential for management and others to take unnecessary or excessive risks to reach targeted performance thresholds. For us, such risks would primarily attach to certain commercial merchant activities as well as to the execution of investment capital projects and acquisitions and the realization of associated returns.

From a risk management perspective, our policy is to conduct our commercial activities within predefined risk parameters that are closely monitored and are structured in a manner intended to control and minimize the potential for unwarranted risk-taking. We also routinely monitor and measure the execution and performance of investment capital projects and acquisitions relative to expectations.

Our compensation arrangements contain a number of design elements that serve to minimize the incentive for unwarranted risk-taking to achieve short-term, unsustainable results, including splitting the awards into a number of tranches and delaying the vesting date for various tranches, in addition to subjecting such awards to forfeiture for terminations related to violations of our risk management policies and practices or of our Code of Business Conduct. In addition, the vesting criteria for long-term incentive awards are typically based on the passage of time and performance thresholds associated with achieving specified long-term financial goals. Also, the fact that we utilize a variety of metrics in connection with our incentive arrangements (both short and long term), including a leverage modifier in the case of our long-term incentive plan grants, provides a structural mitigant against excessive risk taking to achieve performance targets.

In combination with our risk-management practices and the processes employed by the Compensation Committee and the Board, we believe there is an adequate level of oversight with respect to the degree of risk being taken by management to achieve short- and long-term performance goals and we believe that risks arising from our compensation policies and practices for employees are not reasonably likely to have a material adverse effect on us.

Summary Compensation Table

The following table sets forth certain compensation information for our Named Executive Officers. As a result of his request to not participate in the 2022 long-term incentive program, Mr. Pefanis is not one of our three most highly compensated executive officers for 2022, but he has been included as a Named Executive Officer given the significance of his role as President of Plains.

Name and Current Principal Position	Year	Salary (\$) ⁽¹⁾	Stock Awards (\$) ⁽²⁾	Non-Equity Incentive Plan Compensation (\$)	All Other Compensation (\$) ⁽³⁾	Total (\$)
Willie Chiang	2022	750,000	3,927,000	3,600,000	19,140	8,296,140
Chairman and Chief Executive	2021	600,000	2,053,850	1,720,000	18,360	4,392,210
Officer	2020	600,000	2,247,181	1,425,000	18,060	4,290,241
Harry Pefanis	2022	550,000	_	2.105.000	19.140	2,674,140
President	2021	400,000	_	1,150,000	18,360	1,568,360
	2020	400,000	_	950,000	18,060	1,368,060
Al Swanson	2022	512,500	1,237,005	1,450,000	19,140	3,218,645
Executive Vice President and	2021	400,000	821,267	980,000	18,360	2,219,627
Chief Financial Officer	2020	400,000	898,896	775,000	18,060	2,091,956
Richard McGee	2022	512,500	1,237,005	1,515,000	19,140	3,283,645
Executive Vice President.	2021	400.000	821.267	1.050.000	18.360	2.289.627
General Counsel and Secretary	2020	400,000	898,896	775,000	18,060	2,091,956
Chris Chandler	2022	550,000	4,081,569	1,730,000	19,140	6,380,709
Executive Vice President and	2021	400,000	821,267	1,010,000	18,360	2,249,627
Chief Operating Officer	2020	400,000	898,896	800,000	18,060	2,116,956
Jeremy Goebel	2022	550,000	4,081,569	1,730,000	19,140	6,380,709
Executive Vice President and	2021	400,000	821,267	1,170,000	18,360	2,409,627
Chief Commercial Officer	2020	400,000	898,896	800,000	18,060	2,116,956

⁽¹⁾ As discussed above in CD&A, NEO base salaries were increased effective April 1, 2022. Salary amounts in the table reflect the total salary earned by each NEO in 2022, taking into account this increase for the applicable portion of 2022.

⁽²⁾ Grant date fair values are presented for (i) phantom unit grants awarded to Messrs. Chiang, Swanson, McGee, Chandler and Goebel in August 2020, 2021 and 2022, and (ii) a portion of phantom unit grants awarded to Messrs. Chandler and Goebel in November 2019, which were amended in February 2022. Dollar amounts in the table represent the aggregate fair value of phantom units awarded based on the probable outcome of underlying performance conditions pursuant to FASB ASC Topic 718. See Note 18 to our Consolidated Financial Statements included in our 2022 Annual Report for further discussion regarding the calculation of grant date fair values. For phantom unit grants awarded to Messrs. Chandler and Goebel in November 2019, 50% were deemed probable of vesting on the grant date. The probability-based fair value of the phantom unit grants awarded in November 2019 was \$3,901,500; the maximum fair value of phantom unit grants awarded in November 2019, assuming that the highest level of performance conditions will

be met, was \$6,865,000 for each of Messrs. Chandler and Goebel. The November 2019 phantom unit grants were amended in February 2022 to replace the original DCF/CUE metric in the performance-based portion of the award with a relative TSR metric. As a result of the amendment, 100% of the grants were deemed probable of vesting on the amendment date. The amounts presented for each of Messrs. Chandler and Goebel for 2022 include aggregate incremental fair value of \$2,486,671 resulting from the amendment of the performance-based portion of the November 2019 awards. The incremental fair value represents the net increase in fair value of the amended awards relative to the fair value on the original grant date.

For phantom unit grants awarded in August 2020, 75% were deemed probable of vesting on the grant date. The maximum fair value of phantom unit grants awarded in August 2020, assuming that the highest level of performance conditions will be met, was \$4,494,363 for Mr. Chiang and \$1,797,793 for each of Messrs. Swanson, McGee, Chandler and Goebel.

For phantom unit grants awarded in August 2021, 75% were deemed probable of vesting on the grant date. The maximum fair value of phantom unit grants awarded in August 2021, assuming that the highest level of performance conditions will be met, was \$2,738,466 for Mr. Chiang and \$1,095,022 for each of Messrs. Swanson, McGee, Chandler and Goebel.

For phantom unit grants awarded in August 2022, 75% were deemed probable of vesting on the grant date. The maximum fair value of phantom unit grants awarded in August 2022, assuming that the highest level of performance conditions will be met, was \$7,854,000 for Mr. Chiang, \$2,474,010 for each of Messrs. Swanson and McGee, and \$3,189,795 for each of Messrs. Chandler and Goebel. As referenced previously, Mr. Pefanis is a co-founder and substantial equity owner and for the last several years, despite being eligible for equity awards, has requested to not participate in the long-term incentive program.

(3) GP LLC matches 100% of employees' contributions to its 401(k) plan in cash, subject to certain limitations in the plan. All Other Compensation for 2022 includes \$18,300 in matching contributions for each of the Named Executive Officers. The remaining amount represents premium payments on behalf of such Named Executive Officer for group term life insurance.

Grants of Plan-Based Awards Table

The following table sets forth summary information regarding all grants of plan-based awards made to our Named Executive Officers during the fiscal year ended December 31, 2022:

		Estimated Non-Equity	Future Payor Incentive Pla	uts Under an Awards	Estimated F Equity Ince	uture Payo entive Plan	outs Under Awards ⁽¹⁾	All Other Stock Awards: Grant Date Number Of Fair Value Shares Of Of Stock and					
Name	Grant Date	Threshold (\$)	Target (\$)	Maximum (\$)	Threshold (#)	Target (#)	Maximum (#)	Stock or Units (#)(2)	Option Awards (\$)(3)				
Willie Chiang	2/24/22	_	2,000,000	4,000,000	_	_	_	_	_				
	8/18/22	_	_	_	_	220,000	440,000	220,000	3,927,000				
Harry Pefanis	2/24/22	_	1,200,000	2,400,000	_	_	_	_	_				
Al Swanson	2/24/22	_	825,000	1,650,000	_	_	_	_	_				
	8/18/22	_	_	_	_	69,300	138,600	69,300	1,237,005				
Richard McGee	2/24/22	_	825,000	1,650,000	_	_	_	_	_				
	8/18/22	_	_	_	_	69,300	138,600	69,300	1,237,005				
Chris Chandler	2/24/22	_	900,000	1,800,000	_	_	_	_	_				
	2/24/22(4)	_	_	_	_	_	_	_	2,486,671(5)				
	8/18/22	_	_	_	_	89,350	178,700	89,350	1,594,898				
Jeremy Goebel	2/24/22	_	900,000	1,800,000	_	_	_	_					
	2/24/22(4)	_	_	_	_	_	_	_	2,486,671(5)				
	8/18/22	_	_	_	_	89,350	178,700	89,350	1,594,898				

- (1) Represents the performance-vested portion of phantom units granted in August 2022. These phantom units will potentially vest on the August 2025 distribution date at a scaled payout range of between 0% and 200% based on: (i) with respect to 50% of the performance-vested award, PAA's TSR over the three-year period ending June 30, 2025 compared to the TSR of the TSR Comparator Peer Group described on page 35 (payout may be reduced if absolute TSR is negative); and (ii) with respect to the other 50% of the performance-vested award, PAA achieving cumulative DCF per CUE of \$7.05 over the three-year period ending June 30, 2025 (payout may be decreased by 25 basis points if PAA's leverage ratio as of June 30, 2025 is greater than 3.5x). DERs associated with the performance-vested portion will accrue during the three-year performance period and be paid in cash in a lump sum on the August 2025 distribution date with respect to the number of such phantom units, if any, that vest on such date.
- (2) Represents the time-vested portion of phantom units granted in August 2022. These phantom units will vest on the August 2025 distribution date. DERs associated with the time-vested portion will accrue for the first year and such accrued amount will be paid in cash in a lump sum on the August 2023 distribution date; beginning in November 2023, DERs on such time-vested portion will be paid quarterly until the associated phantom units vest.
- (3) Represents the aggregate grant date fair values of phantom units granted in August 2022 based on the probable outcome of underlying performance conditions pursuant to FASB ASC Topic 718. For phantom unit grants awarded in August 2022, 75% were deemed probable of vesting on the grant date. The maximum fair value of phantom unit grants awarded in August 2022, assuming that the highest level of performance conditions will be met, was \$7,854,000 for Mr. Chiang, \$2,474,010 for each of Messrs. Swanson and McGee, and \$3,189,795 for each of Messrs. Chandler and Goebel.

- (4) Represents the date of amendment of previously granted phantom unit awards as discussed in footnote 2 to the Summary Compensation Table above, in footnote 4 to the Outstanding Equity Awards at Fiscal Year-End Table below, and under the heading "Adjustment of Certain Pre-Pandemic Long-Term Incentive Awards" on page 43.
- (5) Represents the incremental value, calculated pursuant to FASB ASC Topic 718, resulting from the amendment in February 2022 of 250,000 performance-based phantom unit awards originally granted to each of Messrs. Chandler and Goebel in November 2019.

Narrative Disclosure to Summary Compensation Table

A narrative description of all material factors necessary to an understanding of the information included in the above Summary Compensation Table is included in "— Compensation Discussion and Analysis" and in the footnotes to such table.

Employment Contracts

Mr. Chiang's previous employment agreement was amended and restated in connection with his promotion to CEO in October 2018. Pursuant to the amended and restated agreement, which may be terminated by the Company or by Mr. Chiang at any time, Mr. Chiang's compensation, which is described throughout this Executive Compensation section, is subject to adjustment by the Compensation Committee and full Board.

The initial three-year term of Mr. Pefanis' current employment agreement commenced on June 30, 2001, and is automatically extended for one year on June 30 of each year (such that the term is reset to three years) unless Mr. Pefanis receives notice from the Chairman of the Board that the Board has elected not to extend the agreement. Pursuant to Mr. Pefanis' agreement, Mr. Pefanis' compensation, which is described throughout this Executive Compensation section, is subject to adjustment by the Compensation Committee and full Board. See "— Potential Payments upon Termination or Change-In-Control" for a discussion of the provisions in Mr. Pefanis' employment agreement related to termination, change of control and related payment obligations.

Outstanding Equity Awards at Fiscal Year-End

The following table sets forth certain information regarding outstanding equity awards as in effect at December 31, 2022 with respect to our Named Executive Officers:

		Unit	Awards	
Name	Number of Shares or Units of Stock That Have Not Vested (#)	Market Value of Shares or Units of Stock That Have Not Vested (\$) ⁽¹⁾	Equity Incentive Plan Awards: Number of Unearned Shares, Units or Other Rights That Have Not Vested (#)	Equity Incentive Plan Awards: Market or Payout Value of Unearned Shares, \ Units or \ Other Rights That Have Not Vested (\$)(1)
Willie Chiang	_	_	500,000 ⁽²⁾	5,880,000
	_	_	62,870 ⁽³⁾	739,351
	187,970 ⁽⁶⁾	2,210,527	187,970 ⁽⁷⁾	2,210,527
	150,300 ⁽⁸⁾	1,767,528	150,300 ⁽⁹⁾	1,767,528
	220,000 ⁽¹⁰⁾	2,587,200	220,000 ⁽¹¹⁾	2,587,200
Harry Pefanis	_	_	_	_
Al Swanson	_	_	25,150 ⁽³⁾	295,764
	75,190 ⁽⁶⁾	884,234	75,190 ⁽⁷⁾	884,234
	60,100 ⁽⁸⁾	706,776	60,100 ⁽⁹⁾	706,776
	69,300 ⁽¹⁰⁾	814,968	69,300 ⁽¹¹⁾	814,968
Richard McGee	_	_	25,150 ⁽³⁾	295,764
	75,190 ⁽⁶⁾	884,234	75,190 ⁽⁷⁾	884,234
	60,100 ⁽⁸⁾	706,776	60,100 ⁽⁹⁾	706,776
	69,300 ⁽¹⁰⁾	814,968	69,300 ⁽¹¹⁾	814,968
Chris Chandler	_	_	25,150 ⁽³⁾	295,764
	250,000 ⁽⁴⁾	2,940,000	250,000 ⁽⁴⁾	2,940,000
	75,190 ⁽⁶⁾	884,234	75,190 ⁽⁷⁾	884,234
	60,100 ⁽⁸⁾	706,776	60,100 ⁽⁹⁾	706,776
	89,350 ⁽¹⁰⁾	1,050,756	89,350 ⁽¹¹⁾	1,050,756
Jeremy Goebel	30,000 ⁽⁵⁾	352,800		_
	_	_	25,150 ⁽³⁾	295,764
	250,000 ⁽⁴⁾	2,940,000	250,000 ⁽⁴⁾	2,940,000
	75,190 ⁽⁶⁾	884,234	75,190 ⁽⁷⁾	884,234
	60.100 ⁽⁸⁾	706,776	60,100 ⁽⁹⁾	706,776
	89,350 ⁽¹⁰⁾	1,050,756	89,350 ⁽¹¹⁾	1,050,756

⁽¹⁾ Market value of phantom units reported in these columns is calculated by multiplying the closing market price (\$11.76) of PAA's common units at December 30, 2022 (the last trading day of the fiscal year) by the number of units. No discount is applied for remaining performance threshold or service period requirements.

- (2) Represents phantom units granted to Mr. Chiang in August 2018. These phantom units, which were granted in connection with Mr. Chiang's promotion to CEO, will vest as follows: (i) 25% will vest upon the later of October 1, 2023 and the first distribution date on which PAA will have generated DCF per common unit of at least \$3.00 on a trailing four quarter basis, and (ii) 75% will vest upon the later of October 1, 2023 and the first distribution date on which PAA will have generated DCF per common unit of at least \$3.50 on a trailing four quarter basis, in both cases with the initial performance-related measurement period beginning on or after January 1, 2021. Upon vesting, the phantom units are payable on a one-for-one basis in PAA common units. Any phantom units or DERs that have not vested by October 1, 2025 will expire at that time. The phantom units have associated DERs that have vested or will vest as follows: (i) one-third vested on the May 2019 distribution date as a result of PAA generating DCF per common unit of at least \$2.50 on a trailing four quarter basis, (ii) one-third will vest on the first distribution date on which PAA generates DCF per common unit of at least \$2.60 on a trailing four quarter basis, and (iii) one-third will vest on the first distribution date on which PAA generates DCF per common unit of at least \$2.80 on a trailing four quarter basis; provided that in the case of the performance thresholds described in clauses (ii) and (iii) immediately preceding, the applicable trailing four quarter period must begin on or after January 1, 2020.
- (3) Represents 50% of phantom units granted in August 2019 that will vest on the first distribution date following PAA's achievement of DCF per common unit of at least \$2.65 on a trailing four quarter basis. The applicable trailing four quarter period for determining whether the requisite DCF per common unit has been achieved for vesting of such phantom units may not begin until after December 31, 2020. The associated DERs will vest on the first distribution date following January 1, 2021 on which PAA achieves DCF per common unit of at least \$2.50 on a trailing four quarter basis. Any phantom units and associated DERs that have not vested by the August 2024 distribution date will expire at that time.
- Represents the applicable portion of one-time special retention phantom unit awards granted in November 2019. The original terms of these phantom units provided that they would vest (i) 50% on the August 2026 distribution date, (ii) 25% on the later of the August 2026 distribution date and the first distribution date following PAA's achievement of DCF per common unit and CUE of at least \$2.80 on a trailing four quarter basis, and (iii) 25% on the later of the August 2026 distribution date and the first distribution date following PAA's achievement of DCF per common unit and CUE of at least \$3.15 on a trailing four quarter basis. Vesting of a portion of the associated DERs was also tied to PAA's achievement of specified DCF per common unit and CUE levels. The vesting terms with respect to the performance-based portion of these phantom units (50% of the amount awarded) were amended in February 2022. As amended, the November 2019 phantom unit awards will vest as follows: (i) 50% will vest on the August 2026 distribution date (this is unchanged from the original terms), and (ii) up to 50% will potentially vest at a scaled payout range of between 0% and 100% based on the TSR ranking of PAA relative to a designated comparator group as measured over a four and one-half year period beginning on January 1, 2022 and ending on June 30, 2026. The unvested DERs associated with the November 2019 phantom unit awards that were originally tied to achievement of DCF/CUE targets were also amended such that they began accruing on January 1, 2022 and will be paid in cash in a lump sum on the August 2026 distribution date with respect to the number of phantom units, if any, that vest on such date.
- (5) Represents the unvested portion of phantom units granted to Mr. Goebel in December 2017. These phantom units vested on January 1, 2023.
- (6) Represents 50% of phantom units granted in August 2020 that will vest on the August 2023 distribution date. The associated DERs are paid quarterly in cash on each distribution payment date.
- (7) Represents 50% of phantom units granted in August 2020 that will potentially vest on the August 2023 distribution date at a scaled payout range of between 0% and 200% based on: (i) with respect to 25% of the August 2020 award, PAA's TSR over the three-year period ending June 30, 2023 compared to the TSR of the TSR Comparator Peer Group (payout may be reduced if absolute TSR is negative); and (ii) with respect to the other 25% of the August 2020 award, PAA achieving cumulative DCF per CUE of \$6.00 over the three-year period ending June 30, 2023

- (payout may be decreased or increased by 50 gross percentage points (but not above 200%) based on PAA's leverage ratio as of June 30, 2023 compared to the target leverage ratio set forth in PAA's multi-year plan as of August 2020). DERs will accrue during the three-year vesting period and be paid in cash in a lump sum on the August 2023 distribution date with respect to the number of phantom units, if any, that vest on such date. Any phantom units and associated DERs that have not vested by the August 2023 distribution date will expire at that time.
- (8) Represents 50% of phantom units granted in August 2021 that will vest on the August 2024 distribution date. The associated DERs accrued for the first year and such accrued amount was paid in cash in a lump sum on the August 2022 distribution date; beginning in November 2022, the associated DERs began being paid quarterly in cash on each distribution payment date.
- (9) Represents 50% of phantom units granted in August 2021 that will potentially vest on the August 2024 distribution date at a scaled payout range of between 0% and 200% based on: (i) with respect to 25% of the August 2021 award, PAA's TSR over the three-year period ending June 30, 2024 compared to the TSR of the TSR Comparator Peer Group (payout may be reduced if absolute TSR is negative); and (ii) with respect to the other 25% of the August 2021 award, PAA achieving cumulative DCF per CUE of \$6.00 over the three-year period ending June 30, 2024 (payout may be decreased or increased by 50 gross percentage points (but not above 200%) based on PAA's leverage ratio as of June 30, 2024 compared to the target leverage ratio set forth in PAA's multi-year plan as of August 2021). DERs will accrue during the three-year performance period and be paid in cash in a lump sum on the August 2024 distribution date with respect to the number of phantom units, if any, that vest on such date. Any phantom units and associated DERs that have not vested by the August 2024 distribution date will expire at that time.
- (10) Represents 50% of phantom units granted in August 2022 that will vest on the August 2025 distribution date. The associated DERs will accrue for the first year and such accrued amount will be paid in cash in a lump sum on the August 2023 distribution date; beginning in November 2023, the associated DERs will be paid quarterly in cash on each distribution payment date.
- (11) Represents 50% of phantom units granted in August 2022 that will potentially vest on the August 2025 distribution date at a scaled payout range of between 0% and 200% based on: (i) with respect to 25% of the August 2022 award, PAA's TSR over the three-year period ending June 30, 2025 compared to the TSR of the TSR Comparator Peer Group (payout may be reduced if absolute TSR is negative); and (ii) with respect to the other 25% of the August 2022 award, PAA achieving cumulative DCF per CUE of \$7.05 over the three-year period ending June 30, 2025 (payout may be decreased by 25 basis points if PAA's leverage ratio as of June 30, 2025 is greater than 3.5x). DERs will accrue during the three-year performance period and be paid in cash in a lump sum on the August 2025 distribution date with respect to the number of phantom units, if any, that vest on such date. Any phantom units and associated DERs that have not vested by the August 2025 distribution date will expire at that time.

Option Exercises and Units Vested

We have never issued options under our long-term incentive plan; all of the grants awarded under our long-term incentive plan have been phantom unit grants. The following table sets forth certain information regarding the vesting of phantom units during the fiscal year ended December 31, 2022 with respect to our Named Executive Officers.

	Unit Av	vards
Name	Number of Units Acquired on Vesting (#) ⁽¹⁾	Value Realized on Vesting (\$)
Willie Chiang	62,870	726,777 ⁽²⁾
Harry Pefanis	_	_
Al Swanson	25,150	290,734 ⁽²⁾
Richard McGee	25,150	290,734 ⁽²⁾
Chris Chandler	25,150	290,734 ⁽²⁾
	45,000	459,450 ⁽³⁾
Jeremy Goebel	25,150	290,734 ⁽²⁾
	30,000	280,200 ⁽⁴⁾

- (1) Represents the gross number of phantom units that vested during the year ended December 31, 2022. The actual number of units delivered was net of income tax withholding.
- (2) Consistent with the terms of the applicable Long-Term Incentive Plan, the value realized upon vesting is computed by multiplying the closing market price (\$11.56) of PAA's common units on August 11, 2022 (the trading date immediately preceding the vesting date) by the number of units that vested.
- (3) Consistent with the terms of the applicable Long-Term Incentive Plan, the value realized upon vesting is computed by multiplying the closing market price (\$10.21) of PAA's common units on May 12, 2022 (the trading date immediately preceding the vesting date) by the number of units that vested.
- (4) Consistent with the terms of the applicable Long-Term Incentive Plan, the value realized upon vesting is computed by multiplying the closing market price (\$9.34) of PAA's common units on December 31, 2021 (the trading date immediately preceding the vesting date) by the number of units that vested.

Pension Benefits

GP LLC sponsors a 401(k) plan that is available to all U.S. employees. We do not maintain any pension or defined benefit programs in which any of our employees, including the Named Executive Officers, participate.

Nonqualified Deferred Compensation and Other Nonqualified Deferred Compensation Plans

We do not maintain any nonqualified deferred compensation plans or programs in which any of our employees, including our Named Executive Officers, participate.

Potential Payments upon Termination or Change-in-Control

The following table sets forth potential amounts payable to the Named Executive Officers upon termination of employment under various circumstances, and as if terminated on December 31, 2022.

	By Reason of Death (\$)	By Reason of Disability (\$)	By Company without Cause (\$)	By Executive with Good Reason (\$)	In Connection with a Change In Control (\$)
Willie Chiang ⁽⁷⁾					
Equity Compensation	14,575,462 ⁽¹⁾	14,575,462(1)	11,738,115 ⁽²⁾	_	19,749,862 ⁽³⁾
Total	14,575,462	14,575,462	11,738,115	_	19,749,862
Harry Pefanis ⁽⁷⁾					
Salary and Bonus	5,410,000(4)	5,410,000(4)	5,410,000(4)	5,410,000(4)	8,115,000(5)
Health Benefits	_	41,438 ⁽⁶⁾	41,438(6)	41,438(6)	41,438(6)
Total	5,410,000	5,451,438	5,451,438	5,451,438	8,156,438
Al Swanson ⁽⁷⁾					
Equity Compensation	3,477,785(1)	3,477,785(1)	2,343,086(2)	_	5,107,721 ⁽³⁾
Total	3,477,785	3,477,785	2,343,086	_	5,107,721
Richard McGee(7)					
Equity Compensation	3,477,785(1)	3,477,785(1)	2,343,086(2)	_	5,107,721 ⁽³⁾
Total	3,477,785	3,477,785	2,343,086	_	5,107,721
Chris Chandler(7)					
Equity Compensation	9,357,785(1)	9,357,785(1)	5,871,086(2)	_	11,459,297 ⁽³⁾
Total	9,357,785	9,357,785	5,871,086	_	11,459,297
Jeremy Goebel(7)					
Equity Compensation	9,710,585(1)	9,710,585(1)	6,223,886(2)	_	11,812,097(3)
Total	9,710,585	9,710,585	6,223,886		11,812,097

(1) The letter evidencing the August 2018 phantom unit grant to Mr. Chiang provides that in the event of his death or disability after the second anniversary of the date of the applicable grant, all of his then outstanding phantom units awarded under such grants will be deemed nonforfeitable and will vest on the next following distribution date (and any associated DERs shall not be forfeited but shall vest, be payable and expire according to the terms of the applicable phantom unit grant letter).

The letters evidencing the August 2019, August 2020, August 2021 and August 2022 phantom unit grants awarded to Messrs. Chiang, Swanson, McGee, Chandler and Goebel provide that in the event of their death or disability after the first anniversary of the date of the applicable grant, all of their then outstanding phantom units awarded under such grants will be deemed nonforfeitable and will vest on the next following distribution date (and any associated DERs shall not be forfeited but shall vest, be payable and expire according to the terms of the applicable phantom unit grant letter).

The letter evidencing the December 2017 phantom unit grant awarded to Mr. Goebel provides that in the event of his death or disability, all of his then outstanding phantom units awarded under such grant will be deemed nonforfeitable and will vest on the next following distribution date (and any associated DERs shall not be forfeited but shall vest, be payable and expire according to the terms of the phantom unit grant letter).

The letters evidencing the November 2019 phantom unit grants awarded to Messrs. Chandler and Goebel, as amended, provide that in the event of their death or disability after the second anniversary of the date of grant, all of their then outstanding phantom units awarded under such grants and associated DERs will be deemed nonforfeitable, and will vest on the next distribution date (assuming a TSR payout percentage of 100% with respect to the performance-based portion of the award).

For these purposes, "disability" means a physical or mental infirmity that impairs the ability substantially to perform duties for a period of eighteen (18) months or that the general partner otherwise determines constitutes a disability.

Assuming death or disability occurred on December 31, 2022, (A) all of the phantom units and associated DERs held by Messrs. Chiang, Swanson, McGee, Chandler and Goebel pursuant to their August 2019, August 2020 and August 2021 grant letters, all of the phantom units and associated DERs held by Mr. Chiang pursuant to his August 2018 grant letter, all of the phantom units and associated DERs held by Mr. Goebel pursuant to his 2017 grant letter, and all of the phantom units and associated DERs held by Messrs. Chandler and Goebel pursuant to their November 2019 grant letters would have become nonforfeitable as of such date and would have vested on the February 2023 distribution date, and (B) all of the phantom units and associated DERs held by Messrs. Chiang, Swanson, McGee, Chandler and Goebel pursuant to their August 2022 grant letters would have been forfeited. The dollar value given is based on the market value of PAA's common units on December 30, 2022 (\$11.76 per unit).

(2) Other than as described below, pursuant to the grant letters for the currently outstanding phantom unit grants awarded to the NEOs, if GP LLC terminated their employment other than for cause (as defined in footnote 3 below), all of their unvested phantom units awarded under such grants and associated DERs shall be deemed nonforfeitable on the date of such termination and shall vest on the next following distribution date.

The phantom units granted to Messrs. Chandler and Goebel in November 2019, as amended, provide that if their employment is terminated other than for cause (as defined in footnote 3 below), a portion of the unvested phantom units will be deemed nonforfeitable and will vest on the next following distribution date, with the size of the portion starting at 40% for a termination prior to November 21, 2022, and increasing by 20% per year thereafter such that 100% of the unvested phantom units would be deemed nonforfeitable following a termination other than for cause on or after November 21, 2024.

The phantom units granted to Messrs. Chiang, Swanson, McGee, Chandler and Goebel in August 2020, August 2021 and August 2022 provide that if their employment is terminated other than for cause prior to the first anniversary of the applicable date of grant, all of their unvested phantom units will be forfeited as of the date of such termination. If such termination occurs after the first anniversary of the applicable date of grant, a pro rata portion of the unvested phantom units (based on the portion of the three-year vesting period that has elapsed since the grant date and assuming a payout at target for any performance-based phantom units) will be deemed nonforfeitable and will vest on the next following distribution date.

Mr. Chiang's August 2018 phantom unit grant provides that if his employment is terminated other than for cause (as defined in footnote 3 below) a portion of the unvested phantom units will be deemed nonforfeitable and will vest on the next following distribution date, with the size of the portion starting at 20% for a termination prior to October 1, 2019, and increasing to 40% for a termination other than for cause between October 1, 2019 and October 1, 2020, 60% for a termination other than for cause between October 1, 2020 and October 1, 2021 and 100% for a termination other than for cause on or after October 1, 2021.

Assuming our Named Executive Officers were terminated without cause on December 31, 2022, (i) all of the phantom units covered by the August 2019 phantom unit grants held by Messrs. Chiang, Swanson, McGee, Chandler and Goebel, approximately 79% of the phantom units covered by the August 2020 phantom unit grants held by Messrs. Chiang, Swanson, McGee, Chandler and Goebel, all of the phantom units covered by the December 2017 phantom unit grant held by Mr. Goebel, 46% of the phantom units covered by the August 2021 phantom unit grants held by Messrs. Chiang, Swanson, McGee, Chandler and Goebel, 60% of the phantom units covered by the November 2019 phantom unit grants held by Messrs. Chandler and Goebel and 100% of the phantom units covered by the August 2018 phantom unit grant held by Mr. Chiang would have vested on the February 2023 distribution date, and (ii) all remaining phantom units held by our Named Executive Officers would have become automatically forfeited as of such date of termination. The dollar value given is based on the market value of PAA's common units on December 30, 2022 (\$11.76 per unit).

(3) The letters evidencing phantom unit grants awarded to the Named Executive Officers provide that in the event of a change in status (as defined below), all of the then outstanding phantom units awarded under such grants and associated DERs will be deemed nonforfeitable, and such phantom units will vest in full (i.e., the phantom units will become payable in the form of one common unit per phantom unit) upon the next following distribution date. Assuming that a change in status occurred on December 31, 2022, all outstanding phantom units awarded under such grants and the associated DERs would have become nonforfeitable as of December 31, 2022, and such phantom units would vest on the February 2023 distribution date. The dollar value given is based on the market value of PAA's common units on December 30, 2022 (\$11.76 per unit).

The phrase "change in status" means, with respect to a Named Executive Officer, (A) during the period ("protected period") beginning two and a half months prior to and ending one year following a change of control (as defined below), the termination of employment by GP LLC other than a termination for cause (as defined below), (B) during the protected period, the termination of employment by the Named Executive Officer due to the occurrence, without the Named Executive Officer's written consent, of (i) any material diminution in the Named Executive Officer's authority, duties or responsibilities, (ii) any material reduction in the Named Executive Officer's base salary or (iii) any other action or inaction that would constitute a material breach of the applicable grant letter by GP LLC, or (C) the termination of employment as a result of retirement on terms and timing that are approved by the CEO (or the Board in the case of the CEO).

The phrase "change of control" is defined in phantom unit grants awarded in 2017 to mean, and is deemed to have occurred upon the occurrence of, one or more of the following events: (i) the Persons who owned member interests in PAGP GP immediately following the closing of PAGP's initial public offering, including PAGP, and the respective Affiliates of such Persons (such owners and Affiliates being referred to as the "Owner Affiliates"), cease to own directly or indirectly at least 50% of the membership interests of such entity; (ii) (x) a "person" or "group" other than the Owner Affiliates becomes the "beneficial owner" directly or indirectly of 25% or more of the member interest in the general partner of PAGP, and (y) the member interest beneficially owned by such "person" or "group" exceeds the aggregate member interest in the general partner of PAGP beneficially owned, directly or indirectly, by the Owner Affiliates; or (iii) a direct or indirect transfer, sale, exchange or other disposition in a single transaction or series of transaction (whether by merger or otherwise) of all or substantially all of the assets of PAGP or PAA to one or more Persons who are not Affiliates of PAGP ("third party or parties"), other than a transaction in which the Owner Affiliates continues to beneficially own, directly or indirectly, more than 50% of the issued and outstanding voting securities of such third party or parties immediately following such transaction.

The phrase "change of control" is defined in the outstanding phantom unit grants awarded in 2018, 2019, 2020, 2021, 2022 to mean, and is deemed to have occurred upon the occurrence of, one or more of the following events: (i) any Person (other than PAGP and any affiliate of PAGP that is controlled by PAGP) becomes the beneficial owner, directly or indirectly (in one transaction or a series of related transactions and whether by merger or otherwise), of 50% or more of the membership interest in PAGP GP; (ii) any Person (other than PAGP GP, PAGP or any affiliate of PAGP that is controlled by PAGP) acquires (in one transaction or a series of related transactions and whether by merger or otherwise) direct or indirect control of the general partner interest of PAGP; (iii) PAGP ceases to retain direct or indirect control (in one transaction or a series of related transactions and whether by merger or otherwise) of the general partner of PAA; or (iv) the consummation of a reorganization, merger or consolidation with, or any direct or indirect sale, lease, exchange or other transfer (in one transaction or a series of related transactions) of all or substantially all of the assets of PAA to, one or more Persons (other than PAGP or any affiliates of PAGP that are controlled by PAGP). As used in this definition, "Person" shall include any "partnership, limited partnership, syndicate or other group" constituting a "person" within the meaning of such terms pursuant to Sections 13(d) and 14(d) of the Securities Exchange Act of 1934, as amended (the "Exchange Act").

"Cause" is defined in the 2017, 2018, 2019, 2020, 2021 and 2022 phantom unit grant agreements as (i) failure to perform the duties and responsibilities of a position at an acceptable level as reasonably determined in good faith by the CEO of GP LLC (or by the Board in the case of the CEO), (ii) the conviction of or guilty plea to the committing of an act or acts constituting a felony under the laws of the United States or any state thereof (or Canada or any province thereof) or any misdemeanor involving moral turpitude, or (iii) violation of GP LLC's Code of Business Conduct

- (unless waived in accordance with the terms thereof), in the case of clauses (i) and (iii) with the specific failure or violation described in writing.
- (4) Mr. Pefanis' employment agreement provides that if (i) his employment is terminated as a result of his death, (ii) he terminates his employment (a) because of a disability (as defined in Section 409A of the Code) or (b) for good reason (as defined below), or (iii) GP LLC terminates his employment without cause (as defined below), he is entitled to a lump-sum amount equal to the product of (1) the sum of his (a) highest annual base salary paid prior to his date of termination and (b) highest annual bonus paid or payable for any of the three years prior to the date of termination, and (2) the lesser of (i) two or (ii) the number of days remaining in the term of his employment agreement divided by 360. The amount provided in the table assumes a termination date of December 31, 2022 with two years remaining on the term of his agreement, and also assumes a highest annual base salary of \$600,000 and highest annual bonus of \$2,105,000.
 - Mr. Pefanis' employment agreement defines "cause" as (i) willfully engaging in gross misconduct, or (ii) conviction of a felony involving moral turpitude. Notwithstanding, no act, or failure to act, on his part is "willful" unless done, or omitted to be done, not in good faith and without reasonable belief that such act or omission was in the best interest of GP LLC or otherwise likely to result in no material injury to GP LLC. However, Mr. Pefanis will not be deemed to have been terminated for cause unless and until there is delivered to him a copy of a resolution of the Board at a meeting held for that purpose (after reasonable notice and an opportunity to be heard), finding that Mr. Pefanis was guilty of the conduct described above, and specifying the basis for that finding. If Mr. Pefanis were terminated for cause, GP LLC would be obligated to pay base salary through the date of termination, with no other payment obligations triggered by the termination under the employment agreement or other employment arrangement.
 - Mr. Pefanis' employment agreement defines "good reason" as the occurrence of any of the following circumstances: (i) removal by GP LLC from, or failure to re-elect him to, the position to which Mr. Pefanis was appointed pursuant to his employment agreement, except in connection with his termination for cause (as defined above); (ii) (a) a reduction in his rate of base salary (other than in connection with across-the-board salary reductions for all executive officers of GP LLC) to an amount which is less than 85% of his current base salary, (b) a material reduction in his fringe benefits, or (c) any other material failure by GP LLC to comply with its obligations under the employment agreement to pay his annual salary and bonus, reimburse his business expenses, provide for his participation in certain employee benefit plans and arrangements, furnish him with suitable office space and support staff, or allow him no less than 15 business days of paid vacation annually; or (ii) the failure of GP LLC to obtain the express assumption of the employment agreement by a successor entity (whether direct or indirect, by purchase, merger, consolidation or otherwise) to all or substantially all of the business and/or assets of GP LLC.
- (5) Pursuant to his employment agreement, if Mr. Pefanis terminates his employment with GP LLC within three months of a Change in Control (as defined below), he is entitled to a lump-sum payment in an amount equal to the product of (i) three and (ii) the sum of (a) his highest annual base salary previously paid to him and (b) his highest annual bonus paid or payable for any of the three years prior to the date of such termination. The amount provided in the table assumes a Change in Control and termination date of December 31, 2022, and also assumes a highest annual base salary of \$600,000 and highest annual bonus of \$2,105,000.
 - In conjunction with events occurring in 2005, 2010 and 2013, Mr. Pefanis executed various agreements waiving his right to terminate his employment and receive separation benefits under his employment agreement. In connection with such waivers, the definition of "Change in Control" in Mr. Pefanis' employment agreement was modified to mean, and will be deemed to occur upon, one or more of the following events: (i) any person (other than PAGP or its wholly owned subsidiaries), including any partnership, limited partnership, syndicate or other group deemed a "person" for purposes of Section 13(d) or 14(d) of the Exchange Act becomes the beneficial owner, directly or indirectly, of 50% or more of the membership interest in GP LLC or 50% or more of the outstanding limited partnership interest of PAGP; (ii) any person (other than PAGP or its wholly owned subsidiaries), including any partnership, limited partnership, syndicate or other group deemed a "person" for purposes of Section 13(d) or 14(d) of the Exchange Act, becomes the beneficial owner,

directly or indirectly, of 50% or more of the membership interest in PAGP GP; (iii) PAGP ceases to beneficially own, directly or indirectly, more than 50% of the membership interest in GP LLC; (iv) the "Owner Affiliates", as defined in the 2013 waiver agreement, cease to beneficially own, directly or indirectly, more than 50% of the membership interest in PAGP GP; or (v) there has been a direct or indirect transfer, sale, exchange or other disposition in a single transaction or series of transactions (whether by merger or otherwise) of all or substantially all of the assets of PAGP or PAA to one or more persons who are not affiliates of PAGP ("third party" or "parties"), other than a transaction in which the Owner Affiliates continue to beneficially own, directly or indirectly, more than 50% of the issued and outstanding voting securities of such third party or parties immediately following such transaction.

- (6) Pursuant to his employment agreement, if Mr. Pefanis is terminated other than (i) for cause (as defined in footnote 4 above), (ii) by reason of death or (iii) by resignation (unless such resignation is due to a disability or for good reason (each as defined in footnote 4 above)), then he is entitled to continue to participate, for a period which is the lesser of two years from the date of termination or the remaining term of the employment agreement, in such health and accident plans or arrangements as are made available by GP LLC to its executive officers generally. The amounts provided in the table assume a termination date of December 31, 2022 with two years remaining on the term of his agreement.
- (7) If Messrs. Chiang, Pefanis, Swanson, McGee, Chandler or Goebel were terminated for cause, GP LLC would be obligated to pay base salary through the date of termination, with no other payment obligation triggered by the termination under any employment arrangement.

Confidentiality, Non-Compete and Non-Solicitation Arrangements

Mr. Chiang has agreed to maintain the confidentiality of certain information and not to solicit customers, assets and employees for two years following termination of his employment. Mr. Pefanis has agreed to maintain the confidentiality of PAA information for a period of one year following the termination of his employment. Messrs. McGee and Chandler have each agreed to maintain the confidentiality of certain information and not to solicit customers for a period of two years after termination of their employment.

Pay Ratio Disclosure

As required by Section 953(b) of the Dodd-Frank Wall Street Reform and Consumer Protection Act and Item 402(u) of Regulation S-K, we are providing the following information about the relationship of the annual total compensation of our employees and the annual total compensation of Willie Chiang, our CEO during 2022:

- The annual total compensation for Mr. Chiang for 2022 was approximately \$8,296,000.
- The annual total compensation for the median employee for 2022 was approximately \$126,000.
- The ratio of Mr. Chiang's pay to the pay of our median employee for 2022 was approximately 65.8 to 1.

PAA's median employee was identified as of December 31, 2022 using the following methodology:

- A list was prepared of all individuals, excluding the CEO, who were employed by PAA on December 31, 2022. We included all U.S. and Canadian employees.
- Basic wage data for each U.S. employee was extracted from Form W-2 information provided to the Internal Revenue Service for calendar year 2022. Basic wage data for each Canadian employee was extracted from Form T4 information provided to the Canada Revenue Agency for calendar year 2022 and converted to U.S. dollars. This information was then sorted and the median employee was identified.

The median employee's annual total compensation for 2022 was determined using the same methodology we used for determining the annual total compensation for the Named Executive Officers as set forth in the 2022 Summary Compensation Table.

Pay Versus Performance

As required by Item 402(v) of Regulation S-K, we are providing the following information about the relationship between executive compensation actually paid ("CAP") and PAA's financial performance for the periods presented. The CAP dollar amounts shown in the table below have been calculated in accordance with SEC rules; however, meaningful amounts included as CAP (e.g., approximately two-thirds of CAP for our PEO in 2022) do not represent compensation actually paid or earned during the applicable years. This is due to the fact that CAP includes, in addition to base salary, bonus, the value of equity awards that vested during the year and DERs ("realized value"), the value of outstanding equity awards that could potentially vest in future years ("potentially realizable future value"). With respect to our principal executive officer ("PEO") for 2022, ~34.5% of the ~\$14.5 million of CAP (or ~\$5 million) represents the "realized value" of amounts actually paid to or earned by our PEO and ~65.5% (or ~\$9.5 million) represents "future potentially realizable value" of outstanding equity awards. With respect to our other NEOs ("Non-PEO NEOs") for 2022, ~43% of the ~\$8.1 million of average CAP (or ~\$3.5 million) represents the "realized value" of amounts actually paid to or earned by our non-PEO NEOs and ~57% (or ~\$4.6 million) represents "future potentially realizable value" of outstanding equity awards

Tabular Disclosure of Compensation Actually Paid versus Performance

The following table discloses information on CAP to our PEO and, on average, to our Non-PEO NEOs during the specified years alongside TSR, net income, and the Company-selected measure of

Adjusted EBITDA Attributable to PAA. Adjusted EBITDA Attributable to PAA was identified by the Company as the most important financial performance measure used to link CAP to Company performance.

	Summary Compensation	Compensation Actually	Average Summary Compensation Table Total	Average Compensation Actually Paid to	\$100 In	/alue of Initial Fixed \$100 Investment Based On:		Adjusted EBITDA
Year	Table Total for PEO ⁽¹⁾	Paid to PEO ⁽²⁾	for Non-PEO NEOs ⁽¹⁾	Non-PEO NEOs ⁽²⁾	Company TSR ⁽³⁾	Peer Group TSR ⁽³⁾	Net Income/ (Loss)	Attributable to PAA
2022	\$ 8,296,140	\$ 14,459,710	\$ 4,387,570	\$ 8,142,198	\$ 81.51	\$ 128.92	\$1.23 billion	\$2.51 billion
2021	\$ 4,392,210	\$ 4,792,883	\$ 2,147,374	\$ 2,385,698	\$ 60.08	\$ 106.08	\$648 million	\$2.20 billion
2020	\$ 4,290,241	\$ 2,401,749	\$ 1,957,177	\$ 429,822	\$ 49.18	\$ 76.94	\$(2.58 billion)	\$2.55 billion

- (1) For each of the years presented, our PEO is Willie Chiang and our Non-PEO NEOs are Harry Pefanis, Al Swanson, Richard McGee, Chris Chandler and Jeremy Goebel.
- (2) The dollar amounts shown in these columns reflect CAP as calculated in accordance with SEC rules. As required, the dollar amounts include (among other items) values for unvested equity compensation that may or may not be realized in future periods, and as such, the dollar amounts shown do not necessarily represent the actual amount of compensation earned or paid during the applicable years.
- (3) TSR figures assume an initial investment of \$100 in PAA on December 31, 2019. The peer group referenced for purposes of the TSR comparison is the group of companies included in the Alerian Midstream Energy Index, which is the same index used for purposes of Item 201(e) of Regulation S-K.

The adjustments made to the Summary Compensation Table ("SCT") amounts to determine CAP are shown in the tables below:

PEO — Reconciliation of SCT Total to CAP Total^(a)

Year	SCT Total		Grant Date Fa Value of Awar Granted During Year	ds	Fair Value of Equity Calculated Using SE Methodology	CAP Total	
2022	\$8,296,140	_	\$ 3,927,000	+	\$ 10,090,570	=	\$14,459,710
2021	\$4,392,210	_	\$ 2,053,850	+	\$ 2,454,523	=	\$ 4,792,883
2020	\$4,290,241		\$ 2,247,181	+	\$ 358,689 :	=	\$ 2,401,749

(a) As shown in the table, the CAP totals represent the SCT totals for the applicable year, but adjusted as required by SEC rules to replace the grant date fair value of awards granted during the applicable year with the fair value of current and prior year equity awards that are outstanding, vested or forfeited during the applicable year. Our NEOs do not participate in a defined benefit plan; therefore, no adjustment for pension benefits is included.

The specific calculations for the PEO for the relevant years are shown in the table below.

PEO—CAP Fair Value of Equity Calculation(a)

Year	YEFair Value of Current Year Aw Outstanding at	ards	Change in Fa Value as of \ for Prior Yea Awards Outstanding YE	/E ar	Change in Fa Value as o Vesting Dat for Prior Ye Awards tha Vested Duri the Year	f te ar at ng	Fair Value DERs Paid During the Year	ĺ	Fair Value of Equity for CAP Purposes
2022	\$ 4,812,192	+	\$4,659,293	+	\$ 219,804	+	\$399,281	=	\$10,090,570
2021	\$ 1,579,277	+	\$ 524,435	+	\$ 94,025	+	\$256,786	=	\$ 2,454,523
2020	\$ 1,742,482	+	\$ (987,727)	+	\$(661,670)	+	\$265,604	=	\$ 358,689

(a) We did not issue equity awards during the applicable fiscal years that vested in the year of grant. Additionally, no equity awards were forfeited during any of the applicable years.

Non-PEO NEOs (Average) — Reconciliation of SCT Total to CAP Total^(a)

Year	SCT Total		Grant Date Fa Value of Awar Granted During Year	ds	Fair Value of Equit Calculated Using S Methodology	CAP Total	
2022	\$4,387,570 -	- [\$ 1,132,761	+	\$ 4,887,389	=	\$8,142,198
2021	\$2,147,374 -	-	\$ 657,014	+	\$ 895,338	=	\$2,385,698
2020	\$1,957,177 -	-1	\$ 719,117	+	\$ (808,238)	=	\$ 429,822

(a) The CAP total figures were calculated using the same methodology described in footnote (a) to the "PEO — Reconciliation of SCT Total to CAP Total" table shown above.

The specific calculations for the Non-PEO NEOs for the relevant years are shown in the table below:

Non-PEO NEOs (Average) — CAP Fair Value of Equity Calculation^(a)

Year	YEFair Value Current Yea Awards Outstanding YE	r	Value as of Y for Prior Yea Awards	Outstanding at		Change in Fair Value as of Vesting Date for Prior Year Awards that Vested During the Year		Fair Value of DERs Paid	
2022	\$1,388,099	+	\$ 3,245,179	+	\$ 78,173	+	\$175,938	=	\$ 4,887,389
2021	\$ 505,201	+	\$ 218,628	+	\$ 62,450	+	\$109,059	=	\$ 895,338
2020	\$ 557,609	+	\$(1,237,356)	+	\$(219,632)	+	\$ 91,141	=	\$ (808,238)

(a) We did not issue equity awards during the applicable fiscal years that vested in the year of grant. Additionally, no equity awards were forfeited during any of the applicable years.

Tabular Disclosure of Most Important Measures Linking Compensation Actually Paid During 2022 to Company Performance

The following were the most important financial and non-financial performance measures, as determined by the Company, that link 2022 CAP to the Company's performance for the most recently completed fiscal year (unranked):

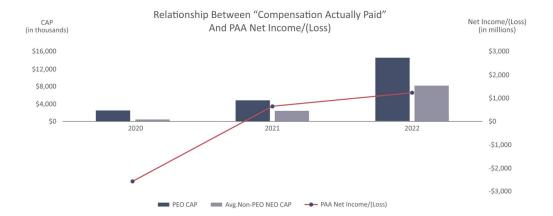
Most Important Performance Measures
Adjusted EBITDA Attributable to PAA
DCF per CUE
TSR
TRIR
FRR

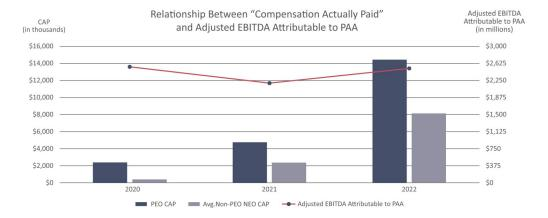
For further information regarding these performance measures and their function in our executive compensation program, please see "Compensation Discussion and Analysis" beginning on page 28.

Disclosure of the Relationship Between Compensation Actually Paid and Financial Performance Measures

The graphs below describe the relationship between CAP (as calculated above) and our financial and stock performance for the indicated years. In addition, the first table below compares our cumulative TSR to peer group TSR for the indicated years.







Compensation of Directors

The following table sets forth a summary of the compensation paid to each person who served as a director of PAGP GP in 2022 (other than Messrs. Chiang and Pefanis who were not compensated as directors and whose compensation is set forth in the Summary Compensation Table above):

Name	Fees Earned or Paid in Cash (\$)	Stock Awards (\$) ⁽¹⁾	All Other Compensation (\$)	Total (\$)
Greg L. Armstrong ⁽²⁾	250,000	_	15,840	265,840
Victor Burk	135,000	138,624	_	273,624
Ellen R. DeSanctis ⁽³⁾	49,103	138,624	_	187,727
Kevin S. McCarthy	86,250	138,624	_	224,874
Gary R. Petersen	105,000	138,624	_	243,624
Alexandra D. Pruner	120,000	138,624	_	258,624
John T. Raymond	118,750	138,624	_	257,374
Bobby S. Shackouls	153,750	138,624	_	292,374
Christopher M. Temple	105,000	138,624	_	243,624
Lawrence M. Ziemba	133,750	138,624	_	272,374

⁽¹⁾ The dollar value of long-term incentive awards granted during 2022 is based on the grant date fair value computed in accordance with FASB ASC Topic 718. See Note 18 to our Consolidated Financial Statements included in our 2022 Annual Report for additional discussion regarding the calculation of grant date fair values. In August 2022, each of Messrs. Burk, McCarthy, Petersen, Raymond, Shackouls, Temple and Ziemba, Ms. DeSanctis and Ms. Pruner received an annual long-term incentive award of 11,400 PAGP phantom Class A shares. See "— Long-Term Equity Awards" below for further information regarding long-term incentive awards granted to our non-employee directors. The aggregate number of outstanding long-term incentive awards held by our non-employee directors as of December 31, 2022 were as follows:

	Number of LTIP Awards Held as of December 31, 2022				
Post of the Name of the Control of t	PAGP Phantom Class A	Victim Peter			
Director Name:	Shares (#)	Vesting Date			
Burk	5,220	August 2023			
	15,290	August 2024			
	11,900	August 2025			
	11,400	August 2023			
Total	43,810				
DeSanctis	11,400	August 2023			
Total	11,400				
McCarthy	10,622	August 2024			
	11,900	August 2025			
	11,400	August 2023			
Total	33,922				
Petersen	5,220	August 2023			
	15,290	August 2024			
	11,900	August 2025			
	11,400	August 2023			
Total	43,810				
Pruner	5,220	August 2023			
	15,290	August 2024			
	11,900	August 2025			
	11,400	August 2023			
Total	43,810	10.3			
Raymond	4,170	August 2023			
	15,290	August 2024			
	11,900	August 2025			
	11,400	August 2023			
Total	42,760	, lagast 2020			
Shackouls	5,220	August 2023			
O I I I I I I I I I I I I I I I I I I I	15,290	August 2024			
	11,900	August 2025			
	11,400	August 2023			
Total	43,810	7 tagast 2020			
Temple	5,220	August 2023			
Tompio	15,290	August 2023 August 2024			
	11,900	August 2025			
	11,400	August 2023 August 2023			
Total	43,810	/ lugust 2020			
Ziemba	6,480	August 2023			
	15,290	August 2023 August 2024			
	11,900	August 2024 August 2025			
	11,400	August 2023 August 2023			
Total	45,070	August 2020			

⁽²⁾ Mr. Armstrong served as Senior Advisor to the CEO during 2022 and received a salary of \$250,000 and other compensation of \$15,840 (comprising 401(k) plan matching contributions and premium payments for group term life insurance) for his services as an employee. Pursuant to his employment agreement, Mr. Armstrong will serve as a director and will also serve as Senior Advisor to the CEO until the date of the 2024 annual meeting and will receive an annual salary of \$250,000 for these services. Mr. Armstrong does not hold any LTIP awards.

⁽³⁾ Ms. DeSanctis joined the Board in August 2022; amounts shown in the table above reflect compensation for a partial year of service.

Cash Retainers and Expense Reimbursement

Our non-employee directors receive an annual retainer fee of \$115,000. In addition to their annual retainer, each committee chairman (other than the Audit Committee chairman) receives an additional retainer of \$15,000, the Audit Committee chairman receives an additional retainer of \$30,000, each other member of the Audit Committee receives an additional retainer of \$15,000, and the Lead Director receives an additional retainer of \$35,000. The foregoing amounts reflect increases in annual retainer and non-audit committee chair fees that were implemented in the second quarter of 2022 to maintain competitive positioning among peers. Fee payment amounts shown in the table above reflect blended rates.

Non-employee directors are reimbursed for reasonable travel, lodging and other out-of-pocket expenses related to meeting attendance or otherwise related to service on the Board (including, without limitation, reimbursement for continuing education expenses).

Messrs. Armstrong, Chiang and Pefanis are otherwise compensated for their services as employees and therefore receive no separate compensation for their services as directors.

Long-Term Equity Awards

Our non-employee directors receive annual LTIP awards as part of their compensation. Such LTIP awards consist of PAGP phantom Class A shares having a market value on the date of grant equal to approximately \$125,000 (based on a volume weighted average price for the 10-trading day period beginning five days before and ending five days after the ex-dividend date immediately preceding the date of grant). The annual LTIP awards granted in 2022 will vest (become payable in PAGP Class A shares on a one-for-one basis) on the August 2023 distribution date, and include associated DERs. Outstanding director LTIP awards granted prior to 2022 will vest four years after the date of grant.

All director LTIP awards vest in full upon the next following distribution date after the death or disability (as determined in good faith by the Board) of the director. The awards also vest in full if a director (i) retires (no longer with full-time employment and no longer serving as an officer or director of any public company) or (ii) is removed from the Board or is not reelected to the Board, unless such removal is for "Cause," as defined in the PAGP GP LLC Agreement.

Reimbursement of Expenses of PAA's General Partner and its Affiliates

PAA does not pay its general partner a management fee, but it does reimburse its general partner for all direct and indirect costs of services provided to PAA, incurred on PAA's behalf, including the costs of employee, officer and director compensation and benefits allocable to PAA, as well as all other expenses necessary or appropriate to the conduct of PAA's business, allocable to PAA. PAA records these costs on the accrual basis in the period in which PAA's general partner incurs them. PAA's partnership agreement provides that its general partner will determine the expenses that are allocable to PAA in any reasonable manner determined by its general partner in its sole discretion.

SECURITY OWNERSHIP OF CERTAIN BENEFICIAL OWNERS AND MANAGEMENT

Plains GP Holdings, L.P.

Our Class A, Class B and Class C shares outstanding represent 100% of our voting securities. The following table sets forth certain information regarding the beneficial ownership of our Class A, Class B and Class C shares as of March 27, 2023 (unless otherwise noted) by each person who is known to us to beneficially own more than 5% of our Class A shares, each person who is known to us to beneficially own more than 5% of our Class B shares, each person who is known to us to beneficially own more than 5% of our Class C shares, the Named Executive Officers, our directors, and all directors and executive officers as a group. See pages 8-11 for additional information regarding our ownership and voting structure.

Name of Beneficial Owner and Address (in the case of Owners of more than 5%)	Class A Shares Beneficially Owned ⁽¹⁾	Percentage of Class A Shares Beneficially Owned	Class B Shares Beneficially Owned(1)	Percentage of Class B Shares Beneficially Owned	Class C Shares Beneficially Owned ⁽²⁾	Percentage of Class C Shares Beneficially Owned	Percentage of Class A, B and C Shares Combined
Massachusetts Financial Services Company ⁽³⁾	13,037,071	6.7%	_	_	_	_	1.7%
111 Huntington Avenue Boston, MA 02199							
Tortoise Capital Advisors, L.L.C.(4)	12.780.537	6.6%	_	_	_	_	1.7%
6363 College Blvd., Suite 100A Overland Park, KS 66211	,,						
Energy Income Partners, LLC et al(5)	10,874,422	5.6%	_	_	_	_	1.4%
10 Wright Street Westport, CT 06880	, ,						
KAFU Holdings (QP), L.P. et al	_	_	13,964,505	30.0%	_	_	1.8%
1800 Avenue of the Stars, 3rd Floor Los Angeles, CA 90067							
Plains All American Pipeline, L.P.(2)	_	_	_	_	528,478,046	100%	68.7%
333 Clay Street, Suite 1600 Houston, TX 77002							
Willie Chiang	241,704	*	353,489	*	331,784	*	*
Harry N. Peranis	1,108,653	*	2,268,988	4.9%	420,194	*	*
Al Swanson	1,351,839	*	_	_	288,855	*	*
Richard McGee	_	_	429,346	*	293,307	*	*
Chris Chandler	_	_	_	_	149,846	*	*
Jeremy Goebel	1,314	*	35,350	*	209,878	*	*
Greg L. Armstrong	1,865,812	*	4,492,268	9.6%	1,508,418	*	1.0%
Victor Burk	12,013(6)	*	_	_	37,043	*	*
Ellen DeSanctis	10,000(6)	*	_	_	· -	_	*
Kevin S. McCarthy	99,069(6)	*	_		200,000	*	*
Gary R. Petersen	8,634(6)	*	_	_	25,425,320	4.8%	3.3%
Alexandra D. Pruner	21,384(6)	*	_			_	*
John T. Raymond	256,934(6)	*	11,458,736 ⁽⁷⁾	24.6%	21,978,875	4.2%	4.4%
Bobby S. Shackouls	13,891(6)	*		_	35,033	*	*
Christopher M Temple	23,629(6)	*	_	_		_	*
Lawrence M Ziemba	27,010 ⁽⁶⁾	*	_	_	2,346	*	*
All directors and executive officers as a group (17 persons)	5,041,886	2.6%	19,184,581 ⁽⁸⁾	41.2%	50,964,383	9.6%	9.8%

^{*} Less than 1%.

- (1) Class A shares beneficially owned do not include any Class A shares issuable in connection with the exchange of any Class B shares. Although holders of our Class B shares have the right, at any time and from time to time, to immediately exchange (the "Exchange Right") their Class B shares, together with a like number of AAP units and general partner units, for our Class A shares on a onefor-one basis, the fact that such Exchange Right may be settled in cash at AAP's option results in such Class A shares not being deemed to be beneficially owned by the holders of our Class B shares
- (2) Each Class C share represents a non-economic limited partner interest in PAGP. The Class C shares function as a "pass-through" voting mechanism through which PAA votes at the direction of and as proxy for holders of PAA common units (other than Plains AAP) and holders of PAA Series A preferred units on the election of directors. The number of Class C shares owned by PAA is equal to the number of outstanding PAA common units and PAA Series A preferred units that are entitled to wote, pro rata with the holders of PAGP Class A and Class B shares, for the election of PAGP GP directors. Holders of our Class A shares and Class B shares who also directly or indirectly beneficially own PAA common units and/or Series A preferred units will, in addition to voting their Class A and Class B shares, be able to direct PAA how to vote their pro rata share of the Class C shares owned by PAA. Numbers in the column for holders other than PAA represent PAA common units and/or PAA Series A preferred units directly or indirectly beneficially owned by such holders.
- (3) Reflects beneficial ownership as of December 31, 2022 as reported in a Schedule 13G filed with the SEC on February 8, 2023.
- (4) Reflects beneficial ownership as of December 31, 2022 as reported in a Schedule 13G filed with the SEC on February 14, 2023.
- (5) Reflects beneficial ownership as of December 31, 2022 as reported in a Schedule 13G filed with the SEC on February 14, 2023.
- (6) Does not include unvested phantom Class A shares granted under our Long-Term Incentive Plan. See "Director Compensation."
- (7) Mr. Raymond is the sole member of Lynx Holdings I, LLC, which entity owns 3,183,216 Class B shares. As such, Mr. Raymond has sole voting and dispositive power over the Class B shares owned by Lynx Holdings I, LLC.
- (8) Consistent with our policies that prohibit pledging of company securities, to our knowledge, no Class A shares or Class B shares were pledged by directors or Named Executive Officers as of March 27, 2023.

Beneficial Ownership of Plains AAP, L.P.

The following table sets forth the percentage ownership of the Class A limited partners of Plains AAP, including certain of our directors and Named Executive Officers, as of March 27, 2023:

Name of Owner and Address (in the case of Owners of more than 5%)	Percentage Ownership of Plains AAP, L.P. Class A LP Interest ⁽¹⁾
Plains GP Holdings, L.P.	80.67%
333 Clay Street, Suite 1600	
Houston, TX77002	
KAFU Holdings (QP), L.P. and Affiliates	5.79%
1800 Avenue of the Stars, 3rd Floor	
Los Angeles, CA 90067	
Lynx Holdings I, LLC	1.32%
John T. Raymond	3.43%
Greg L. Armstrong	1.86%
Willie Chiang	*
Harry N. Pefanis	*
Richard McGee	*
Jeremy Goebel	*
Various Individual and Other Investors	5.64%

^{*} Less than 1%.

Plains AAP owns approximately 241.0 million PAA common units and a 100% member interest in PAA GP LLC, which owns PAA's non-economic general partner interest.

EQUITY COMPENSATION PLAN INFORMATION TABLE

The following table sets forth certain information with respect to our equity compensation plan as of December 31, 2022. For a description of this plan, see "Certain Relationships and Related Transactions—Plains GP Holdings, L.P. Long Term Incentive Plan."

Plan Category	Number of Shares to be Issued upon Exercise/Vesting of Outstanding Options, Warrants and Rights (a)	Weighted Average Exercise Price of Outstanding Options, Warrants and Rights (b)	Number of Shares Remaining Available for Future Issuance under Equity Compensation Plans (c)
Equity compensation plans approved by shareholders:			
Long Term Incentive Plan	352,202 ⁽¹⁾	N/A	3,233,241 ⁽¹⁾
Equity compensation plans not approved by shareholders:	N/A	N/A	N/A

⁽¹⁾ The Plains GP Holdings, L.P. Long Term Incentive Plan (the "PAGP Plan") was adopted by our general partner in connection with our initial public offering in October 2013. The PAGP Plan contemplates the issuance or delivery of up to 3,755,208 Class A shares to satisfy awards under the PAGP Plan. In accordance with Item 201(d) of Regulation S-K, column (c) excludes the securities disclosed in column (a). However, any phantom Class A shares represented in column (a) that are not satisfied by the issuance of Class A shares become "available for future issuance."

CERTAIN RELATIONSHIPS AND RELATED TRANSACTIONS

Our General Partner

Our general partner manages our operations and activities. We and our general partner have no employees. All of our officers and other personnel necessary for our business to function (to the extent not outsourced) are employed by GP LLC. Pursuant to the Omnibus Agreement described below under "— Omnibus Agreement," all of our direct or indirect expenses, other than income taxes, if any, will be paid by PAA. These direct or indirect expenses include, but are not limited to (i) compensation and expense reimbursements for the non-employee directors of PAGP GP, (ii) director and officer liability insurance, (iii) listing exchange fees, (iv) investor relations expenses, and (v) fees related to legal, tax, financial advisory and accounting services.

Our general partner owns a non-economic general partner interest in us, which does not entitle it to receive cash distributions. We own a portion of the membership interest in our general partner.

Plains GP Holdings, L.P. Long Term Incentive Plan

In connection with our initial public offering, our general partner adopted the PAGP Plan on our behalf for (i) the employees of our general partner and its affiliates who perform services for us and (ii) the non-employee directors of our general partner. Awards that may be granted under the PAGP Plan include restricted shares, phantom shares, options and share appreciation rights. The PAGP Plan limits the number of shares that may be delivered pursuant to awards to 3,755,208 Class A shares (subject to any adjustment due to recapitalization, reorganization or a similar event permitted under the PAGP Plan). Shares (other than restricted shares) that are forfeited or withheld to satisfy exercise price or tax withholding obligations are available for delivery pursuant to other awards. As of December 31, 2022, grants of 352,202 unvested phantom Class A shares were outstanding under the PAGP Plan.

The PAGP Plan is administered by the Compensation Committee or other Board committee appointed to administer the Plan, or by the Board. The Board and the Compensation Committee have the right to terminate or amend the PAGP Plan or any part of the PAGP Plan from time to time, including increasing the number of shares that may be granted, subject to shareholder approval as may be required by the exchange upon which the Class A shares are listed at that time, if any. No change may be made in any outstanding grant that would materially reduce the benefits of the participant without the consent of the participant. The PAGP Plan will expire upon the earlier of the termination of the PAGP Plan by the Board or the Compensation Committee or on the date that no shares remain available under the PAGP Plan for awards. Upon termination of the PAGP Plan, awards then outstanding will continue pursuant to the terms of their grants.

Class A shares to be delivered in settlement of awards under the PAGP Plan may be newly issued Class A shares, Class A shares acquired in the open market, Class A shares acquired from any other person, or any combination of the foregoing.

Awards

Restricted Shares. A restricted share is a Class A share that vests over a period of time and that during such time is subject to forfeiture. The Board or the Compensation Committee will determine the period over which restricted shares granted to participants will vest. The Board or the Compensation Committee, in its discretion, may base its determination upon the achievement of performance metrics. Distributions made on restricted shares may be subjected to the same vesting provisions as the restricted share. If a grantee's employment or membership on the Board terminates for any reason, the grantee's restricted shares will be automatically forfeited unless, and to the extent, the Board or the Compensation Committee or the terms of the award agreement provide otherwise.

We intend the restricted shares under the PAGP Plan to serve as a means of incentive compensation for performance and not primarily as an opportunity to participate in the equity appreciation of our Class A shares. Therefore, participants will not pay any consideration for the Class A shares they receive, and we will receive no remuneration for the shares.

Phantom Shares. A phantom share entitles the grantee to receive a Class A share upon the vesting of the phantom share or, in the discretion of the Board or the Compensation Committee, cash equivalent to the value of a Class A share. The Board or the Compensation Committee will determine the period over which phantom shares granted to participants will vest. The Board or the Compensation Committee, in its discretion, may base its determination upon the achievement of performance metrics. If a grantee's employment or membership on the Board terminates for any reason, the grantee's phantom shares will be automatically forfeited unless, and to the extent, the Board or the Compensation Committee or the terms of the award agreement provide otherwise.

The Board or the Compensation Committee, in its discretion, may grant DERs with respect to a phantom share. DERs entitle the grantee to receive an amount in cash equal to the cash distributions paid on a Class A share during the period the related award is outstanding. The Board or the Compensation Committee will establish whether the DERs are paid currently, when the tandem phantom share vests or on some other basis.

We intend the issuance of any Class A shares upon vesting of the phantom shares under the PAGP Plan to serve as a means of incentive compensation for performance and not primarily as an opportunity to participate in the equity appreciation of our Class A shares. Therefore, plan participants will not pay any consideration for the Class A shares they receive, and we will receive no remuneration for the shares.

Options. An option provides a participant with the option to acquire Class A shares at a specified price. The exercise price of each option granted under the PAGP Plan will be stated in the option agreement and may vary between participants; provided, however, that the exercise price for an option must not be less than 100% of the fair market value per Class A share as of the date of grant of the option. Options may be exercised in the manner and at such times as the Board or the Compensation Committee determines for each option. The Board or the Compensation Committee will determine the methods and form of payment for the exercise price of an option and the methods and forms in which Class A shares will be delivered to a participant. The Board or the Compensation Committee, in its discretion, may grant DERs with respect to an option.

Share Appreciation Rights. A share appreciation right is an award that, upon exercise, entitles the holder to receive the excess, if any, of the fair market value of a Class A share on the exercise date over the grant price of the share appreciation right. The excess may be paid in cash and/or in Class A shares, as determined by the Board or the Compensation Committee in its discretion. The Board or the Compensation Committee will have the authority to determine to whom share appreciation rights will be granted, the number of Class A shares to be covered by each grant, and the conditions and limitations applicable to the exercise of the share appreciation right. The grant price per share appreciation right will be determined by the Board or the Compensation Committee at the time the share appreciation right is granted, but each share appreciation right must have an exercise price that is not less than the fair market value of the Class A shares on the date of grant. The Board or the Compensation Committee will determine the time or times at which a share appreciation right may be exercised in whole or in part. Unless otherwise waived by the Board or the Compensation Committee, or set forth in an award agreement, outstanding share appreciation rights awarded to a participant will be automatically forfeited upon a termination of the individual's employment or membership on the Board terminates for any reason. The Board or the Compensation Committee, in its discretion, may grant DERs with respect to a share appreciation right.

Other PAGP Plan Provisions

Tax Withholding. Unless other arrangements are made, our general partner and its affiliates will be authorized to withhold from any award, from any payment due under any award, or from any compensation or other amount owing to a participant the amount (in cash, shares, shares that would otherwise be issued pursuant to such award, or other property) of any applicable taxes payable with respect to the grant of an award, its settlement, its exercise, the lapse of restrictions applicable to an award or in connection with any payment relating to an award or the transfer of an award and to take such other actions as may be necessary to satisfy the withholding obligations with respect to an award.

Anti-Dilution Adjustments. Upon the occurrence of any "equity restructuring" event that could result in an additional compensation expense under FASB ASC Topic 718 if adjustments to awards with respect to such event were discretionary, the Board or the Compensation Committee will equitably adjust the number and type of shares covered by each outstanding award and the terms and conditions of such award to equitably reflect the restructuring event, and the Board or the Compensation Committee will adjust the number and type of shares with respect to which future awards may be granted. With respect to a similar event that would not result in a FASB ASC Topic 718 accounting charge if adjustment to awards were discretionary, the Board or the Compensation Committee shall have complete discretion to adjust awards in the manner it deems appropriate.

Change of Control. If specifically provided in an award agreement, upon a change of control (as defined in the award agreement), the award may automatically vest and be payable or become exercisable in full, as the case may be.

Transferability of Awards. Options and share appreciation rights are only exercisable by the participant during the participant's lifetime, or by the person to whom the participant's rights pass by will or the laws of descent and distribution. No award or right granted under the PAGP Plan may be assigned, alienated, pledged, attached, sold or otherwise transferred or encumbered and any such purported transfer shall be void and unenforceable. Notwithstanding the foregoing, the Board or the Compensation Committee may, in its discretion, allow a participant to transfer an option or a share appreciation right without consideration to an immediate family member or a related family trust, limited partnership, or similar entity on the terms and conditions established by the Board or the Compensation Committee from time to time.

Omnibus Agreement

In connection with the Simplification Transactions completed in November 2016, we entered into an omnibus agreement (the "Omnibus Agreement") with PAA, PAGP GP, Plains AAP, PAA GP LLC and GP LLC (collectively with us, the "Plains Entities"), which provides, among other things, that all direct or indirect expenses of any of the Plains Entities will be paid by PAA, other than income taxes, if any, of PAGP GP, PAGP, GP LLC, Plains AAP and PAA GP LLC. Such direct or indirect expenses include, but are not limited to (i) compensation and expense reimbursements for the directors of PAGP GP, (ii) director and officer liability insurance, (iii) listing exchange fees, (iv) investor relations expenses, and (v) fees related to legal, tax, financial advisory and accounting services. PAA paid \$4.4 million of such expenses in 2022.

Other

During 2022, we purchased approximately \$8.2 million of petroleum products from companies affiliated with EMG. These ordinary course transactions were conducted at prices that we believe approximate market. Based on our knowledge, the amounts received during 2022 from PAA by companies affiliated with EMG (\$8.2 million) did not exceed 5% of EMG's consolidated gross revenues.

During 2022, we purchased approximately \$65 million of petroleum products from companies affiliated with EnCap. These ordinary course transactions were conducted at prices that we believe approximate market. Based on our knowledge, the amounts received during 2022 from PAA by companies affiliated with EnCap (\$65 million) did not exceed 5% of EnCap's consolidated gross revenues.

An employee in PAA's marketing department, who has been with PAA for approximately 15 years, is the daughter of Willie Chiang, our Chief Executive Officer. Mr. Chiang's daughter's total compensation for 2022 was approximately \$200,000.

Review, Approval or Ratification of Transactions with Related Persons

Pursuant to our Governance Guidelines, a director is expected to bring to the attention of the CEO or the Board any conflict or potential conflict of interest that may arise between the director or any affiliate of the director, on the one hand, and PAGP GP, PAA, PAGP or their respective affiliates, on the other.

The resolution of any such conflict or potential conflict should, at the discretion of the Board in light of the circumstances, be determined by a majority of the disinterested directors.

If a conflict or potential conflict of interest arises between PAGP and its limited partners, on the one hand, and PAGP GP and its owners and affiliates, on the other, the resolution of any such conflict or potential conflict should be addressed by the Board in accordance with the applicable provisions of the PAGP Partnership Agreement. If a conflict or potential conflict of interest arises between PAA and its limited partners, on the one hand, and the general partner of PAA and its owners and affiliates, on the other, the resolution of any such conflict or potential conflict should be addressed by the Board in accordance with the applicable provisions of the PAA Partnership Agreement. At the discretion of the Board in light of the circumstances, the resolution may be determined by the Board or by a "conflicts committee" meeting the definitional requirements for such a committee under the applicable partnership agreement.

Pursuant to our Code of Business Conduct, any executive officer must avoid conflicts of interest unless approved by the Board.

In the case of any sale of equity by the Partnership in which an owner or affiliate of an owner of our general partner participates, our practice would be to obtain Board approval for the transaction. The Board typically delegates authority to set the specific terms to a pricing committee, consisting of the CEO and one independent director. Actions by the pricing committee require unanimous approval of such committee.

REPORT OF THE AUDIT COMMITTEE

The Audit Committee of our Board oversees the Partnership's financial reporting process on behalf of the Board. Management has the primary responsibility for the financial statements and the reporting process, including the systems of internal controls.

In fulfilling its oversight responsibilities, the Audit Committee reviewed and discussed with management the audited financial statements contained in our Annual Report on Form 10-K for the year ended December 31, 2022.

The Partnership's independent registered public accounting firm, PricewaterhouseCoopers LLP, is responsible for expressing an opinion on the conformity of the audited financial statements with accounting principles generally accepted in the United States of America. The Audit Committee reviewed with PricewaterhouseCoopers LLP the firm's judgment as to the quality, not just the acceptability, of the Partnership's accounting principles and such other matters as are required to be discussed with the Audit Committee under generally accepted auditing standards.

The Audit Committee discussed with PricewaterhouseCoopers LLP the matters required to be discussed under applicable requirements of the Public Company Accounting Oversight Board ("PCAOB"). The Audit Committee received written disclosures and the letter from PricewaterhouseCoopers LLP required by applicable requirements of the PCAOB regarding PricewaterhouseCoopers LLP's communications with the Audit Committee concerning independence, and has discussed with PricewaterhouseCoopers LLP its independence from management and the Partnership.

Based on the reviews and discussions referred to above, the Audit Committee recommended to the Board that the audited financial statements be included in the Annual Report on Form 10-K for the year ended December 31, 2022 for filing with the SEC.

Victor Burk, Chair Ellen R. DeSanctis Alexandra D. Pruner Lawrence M. Ziemba

PRINCIPAL ACCOUNTANT FEES AND SERVICES

Audit and Non-Audit Fees

The following table details the aggregate fees billed for professional services rendered by our independent auditor for services provided to us and to our subsidiaries (in millions):

	Year Ende	Year Ended December 31,	
	2022	2021	
Audit fees ⁽¹⁾	\$6.4	\$4.7	
Audit-related fees ⁽²⁾	_	0.9	
Tax fees ⁽³⁾	1.9	2.0	
Total	<u>\$8.3</u>	\$7.6	

⁽¹⁾ Audit fees include those related to (a) our annual audit (including internal control evaluation and reporting), (b) the audit of certain joint ventures of which PAA is the operator, and (c) work performed in connection with the registration of publicly held debt and equity.

Pre-Approval Policy

Our Audit Committee reviews our external financial reporting, engages our independent auditors and reviews the adequacy of our internal accounting controls. Our Audit Committee performs similar functions on PAA's behalf. All services provided by our independent auditor to us or to PAA are subject to pre-approval by our Audit Committee. The Audit Committee has instituted policies that describe certain pre-approved non-audit services. We believe that the descriptions of services are designed to be sufficiently detailed as to particular services provided, such that (i) management is not required to exercise judgment as to whether a proposed service fits within the description and (ii) the Audit Committee knows what services it is being asked to pre-approve. The Audit Committee is informed of each engagement of the independent auditor to provide services under the respective policy. All services provided by our independent auditor during the years ended December 31, 2022 and 2021 were approved in advance by our Audit Committee.

⁽²⁾ Audit-related fees primarily related to an audit of financial statements prepared on a "carve-out" basis in connection with a business combination.

⁽³⁾ Tax fees are primarily related to tax processing as well as the preparation of Forms K-1 for PAA unitholders and international tax planning work associated with the structure of our Canadian investment.

PROPOSAL 2 — RATIFICATION OF APPOINTMENT OF INDEPENDENT REGISTERED PUBLIC ACCOUNTING FIRM

THE BOARD OF DIRECTORS UNANIMOUSLY RECOMMENDS THAT YOU VOTE "FOR" THE RATIFICATION OF THE APPOINTMENT OF PRICEWATERHOUSECOOPERS LLP AS OUR AND PAA'S INDEPENDENT REGISTERED PUBLIC ACCOUNTING FIRM FOR THE FISCAL YEAR ENDING DECEMBER 31, 2023.

The second proposal item to be voted on at the PAGP Annual Meeting is ratification of the appointment of PricewaterhouseCoopers LLP as our and PAA's independent registered public accounting firm for the fiscal year ending December 31, 2023.

The Audit Committee of the Board has appointed PricewaterhouseCoopers LLP to continue to act as our and PAA's independent registered public accounting firm for the fiscal year ending December 31, 2023. The Board has directed that such appointment be submitted to our Shareholders for ratification at the PAGP Annual Meeting.

Ratification of the appointment of PricewaterhouseCoopers LLP as our and PAA's independent registered public accounting firm is not required. The Board, however, is submitting the appointment to our Shareholders for ratification as a good corporate governance practice. Representatives of PricewaterhouseCoopers LLP are expected to be present at the PAGP Annual Meeting and will have an opportunity to make a statement if they so desire. They will also be available to respond to appropriate questions.

PROPOSAL 3- ADVISORY VOTE TO APPROVE OUR 2022 NAMED EXECUTIVE OFFICER COMPENSATION

THE BOARD UNANIMOUSLY RECOMMENDS THAT YOU VOTE, ON A NON-BINDING ADVISORY BASIS, "FOR" THE RESOLUTION APPROVING THE 2022 COMPENSATION OF THE NAMED EXECUTIVE OFFICERS AS DESCRIBED IN THIS PROXY STATEMENT.

This proposal, commonly known as a "say-on-pay" proposal, provides our Shareholders with the opportunity to cast an advisory vote on the approval of the compensation of our Named Executive Officers

The Board recognizes that executive compensation is an important matter for our Shareholders. As described in detail in the "Executive Compensation" section and elsewhere in this proxy statement, the Compensation Committee is tasked with the implementation of our executive compensation philosophy, and the core of that philosophy has been, and continues to be, to pay our executive officers based on performance. In particular, the Compensation Committee strives to attract, retain and motivate exceptional executives, to reward past performance measured against established goals and provide incentives for future performance, and to align executives' long-term interests with the interests of our Shareholders. To do so, the Compensation Committee uses a combination of short- and long-term incentive compensation to reward near-term performance and to encourage executives' commitment to our long-range, strategic business goals. It is the intention of the Compensation Committee that our executive officers be compensated competitively and consistently with our strategy, sound corporate governance principles and Shareholder interests and concerns.

As described in the Compensation Discussion and Analysis section of this proxy statement, we believe our compensation program is effective, appropriate and strongly aligned with the long-term interests of our Shareholders and that the total compensation provided to the Named Executive Officers (including potential payouts upon a termination or change of control) is reasonable and not excessive. As you consider this Proposal 3, we urge you to read the Compensation Discussion and Analysis section of this proxy statement for additional details on executive compensation, including the more detailed information about our compensation philosophy and objectives, and to review the tabular disclosures regarding Named Executive Officer compensation together with the accompanying narrative disclosures in the Executive Compensation section of this proxy statement.

The Dodd-Frank Wall Street Reform and Consumer Protection Act of 2012, as well as Section 14A of the Exchange Act, and the rules promulgated thereunder, enables our Shareholders the opportunity to express their views, on an advisory basis, on the compensation of the Named Executive Officers. This wote is not intended to address any specific item of compensation, but rather the overall compensation of the Named Executive Officers and the philosophy, policies and practices described in this proxy statement.

As an advisory vote, this Proposal 3 is not binding on the Board or the Compensation Committee, will not overrule any decisions made by the Board or the Compensation Committee or require the Board or the Compensation Committee to take any action. Although the vote is non-binding, the Board and the Compensation Committee value the opinions of our Shareholders and will carefully consider the outcome of the vote when making future compensation decisions for executive officers. In particular, to the extent there is any significant vote against the Named Executive Officers' compensation as disclosed in this proxy statement, we will consider our Shareholders' concerns, and the Compensation Committee will evaluate whether any actions are necessary to address those concerns.

For the reasons set forth above, the following resolution will be submitted for approval at the PAGP Annual Meeting:

"RESOLVED, that the compensation paid to the Named Executive Officers during and with respect to the calendar year ended December 31, 2022, as disclosed pursuant to Item 402 of Regulation S-K in PAGP's proxy statement for its 2023 Annual Meeting of Shareholders, including the Compensation Discussion and Analysis, compensation tables and accompanying narrative discussion, is hereby approved."

OTHER MATTERS FOR THE PAGP ANNUAL MEETING

We know of no matters to be acted upon at the PAGP Annual Meeting other than the proposals included in the accompanying notice and described in this proxy statement. If any other matter requiring a vote of Shareholders arises, including a question of adjourning the PAGP Annual Meeting, the persons named as proxies in the proxy card will have the discretion to vote thereon according to their best judgment of what they consider to be in the best interests of PAGP. The proxy card confers discretionary authority to take action with respect to any additional matters that may come before the meeting or any adjournment thereof.

DIRECTOR NOMINATIONS AND SHAREHOLDER PROPOSALS FOR THE 2024 ANNUAL MEETING

PAGP GP Director Nominations

Pursuant to Section 13.4(c)(ii) of our partnership agreement, any eligible Shareholder who owns 10% or more of our outstanding Class A, Class B and Class C shares, taken together as a single class, is entitled to nominate one person for election as an Eligible Director. Eligible Shareholders who wish to submit a director nomination for our 2024 annual meeting must deliver written notice thereof to our principal executive offices in care of the Corporate Secretary by mail to 333 Clay Street, Suite 1600, Houston, Texas 77002 no later than the close of business on February 24, 2024, nor earlier than the close of business on January 25, 2024. In the event that the date of the 2024 annual meeting is changed by more than 30 days before or more than 60 days after the one-year anniversary of the 2023 annual meeting, Shareholder notice of a director nomination must be received no earlier than the close of business on the 120th day prior to the 2024 annual meeting and not later than the close of business on the date that is the later of the (i) 90th day prior to the 2024 annual meeting or (ii) if the first public announcement of the 2024 annual meeting is less than 100 days prior to such meeting, the 10th day following the day on which public announcement of the 2024 annual meeting is first made.

The written notice must comply with the procedures set forth in Section 13.4(c)(ii) of our partnership agreement, including the informational requirements included in Section 13.4(c)(ii)(A)(3). We will not entertain any nomination at the PAGP Annual Meeting that does not meet the requirements set forth in our partnership agreement. Our partnership agreement is filed as Exhibit 3.2 to our Current Report on Form 8-K filed on November 21, 2016.

In addition to satisfying the requirements under our partnership agreement as described in the immediately preceding paragraph, to comply with the universal proxy rules under the Exchange Act, any eligible Shareholder who intends to solicit proxies in support of director nominees other than our nominees must provide written notice that sets forth the information required by Rule 14a-19 under the Exchange Act no later than March 25, 2024. However, if the date of the 2024 annual meeting is more than 30 days before or after the anniversary of the date of the 2023 annual meeting, then such written notice must be delivered by the later of (i) the tenth day following the public announcement of the date of the 2024 annual meeting is first made and (ii) the date that is 60 days prior to the date of the 2024 annual meeting.

Shareholder Proposals

Any Shareholder who, in accordance with Rule 14a-8 under the Exchange Act, wishes to submit a proposal for inclusion in our proxy statement for the 2024 annual meeting must submit their proposal in writing, along with proof of eligibility, to our principal executive offices in care of the Corporate Secretary by mail to 333 Clay Street, Suite 1600, Houston, Texas 77002. Proposal submissions must be received no later than the close of business (5:00 p.m. Central Time) on December 16, 2023, to be considered timely. SEC rules set forth standards as to what proposals are required to be included in a proxy statement for a meeting. In no event are Shareholders allowed to vote on matters that would cause the Shareholders to be deemed to take part in the management and control of our business and affairs so as to jeopardize such Shareholder's limited liability under the Delaware limited partnership act or the law of any other state in which we are qualified to do business.

HOUSEHOLDING MATTERS

In some cases, Shareholders who share a single address will receive only one annual report and one proxy statement at that address unless we have received instructions to the contrary from any Shareholder at that address. This practice, known as "householding," is designed to reduce our printing and postage costs. However, if a Shareholder of record residing at such an address wishes to receive a separate copy of our annual report or proxy statement or future annual reports or proxy statements (as applicable), he or she may contact our Corporate Secretary at (713) 646-4100, or write to Plains GP Holdings, L.P., 333 Clay Street, Suite 1600, Houston, Texas 77002, attention: Corporate Secretary. We will deliver separate copies of our annual report or proxy statement promptly upon written or oral request. If you are a Shareholder of record receiving multiple copies of our annual report or proxy statement, you can request householding by contacting us in the same manner. If you own your Shares through a bank, broker or other Shareholder of record, you can request additional copies of the annual report or proxy statement or request householding by contacting the Shareholder of record (i.e., your bank or broker).

ANNUAL MEETING OF SHAREHOLDERS OF

PLAINS GP HOLDINGS, L.P.

May 24, 2023

GO GREEN
e-Consent makes it easy to go paperless. With e-Consent, you can quickly access your proxy material, statements and other eligible documents online, while reducing costs, clutter and paper waste. Enroll today via www.astfinancial.com to enjoy online access.

NOTICE OF INTERNET AVAILABILITY OF PROXY MATERIAL:

The Notice of Annual Meeting, proxy statement and proxy card are available at http://www.astproxyportal.com/ast/21140/

> Please sign, date and mail your proxy card in the envelope provided as soon as possible.

f Please detach along perforated line and mail in the envelope provided. f

204303000000000000000002

052423

	
AND "FOR	S A VOTE "FOR" ALL NOMINEES LISTED IN PROPOSAL 1, "PROPOSALS 2 AND 3. NVELOPE. PLEASE MARK YOUR VOTE IN BLUE OR BLACK INK AS SHOWN HERE 🗵
The election of four Class I directors to serve on the Board until the 2026 annual meeting. NOMINEES: FOR ALL NOMINEES Willie Chiang	Ratification of the appointment of PricewaterhouseCoopers LLP as our independent registered public accounting firm for 2023.
WITHHOLD AUTHORITY COMMITTEE COMMITT	3. The approval, on a non-binding advisory basis, of our 2022 anamed executive officer compensation.
FOR ALL EXCEPT (See instructions below)	
	In their discretion, the proxies are authorized to vote upon such other business as may properly come before the Annual Meeting. This proxy when properly executed will be voted as directed herein by the undersigned shareholder. If no direction is given, this proxy will be voted FOR ALL NOMINEES in Proposal 1, and FOR
	Proposals 2 and 3.
INSTRUCTIONS: To withhold authority to vote for any individual nominee(s), mark "FOR ALL EXCEPT" and fill in the circle next to each nominee you wish to withhold, as shown here:	
and fill in the circle next to each nominee you wish to withhold, as shown here: To change the address on your account, please check the box at right and	
and fill in the circle next to each nominee you wish to withhold, as shown here:	

PLAINS GP HOLDINGS, L.P.

Annual Meeting of Shareholders

To be Held on May 24, 2023

This Proxy is Solicited on Behalf of the Board of Directors

The undersigned hereby appoints Al Swanson, Richard McGee and Ann Gullion, and each of them, with full power of substitution and power to act alone, as proxies to vote all of the Class A, Class B or Class C shares which the undersigned would be entitled to vote if personally present and acting at the Annual Meeting of Shareholders of Plains GP Holdings, L.P., to be held on May 24, 2023 at 10:30 a.m., Central Time, and at any adjournments or postponements thereof, as follows:

(Continued and to be signed on the reverse side)

■ 1-1

ANNUAL MEETING OF SHAREHOLDERS OF

PLAINS GP HOLDINGS, L.P.

May 24, 2023

PROXY VOTING INSTRUCTIONS

<u>INTERNET</u> - Access "www.voteproxy.com" and follow the on-screen instructions or scan the QR code with your smartphone. Have your proxy card available when you access the web page.

<u>TELEPHONE</u> - Call toll-free 1-800-PROXIES (1-800-776-9437) in the United States or 1-718-921-8500 from foreign countries from any touch-tone telephone and follow the instructions. Have your proxy card available when you call.

Vote online/phone until 11:59 PM EDT the day before the meeting.

 $\underline{\textbf{MAIL}}$ - Sign, date and mail your proxy card in the envelope provided as soon as possible.

GO GREEN - e-Consent makes it easy to go paperless. With e-Consent, you can quickly access your proxy material, statements and other eligible documents online, while reducing costs, clutter and paper waste. Enroll today via www.astfinancial.com to enjoy online access.



COMPANY NUMBER	
ACCOUNT NUMBER	

NOTICE OF INTERNET AVAILABILITY OF PROXY MATERIAL: The Notice of Meeting, proxy statement and proxy card are available at http://www.astproxyportal.com/ast/21140/ Please detach along perforated line and mail in the envelope provided IF you are not voting via telephone or the Internet. 2043030000000000000000 2 052423 THE BOARD OF DIRECTORS RECOMMENDS A VOTE "FOR" ALL NOMINEES LISTED IN PROPOSAL 1, AND "FOR" PROPOSALS 2 AND 3. PLEASE SIGN, DATE AND RETURN PROMPTLY IN THE ENCLOSED ENVELOPE. PLEASE MARK YOUR VOTE IN BLUE OR BLACK INK AS SHOWN HERE X 1. The election of four Class I directors to serve on the Board until the 2026 2. Ratification of the appointment of PricewaterhouseCoopers LLP as our independent registered public accounting firm for 2023. NOMINEES: Willie Chiang Ellen DeSanctis FOR ALL NOMINEES 3. The approval, on a non-binding advisory basis, of our 2022 O Alexandra Pruner WITHHOLD AUTHORITY FOR ALL NOMINEES O Lawrence Ziemba named executive officer compensation. In their discretion, the proxies are authorized to vote upon such other business as may properly come before the Annual Meeting. This proxy when properly executed will be voted as directed herein by the undersigned shareholder. If no direction is given, this proxy will be voted FOR ALL NOMINEES in Proposal 1, and FOR Proposals 2 and 3. INSTRUCTIONS: To withhold authority to vote for any individual nominee(s), mark "FOR ALL EXCEPT" and fill in the circle next to each nominee you wish to withhold, as shown he To change the address on your account, please check the box at right and indicate your new address in the address space above. Please note that changes to the registered name(s) on the account may not be submitted via this method. Signature of Shareholder Signature of Shareholder Note: Please sign exactly as your name or names appear on this Proxy. When shares are held jointly, each holder should sign. When signing as executor, administrator, attorney, trustee or guardian, please give full title as such. If the signer is a corporation, please sign full corporate name by duly authorized officer, giving full title as such. If signer is a partnership, please sign in partnership name by authorized person.